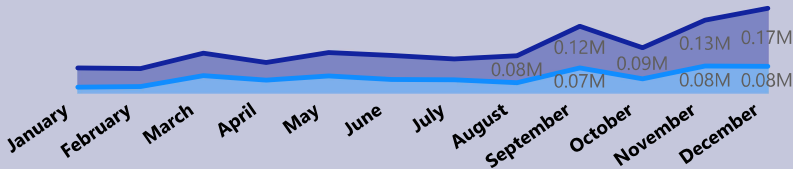


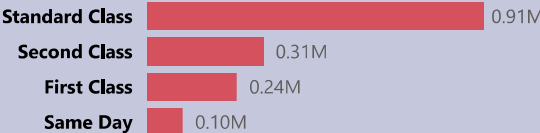
# SUPER SALES DASHBOARD

### Sum of Sales by Month and Year

Year ● 2019 ● 2020



### Sales by Ship Mode



### Region

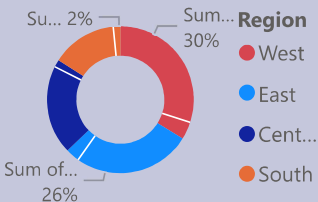
Central

East

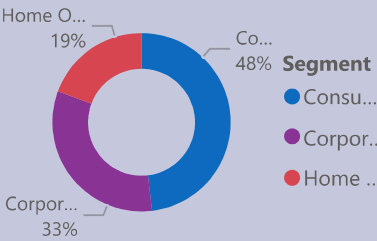
South

West

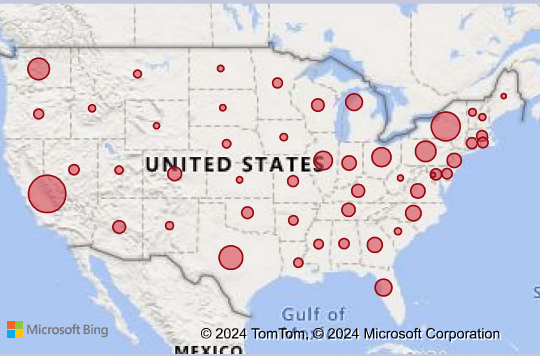
### Sum of Sales and Sum of Profit by Region



### Sum of Sales by Segment



### Sum of Sales and Sum of Profit by State



3.93

Average Delivery

1.57M

Sum of Sales


29.70

Average of Profit

3.78

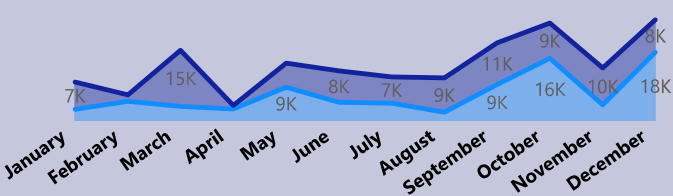
Average of Quantity

### Sales by Category



### Sum of Profit by Month and Year

Year ● 2019 ● 2020



### Sales by SubCategory

