



[ABT-50] The postcode field in payment address, and the telephone field in customer details is not considered mandatory when you want to add a new order manually

Created: 05/Jan/24 10:11 AM - Updated: 05/Jan/24 10:18 AM

Status:	Backlog
Project:	Anetta_Bako_TMTA12
Parent:	ABT-1 The Sales module (Epic)
Component/s:	None
Affects Version/s:	v1.0
Fix Version/s:	v1.0

Type:	Bug	Priority:	Medium
Reporter:	IT Factory	Assignee:	Unassigned
Resolution:	Unresolved	Votes:	0
Labels:	None		
Original Estimate:	Not Specified		
Remaining Estimate:	Not Specified		
Time Spent:	Not Specified		

Agile

Epic Link: The Sales module

Description

For the telephone field

Preconditions:

1. The Opencart demo application is up and running
2. An admin user is created (demo/demo)

Reproduction steps:

1. Access Opencart demo web app <https://demo.opencart.com/admin>
2. Login with the following username and password - username: demo / password: demo
3. Access the Sales menu
4. Click on the Orders -> Add new button
5. Click on the button near the Customer to add details about it
6. Left empty the telephone field and click on the Save button

Expected results: An error message should appear, the telephone field is mandatory, like the documentation says.

Actual results: The telephone field is not mandatory, an error message does not appear, a customer can be added without a telephone number.

For the postcode field

Preconditions:

1. The Opencart demo application is up and running
2. An admin user is created (demo/demo)

Reproduction steps:

1. Access Opencart demo web app <https://demo.opencart.com/admin>

2. Login with the following username and password - username: demo / password: demo
3. Access the Sales menu
4. Click on the Orders -> Add new button
5. Click on the button near the Payment Address
6. Left empty the postcode field and click on the Save button

Expected results: The postcode field should be mandatory, as it appears in the documentation, and an error message should appear if it is left empty.

Actual results: The postcode field is not mandatory, an error message does not appear, the payment address can be saved without a postcode.

Attachments

Customer

Customer Group

First Name

First Name must be between 1 and 32 characters!

Last Name

Last Name must be between 1 and 32 characters!

E-Mail

E-Mail Address does not appear to be valid!


Telephone

 Save

Screenshot 2023-10-13 134538.png (20 kB)

Company


Address 1



Address 1 must be between 3 and 128 characters!

Address 2



City



City must be between 3 and 128 characters!


Postcode

Country

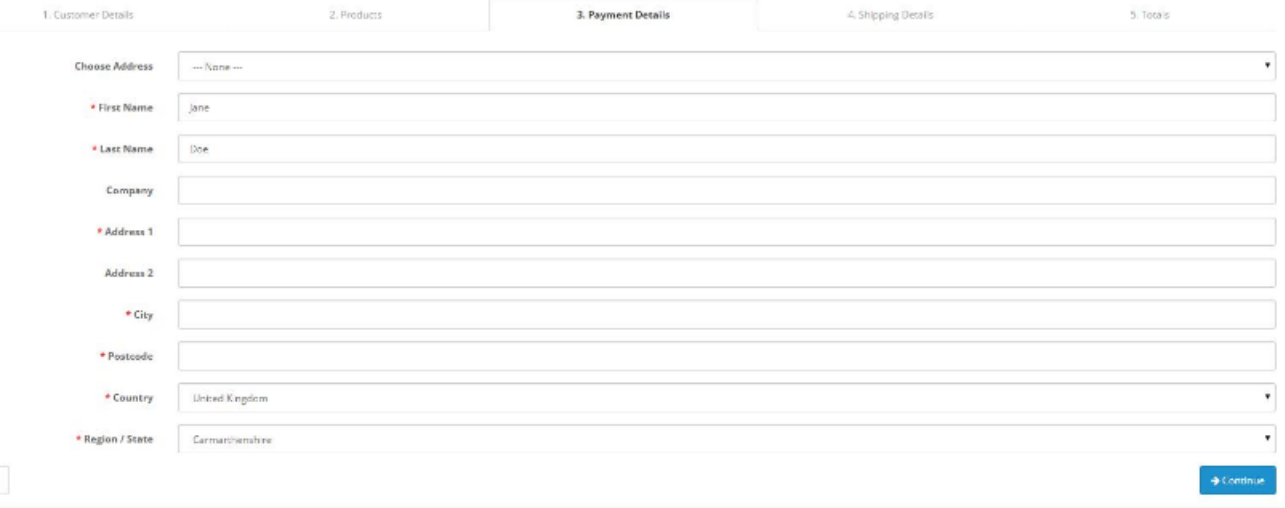
 

Please select a country!

Region / State



Screenshot 2023-10-13 135348.png (19 kB)



Screenshot 2023-10-13 135833.png (31 kB)

Customer

Customer

Customer

Customer Group

Default

First Name

First Name

Last Name

Last Name

E-Mail

E-Mail

Telephone

Telephone

Save

Screenshot 2023-10-13 141410.png (15 kB)

Links			
Relates			
relates to	ABT-25	Verify that the postcode field is considered mandatory,as it is shown in documentation, and an error message appears if it is left empty	In Progress
relates to	ABT-22	Verify that the telephone field is considered as mandatory, as it is shown in documentation, and an error message appears if it is left empty	Done
Web Link			
Affects test execution of	ABT-22	https://itfclasses.atlassian.net/plugins/servlet/ac/com.thed.zephyr.je/general-search-test-executions?project.id=10168&issue.id=12673&execution.id=52f17e7b-9369-4f20-89dd-7e1974f60201	
Affects test execution of	ABT-25	https://itfclasses.atlassian.net/plugins/servlet/ac/com.thed.zephyr.je/general-search-test-executions?project.id=10168&issue.id=12676&execution.id=b5f3c5a5-8694-4d77-b654-eeba82204581	



[ABT-49] There are no * marks for the mandatory fields on the Customer Details, Add voucher, Shipping Address and Payment Address page

Created: 05/Jan/24 10:06 AM - Updated: 05/Jan/24 10:18 AM

Status: Backlog
Project: Anetta_Bako_TMTA12
Parent: [ABT-1](#) The Sales module (Epic)
Component/s: None
Affects Version/s: v1.0
Fix Version/s: v1.0

Type:	Bug	Priority:	Medium
Reporter:	IT Factory	Assignee:	Unassigned
Resolution:	Unresolved	Votes:	0
Labels:	None		
Original Estimate:	Not Specified		
Remaining Estimate:	Not Specified		
Time Spent:	Not Specified		

Agile

Epic Link: The Sales module

Description

For the Customer details page

Preconditions:

1. The Opencart demo application is up and running
2. An admin user is created (demo/demo)

Reproduction steps:

1. Access Opencart demo web app <https://demo.opencart.com/admin>
2. Login with the following username and password - username: demo / password: demo
3. Access the Sales menu
4. Click on the Orders -> Add new button
5. Click on the button near the Shipping Address
6. The following fields should be marked with * as mandatory fields : first name, last name, address 1, city, country, region/ state

Expected results: A * appears near the following fields: first name, last name, address 1, city, country, region/state. They are all the mandatory fields.

Actual results: There are no * marks for the mandatory fields.

For the Add voucher page:

Preconditions:

1. The Opencart demo application is up and running
2. An admin user is created (demo/demo)

Reproduction steps:

1. Access Opencart demo web app <https://demo.opencart.com/admin>

2. Login with the following username and password - username: demo / password: demo
3. Access the Sales menu
4. Click on the Orders -> Add new button
5. Click on the + button under the Action to add a product
6. Select Vouchers section
7. Verify if the recipient's name, recipient's e-mail, sender's name, sender's e-mail, gift certificate theme, amount fields are marked with stars as mandatory fields

Expected results: the recipient's name, recipient's e-mail, sender's name, sender's e-mail, gift certificate theme, amount fields are marked with stars as mandatory fields.

Actual results: There are no * marks for the mandatory fields.

For the Shipping Address page

Preconditions:

1. The Opencart demo application is up and running
2. An admin user is created (demo/demo)

Reproduction steps:

1. Access Opencart demo web app <https://demo.opencart.com/admin>
2. Login with the following username and password - username: demo / password: demo
3. Access the Sales menu
4. Click on the Orders -> Add new button
5. Click on the button near the Shipping Address
6. The following fields should be marked with * as mandatory fields : first name, last name, address 1, city, country, region/ state

Expected results: A * appears near the following fields: first name, last name, address 1, city, country, region/state. They are all the mandatory fields.

Actual results: There are no * marks for the mandatory fields.

For the Payment Address

Preconditions:

1. The Opencart demo application is up and running
2. An admin user is created (demo/demo)

Reproduction steps:

1. Access Opencart demo web app <https://demo.opencart.com/admin>
2. Login with the following username and password - username: demo / password: demo
3. Access the Sales menu
4. Click on the Orders -> Add new button
5. Click on the button near the Payment Address
6. Verify if the following fields are marked with * as mandatory fields : first name, last name, address 1, city, postcode, country, region/state

Expected results: A * appears near the following fields first name, last name, address 1, city, postcode, country, region/state. They are all the mandatory fields.

Actual results: There are no * marks for the mandatory fields.

Attachments

1. Customer Details

2. Products

3. Payment Details

4. Shipping Details

5. Totals

Choose Address

--- None ---

* First Name

jane

* Last Name

Doe

Company

* Address 1

Address 2

* City

* Postcode

* Country

United Kingdom

* Region / State

Gloucestershire

Continue

Screenshot 2023-10-13 135833.png (31 kB)

Shipping Address

Choose Address

--- None ---

First Name

First Name

Last Name

Last Name

Company

Company

Address 1

Address 1

Address 2

Address 2

City

City

Postcode


Screenshot 2023-10-13 140253.png (21 kB)

Customer

×

Customer

Customer



Customer Group

Default

▼

First Name


First Name

Last Name

Last Name


E-Mail

E-Mail



Telephone

Telephone

 Save

Screenshot 2023-10-13 141410.png (15 kB)

Add Voucher

Recipient's Name**Recipient's E-mail****Sender's Name****Sender's E-mail****Gift Certificate Theme****Message**

Screenshot 2023-10-13 142411.png (20 kB)

Payment Address

×

Choose Address

--- None ---

▼

First Name

First Name

Last Name

Last Name

Company

Company

Address 1

Address 1

Address 2

Address 2

City

City

Postcode

Screenshot 2023-10-13 143250.png (18 kB)

Purchase a Gift Certificate

This gift certificate will be emailed to the recipient after your order has been paid for.

* Recipient's Name

* Recipient's e-mail

* Your Name

* Your e-mail

* Gift Certificate Theme

☒ Birthday

☐ Christmas

☐ General

Message

Amount

1.00

Screenshot 2023-11-17 141807.png (47 kB)

Links			
Relates			
relates to	ABT-24	Verify that all the mandatory fields are marked with * on the Payment Address page, as it is shown in documentation	In Progress
relates to	ABT-28	Verify that all the mandatory fields are marked with * on the Shipping Address page, as it is shown in documentation	In Progress
relates to	ABT-5	Verify that details about customer can be added and the mandatory fields are marked with stars	Done
relates to	ABT-19	Verify that all the mandatory fields are marked with stars on the Add Voucher page, as shown in documentation	Done
Web Link			
Affects test execution of	ABT-28	https://itfclasses.atlassian.net/plugins/servlet/ac/com.thed.zephyr.je/general-search-test-executions?project.id=10168&issue.id=12679&execution.id=347effb1-1676-470f-899a-7f582747d83b	
Affects test execution of	ABT-19	https://itfclasses.atlassian.net/plugins/servlet/ac/com.thed.zephyr.je/general-search-test-executions?project.id=10168&issue.id=12670&execution.id=6e02164d-ccbf-4517-910a-83e288f68309	
Affects test execution of	ABT-24	https://itfclasses.atlassian.net/plugins/servlet/ac/com.thed.zephyr.je/general-search-test-executions?project.id=10168&issue.id=12675&execution.id=9fca219f-2399-4156-9fe8-06b0131c45d2	
Affects test execution of	ABT-5	https://itfclasses.atlassian.net/plugins/servlet/ac/com.thed.zephyr.je/general-search-test-executions?project.id=10168&issue.id=12647&execution.id=f541e427-357f-47e3-bc5d-e37aaf469728	



[ABT-42] The + button in the right corner of the Orders page has the Add new meaning instead of Insert

Created: 06/Nov/23 2:13 PM - Updated: 21/Nov/23 2:15 PM

Status: Backlog
Project: Anetta_Bako_TMTA12
Parent: [ABT-1](#) The Sales module (Epic)
Component/s: None
Affects Version/s: v1.0
Fix Version/s: None

Type:	Bug	Priority:	Medium
Reporter:	IT Factory	Assignee:	Unassigned
Resolution:	Unresolved	Votes:	0
Labels:	None		
Original Estimate:	Not Specified		
Remaining Estimate:	Not Specified		
Time Spent:	Not Specified		

Agile

Epic Link: The Sales module

Description

Preconditions:

1. The Opencart demo application is up and running
2. An admin user is created (demo/demo)

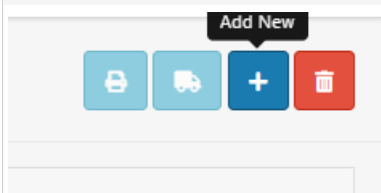
Reproduction steps:

1. Access Opencart demo web app <https://demo.opencart.com/admin>
2. Login with the following username and password - username: demo / password: demo
3. Access the Sales menu
4. Click on the Orders
5. Hold the mouse on the + button

Expected results: The + button has the Insert meaning when holding the mouse on it

Actual results: The + button has the Add new meaning

Attachments



Screenshot 2023-10-11 135136.png (3 kB)

Links

Relates

<i>relates to</i>	ABT-36	Verify that the + button in the right corner of the Orders page has the insert meaning when holding the mouse on it	Done
<i>relates to</i>	ABT-36	Verify that the + button in the right corner of the Orders page has the insert meaning when holding the mouse on it	Done
Web Link			
<i>Affects test execution of</i>	ABT-36	https://itfclasses.atlassian.net/plugins/servlet/ac/com.thed.zephyr.je/general-search-test-executions?project.id=10168&issue.id=12687&execution.id=464b2554-9a2e-4c50-8001-be2276b2bedc	



[ABT-41] The button under Action has the View meaning instead of Edit

Created: 06/Nov/23 2:10 PM - Updated: 21/Nov/23 2:19 PM

Status: Backlog
Project: Anetta_Bako_TMTA12
Parent: [ABT-1](#) The Sales module (Epic)
Component/s: None
Affects Version/s: v1.0
Fix Version/s: None

Type: Bug **Priority:** Medium
Reporter: IT Factory **Assignee:** Unassigned
Resolution: Unresolved **Votes:** 0
Labels: None
Original Estimate: Not Specified
Remaining Estimate: Not Specified
Time Spent: Not Specified

Agile

Epic Link: The Sales module

Description

Preconditions:

1. The Opencart demo application is up and running
2. An admin user is created (demo/demo)

Reproduction steps:

1. Access Opencart demo web app <https://demo.opencart.com/admin>
2. Login with the following username and password - username: demo / password: demo
3. Access the Sales menu
4. Click on the Orders
5. Hold the mouse on the button under the Action

Expected results: The button has the EDIT meaning when holding the mouse on it

Actual results: The button has the VIEW meaning

Attachments

<input type="checkbox"/>	Order ID ▾	Store	Customer	Status	Total	Date Added	Date Modified	
<input type="checkbox"/>	2217	Your Store	ane b	Pending	\$185.00	11/10/2023	11/10/2023	
<input type="checkbox"/>	2215	Your Store	ewrer wer	Pending	\$848.99	11/10/2023	11/10/2023	
<input type="checkbox"/>	2214	Your Store	kk ,fgh	Pending	\$5,111.99	11/10/2023	11/10/2023	

Screenshot 2023-10-11 140310.png (17 kB)

Links**Relates**

<i>relates to</i>	ABT-39	Verify that the button under the Action has the EDIT meaning when holding the mouse on it	Done
-------------------	------------------------	---	------

<i>relates to</i>	ABT-39	Verify that the button under the Action has the EDIT meaning when holding the mouse on it	Done
-------------------	------------------------	---	------

Web Link

<i>Affects test execution of</i>	ABT-39	https://itfclasses.atlassian.net/plugins/servlet/ac/com.thed.zephyr.je/general-search-test-executions?project.id=10168&issue.id=12690&execution.id=0226a940-25ff-433c-a920-efe4f579a861
----------------------------------	--------	---