

Interactive Dashboard for UAE Healthcare Facilities (2021)

Total Facilities
640496

Government Health Facilities
145409

Private Facilities
177032

Total Health Facilities
318055

Number of Emirates 8

Reference area

- Ras Al Khaimah
- Sharjah
- Umm Al Quwain
- UAE

Time period

- 2010
- 2011
- 2012
- 2013

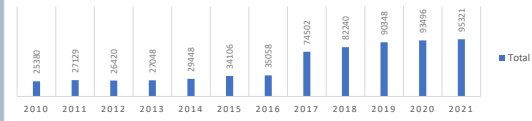
Measure

- Beds
- Clinics and Health Centres
- Hospitals

Measure

Sum of Value

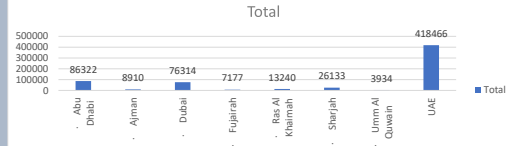
TOTAL



Time period

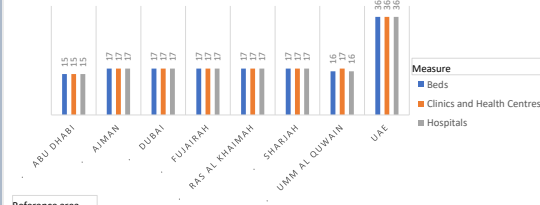
Time period Measure

Sum of Value



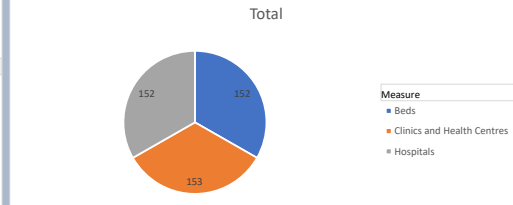
Reference area

Count of Value



Reference area

Count of Value



Measure	(All)
Row Labels	Sum of Value
2010	25380
2011	27129
2012	26420
2013	27048
2014	29448
2015	34106
2016	35058
2017	74502
2018	82240
2019	90348
2020	93496
2021	95321
Grand Total	640496

Time period	(All)
Measure	(All)
Row Labels	Sum of Value
Abu Dhabi	86322
Ajman	8910
Dubai	76314
Fujairah	7177
Ras Al Khaimah	13240
Sharjah	26133
Umm Al Quwain	3934
UAE	418466
Grand Total	640496

Sum of Value	Column Labels	Private	Total	Grand Total
Row Labels	Government			
Beds	136337	104498	236591	477426
Clinics and Health Cer	8238	71064	79190	158492
Hospitals	834	1470	2274	4578
Grand Total	145409	177032	318055	640496

Row Labels	Count of Value
Beds	152
Clinics and Health Cer	153
Hospitals	152
Grand Total	457

Count of Value	Column Labels	Clinics and Health Centre	Hospitals	Grand Total
Row Labels	Beds			
Abu Dhabi	15	15	15	45
Ajman	17	17	17	51
Dubai	17	17	17	51
Fujairah	17	17	17	51
Ras Al Khaimah	17	17	17	51
Sharjah	17	17	17	51
Umm Al Quwain	16	17	16	49
UAE	36	36	36	108
Grand Total	152	153	152	457