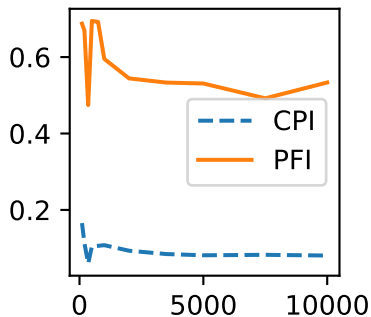
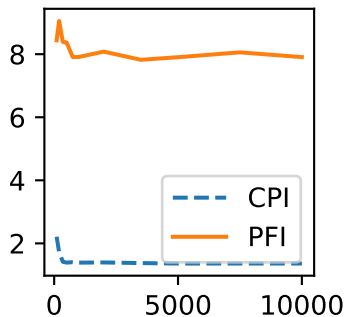


Convergence rates of CPI vs PFI

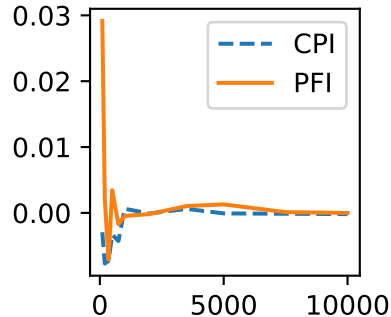
Importance β_0



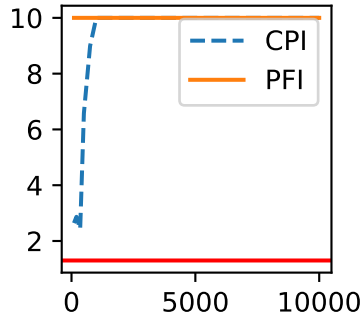
Importance β_1



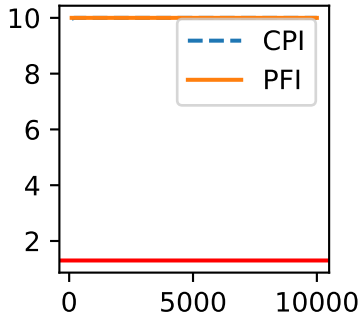
Importance β_2



$-\log_{10}(\text{p_value}) \beta_0$



$-\log_{10}(\text{p_value}) \beta_1$



$-\log_{10}(\text{p_value}) \beta_2$

