

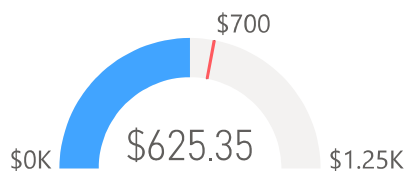


Airbnb New York Listings Dashboard

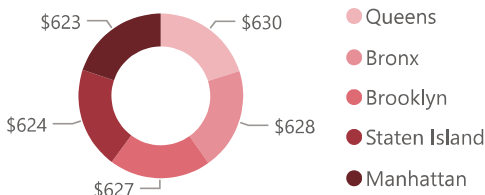
Total Listings

102K

Average Price of Listings



Neighbourhood Group Average Prices



Average Review Rate

Staten Island

3.40

Bronx

3.33

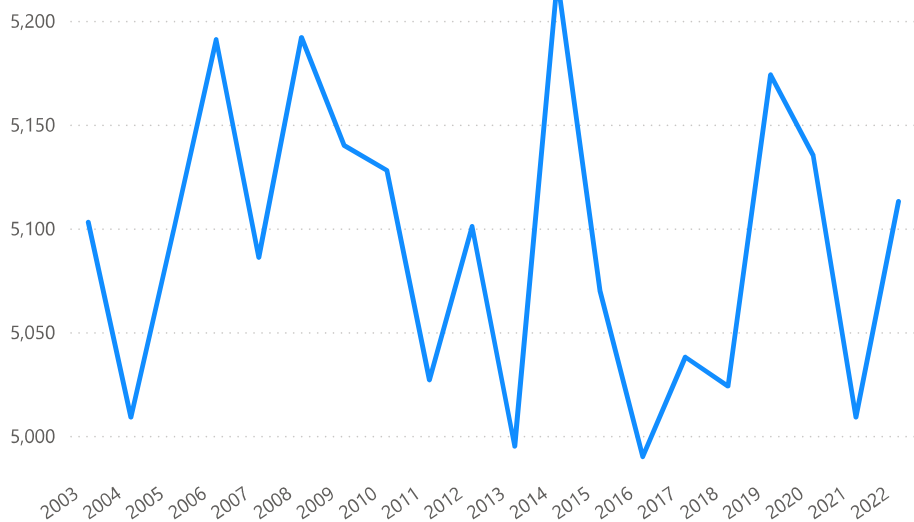
Neighbourhood

Bronx

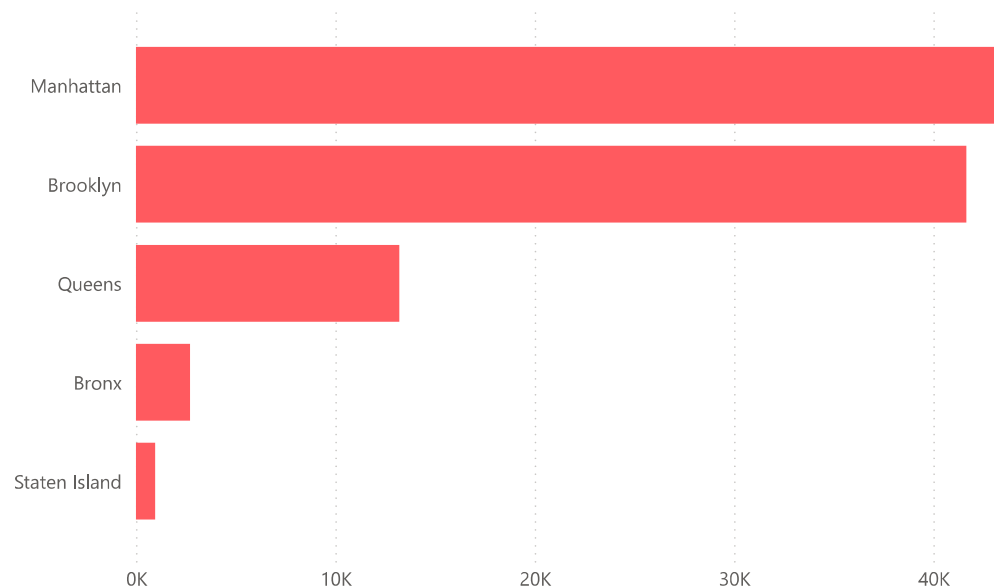
Brooklyn

Manhattan

Neighbourhood Listings By Construction Year



Count of Listings by Neighbourhood





Airbnb New York Listings Dashboard

Neighbourhood

Bronx

Brooklyn

Manhattan

Average Review Rate

Hotel Room

3.54

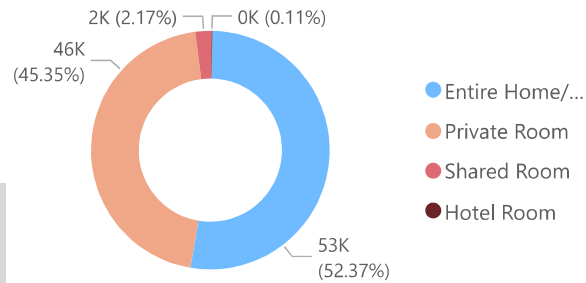
Shared Room

3.31

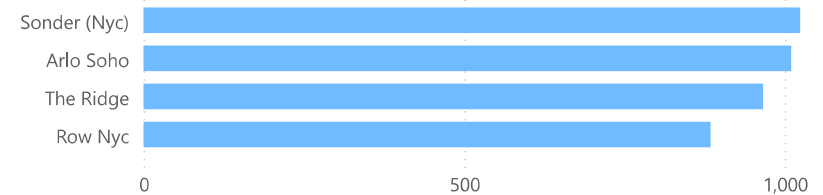
Private Room

3.28

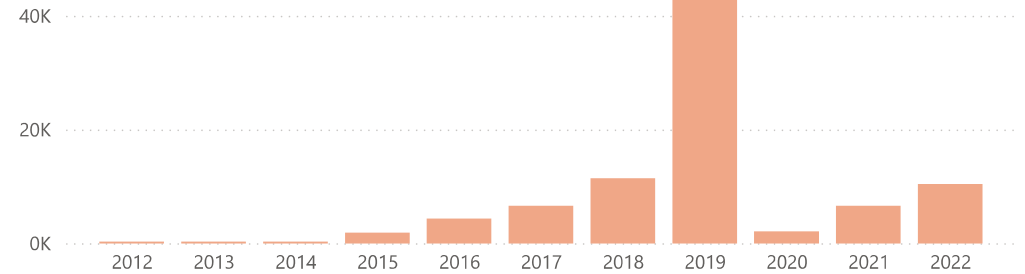
Total Reviews by Room Type



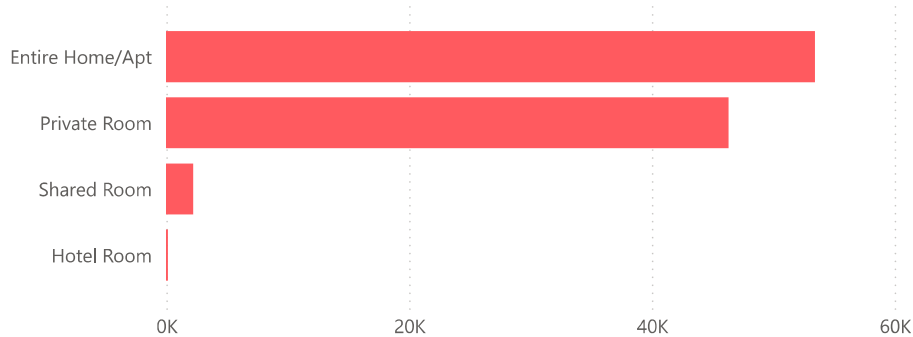
Top 5 Hosts by Total Reviews



Count of Reviews by Year



Property Type by Number of Listings



Room Type	Average Price	Average Service Fee	Min Price	Min Service Fee	Max Price	Max Service Fee
Entire Home/Apt	625.24	124.70	\$50	\$10	\$1,200	\$240
Hotel Room	666.39	129.99	\$50	\$10	\$1,193	\$239
Private Room	624.94	124.59	\$50	\$10	\$1,200	\$240
Shared Room	634.79	126.79	\$50	\$10	\$1,199	\$240

[Click here to find the full functional report in a shared google drive folder](#)