


## 00\_PRELOADER

Everything starts with a preloader, below the screen shows the state of one pair of eyes in relation to the percentage of loading  
<https://monosnap.com/file/GLhaWol89vIVimazBRdbIzP4Ra33to>



A hint «Hover on eyes for performance» appears after 80% of the load

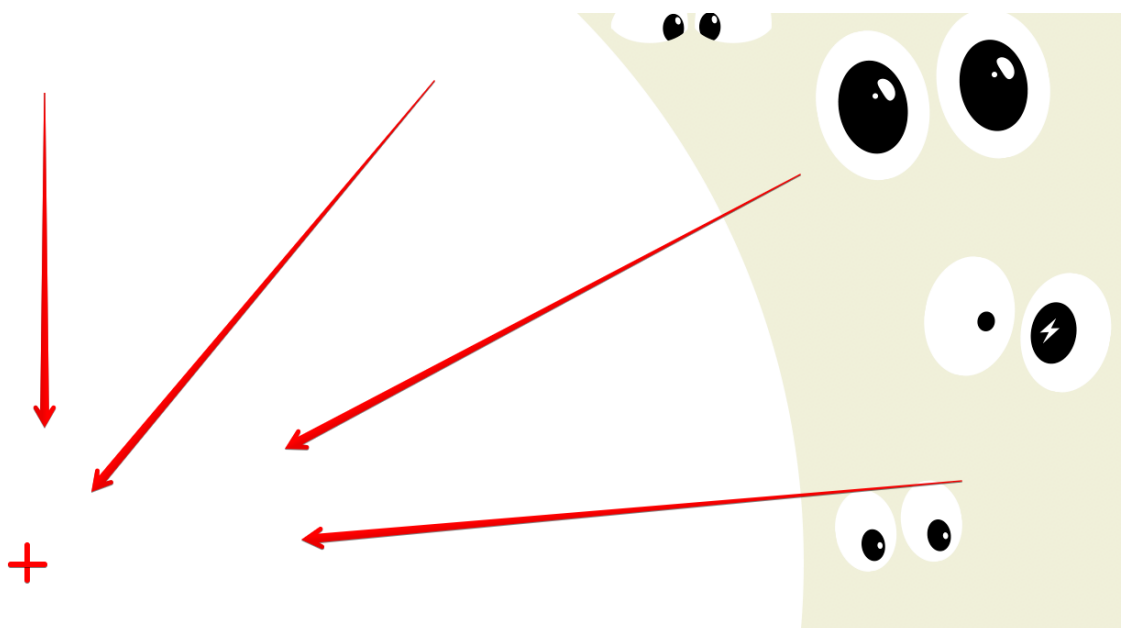
Estimated pre-boot time 3 to 5 seconds

## 00\_PRELOADER - 01\_INTRO

Transition between preloader view and intro view.

<https://monosnap.com/file/fFuIYEZ9v9L3LSvDnmXhqjwRuExguG>

Estimated time appearance 1 sec




## 01\_INTRO


Animation of H1 appearance (last block 'WATCH')

<https://designcanada.com/>

Estimated time appearance 1 sec



The screen below shows intermediate states for animation of eye reactions. Regarding the device, the mechanics will change. On the desktop - it will be a hover, on mobile - it will be tap




References for animation of eye reaction -  
<https://codepen.io/alexnoz/pen/jBGpXd>  
<https://codepen.io/creme/pen/rdjXav>

## HEADER FOOTER NAVIGATION

Animation of appearance this parts starting after animation content

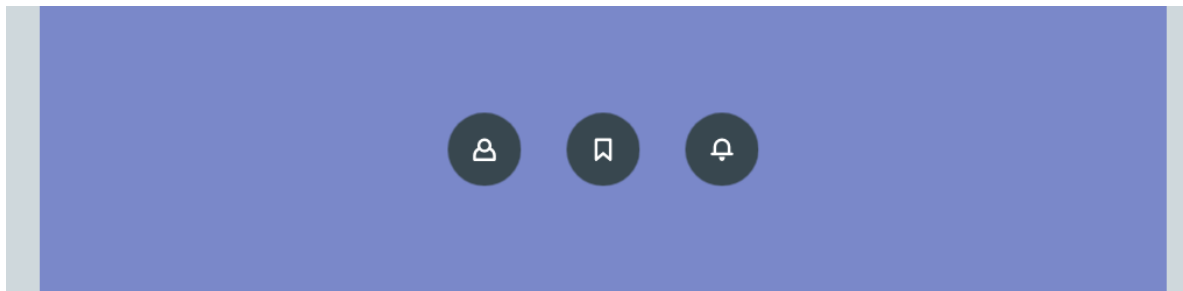
Estimated time apperance 0.5 -1 sec



Apperance of navigation will resemble steps that are pulled down from top to bottom

Reference for hover <https://activetheory.net/work>  
<https://monosnap.com/file/cAlOknWS9G0p7v43n29XzfBvutW3JA>

Hover Effect for btn «start a project» (block «Sacnite») -  
<https://tympanus.net/Development/ButtonStylesInspiration/>  
Estimated time apperance 1 sec



## 02\_DESCRIPTION

Animation of appearance H2 <https://co-partnership.com/>

Estimated time apperance 1-2 sec

Hover effect for link

#4.1 <https://codepen.io/Chepvl/pen/payxPM>

#4

<https://tympanus.net/Development/MenuHoverEffects/salal.html>

### 03\_SERVICES

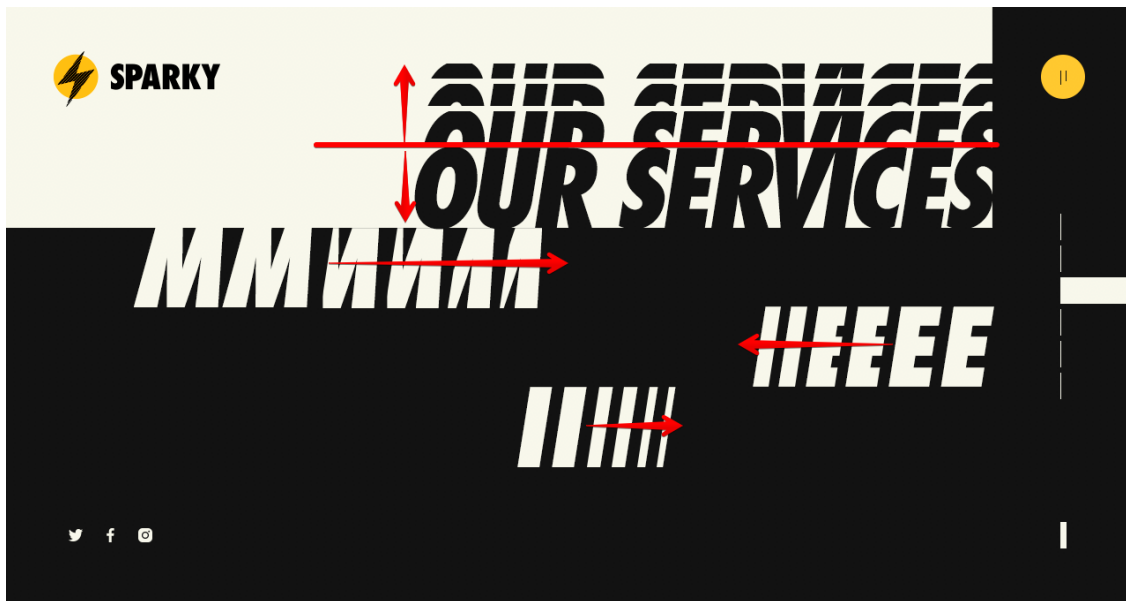
Animation of H1 appearance (last block 'WATCH')

<https://monosnap.com/file/AQpUCCvKBTcMsby5ANsXMUSgSt4Rgf>

Reference - <https://designcanada.com/>

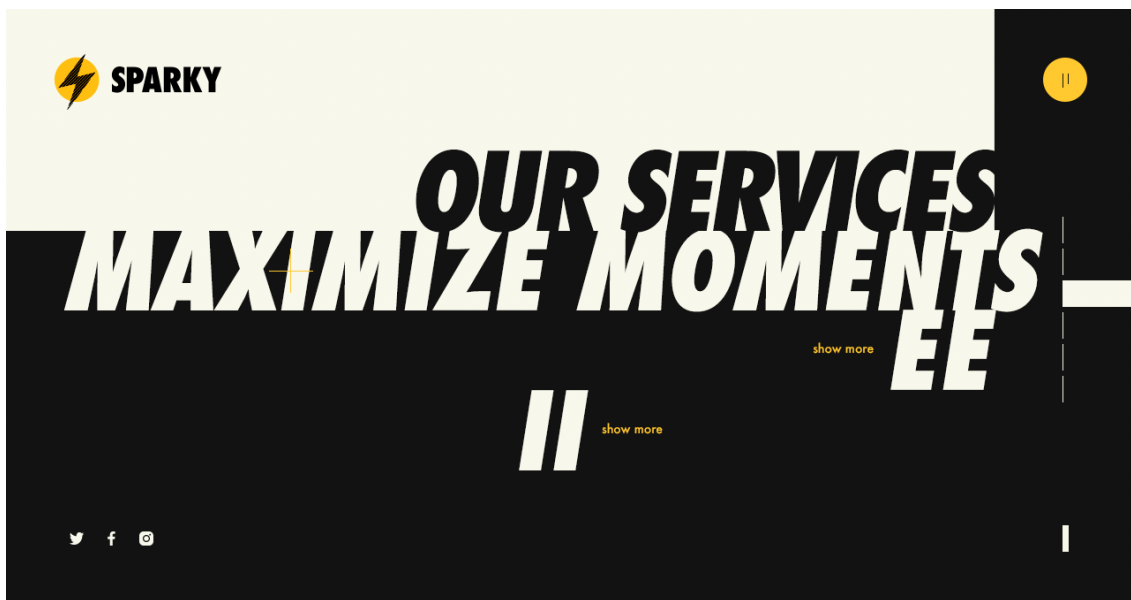
The screen below shows direction of appearance

Estimated time appearance 1-2 sec



Hover state

<https://monosnap.com/file/lrebAzAp7obzoBclldlmwWZYaJP1Y8>



## TRANSITION 03\_SERVICES - 03\_02\_ARTICLE\_MM

Animation of H1 appearance (last block 'WATCH')

<https://monosnap.com/file/AQpUCCvKBTcMsby5ANsXMUSgSt4Rgf>

Reference - <https://designcanada.com/>

The screen below shows direction of transition

<https://monosnap.com/file/mM0gRwsSlFlc42kBxXb0G6BL8QLndC>

Estimated time apperance 1-2 sec



## 04\_CLIENTS

Animation of H1 appearance (last block 'WATCH')

<https://monosnap.com/file/cVHu7P4rFXaqxW65qTWBhMkb75xWGM>

Animation of logo appearance occurs alternately from left to right

Estimated time apperance 1-2 sec

## 05\_TEAM

Animation of H1 appearance (last block 'WATCH')

<https://monosnap.com/file/cVHu7P4rFXaqxW65qTWBhMkb75xWGM>

The screen below shows direction of appearance

Estimated time appearance 1-2 sec



After appearance H1, immediately begins the next animation of the team photo with parallax effect

<https://monosnap.com/file/M4mWHdkOQMJiTh1b3XQYXiSihHVUI8>



References for mechanic -

<http://process.angleto.com/angle2/#/projects>

## POP\_UP\_START A PROJECT

Animation of H1 appearance (last block 'WATCH')

<https://monosnap.com/file/cVHu7P4rFXaqxW65qTWBhMkb75xWGM>

Animation for inputs

<http://www.erminandoaliaj.com/contact>

The screen below shows direction of appearance

Estimated time apperance 1-2 sec

Open pop-up "Start a project"

<https://codepen.io/virgilpana/full/NPzodr>



