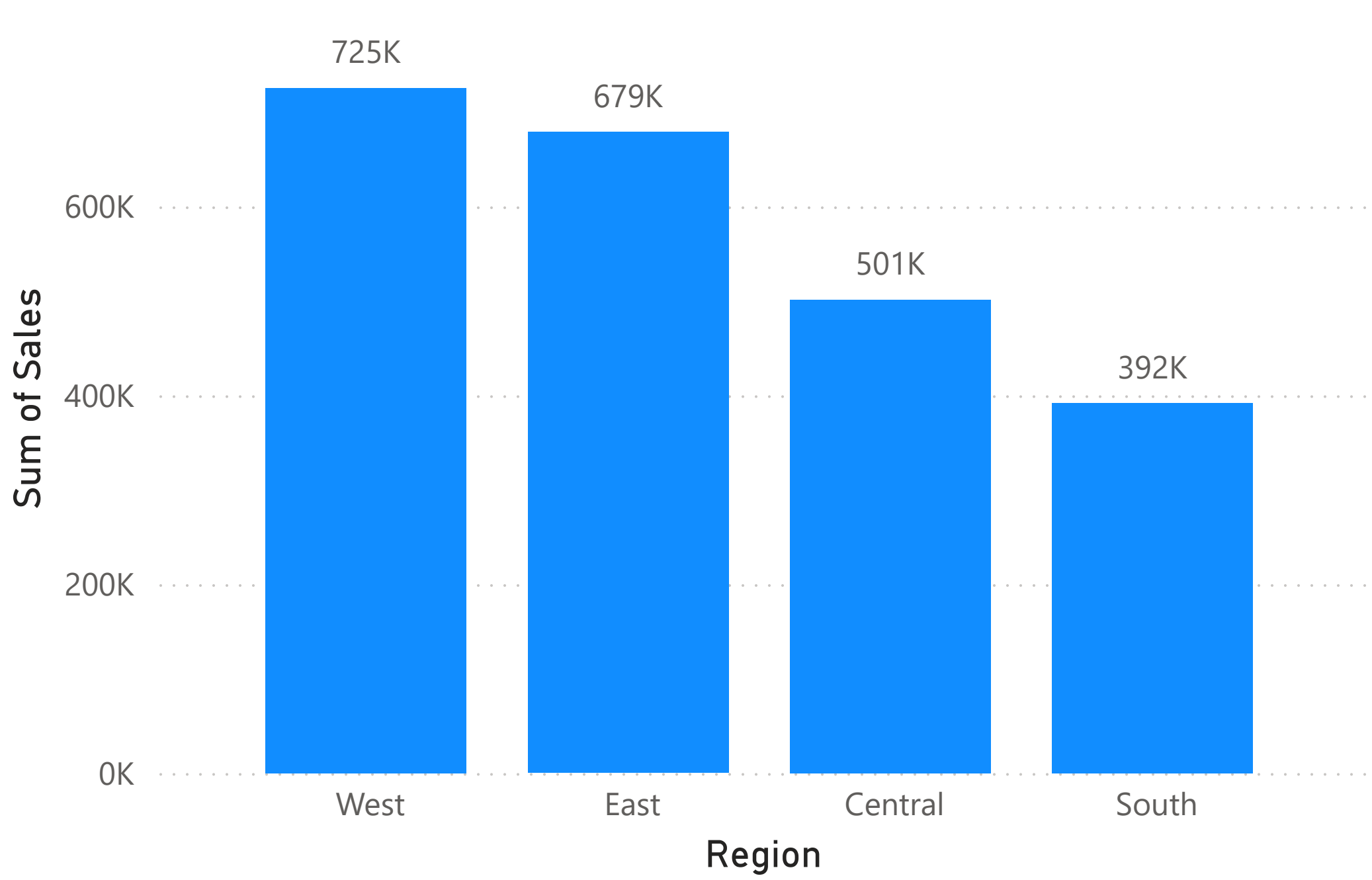
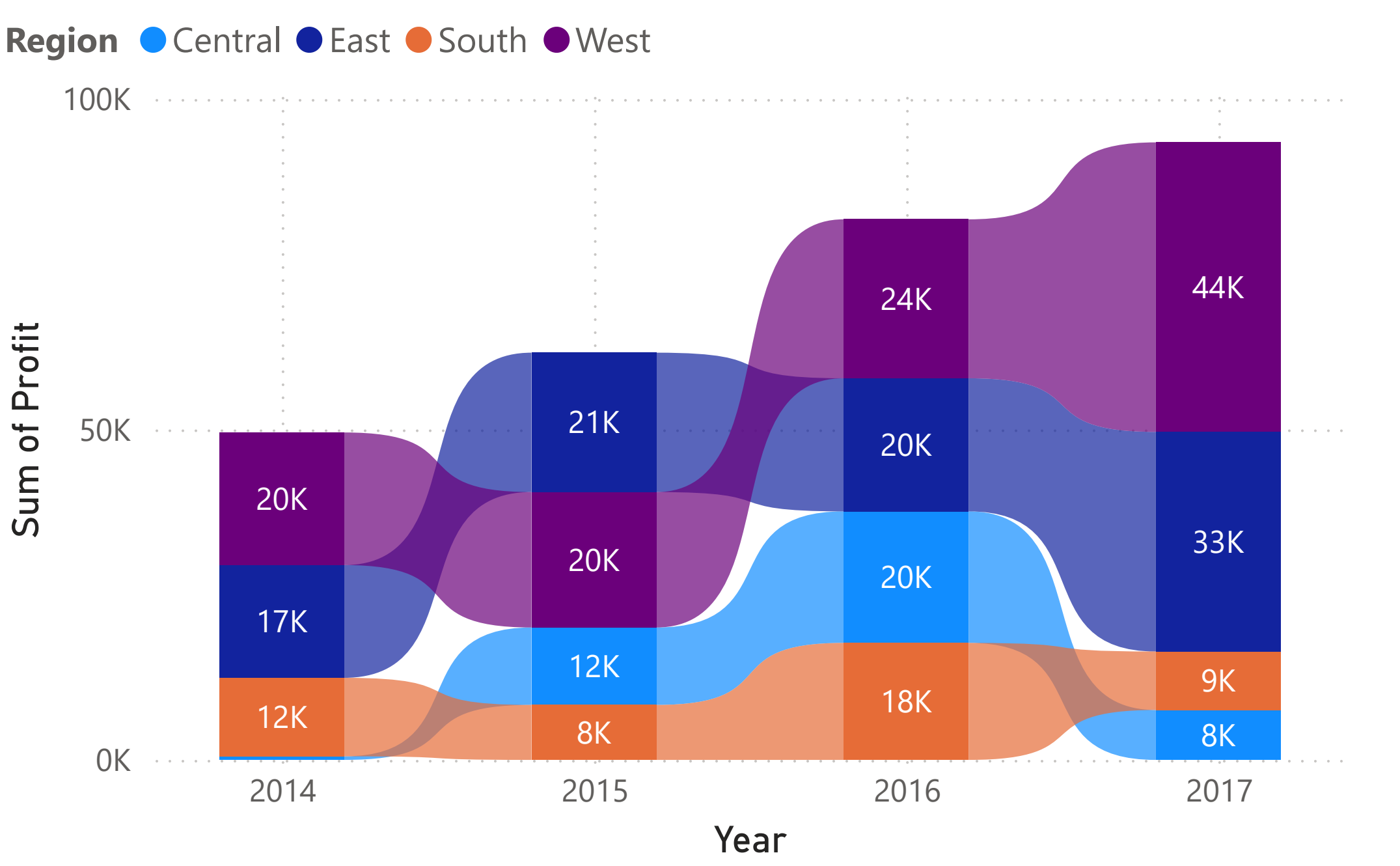


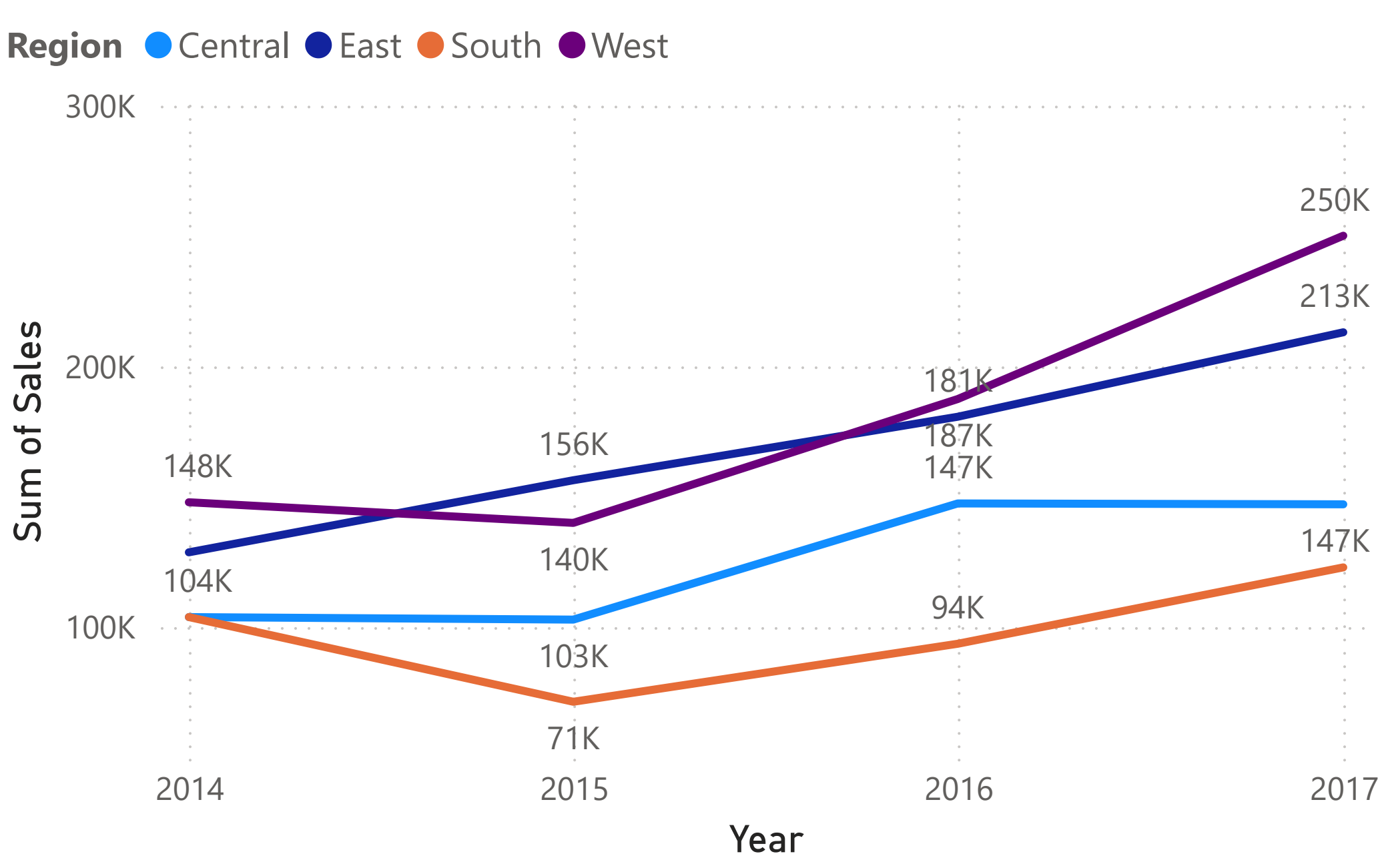
Sum of Sales by Region



Sum of Profit by Year and Region



Sum of Sales by Year and Region



Sub-Category	Central	East	South	West	Total
Accessories	33,956.08	45,033.37	27,276.75	61,114.12	167,380.32
Appliances	23,582.03	34,188.47	19,525.33	30,236.34	107,532.16
Art	5,765.34	7,485.76	4,655.62	9,212.07	27,118.79
Binders	56,923.28	53,498.00	37,030.34	55,961.11	203,412.73
Bookcases	24,157.18	43,819.33	10,899.36	36,004.12	114,880.00
Chairs	85,230.65	96,260.68	45,176.45	101,781.33	328,449.10
Copiers	37,259.57	53,219.46	9,299.76	49,749.24	149,528.03
Envelopes	4,636.87	4,375.87	3,345.56	4,118.10	16,476.40
Fasteners	778.03	819.72	503.32	923.22	3,024.28
Furnishings	15,254.37	29,071.38	17,306.68	30,072.73	91,705.16
Labels	2,451.47	2,602.93	2,353.18	5,078.73	12,486.31
Machines	26,797.38	66,106.17	53,890.96	42,444.12	189,238.63
Paper	17,491.90	20,172.60	14,150.98	26,663.72	78,479.21
Phones	72,403.28	100,614.98	58,304.44	98,684.35	330,007.05
Storage	45,030.11	71,612.58	25,768.06	70,532.85	222,943.61
Total	501,239.89	678,781.24	391,721.91	725,457.82	2,297,200.86