

Credit Card Transaction Report

Low

Med

High

Q4

Q3

Q2

Q1

Week_Start_Date

All

F

M

Gold

Silver

Blue

Platinum

Revenue

57M

Amount

46M

Total Interest

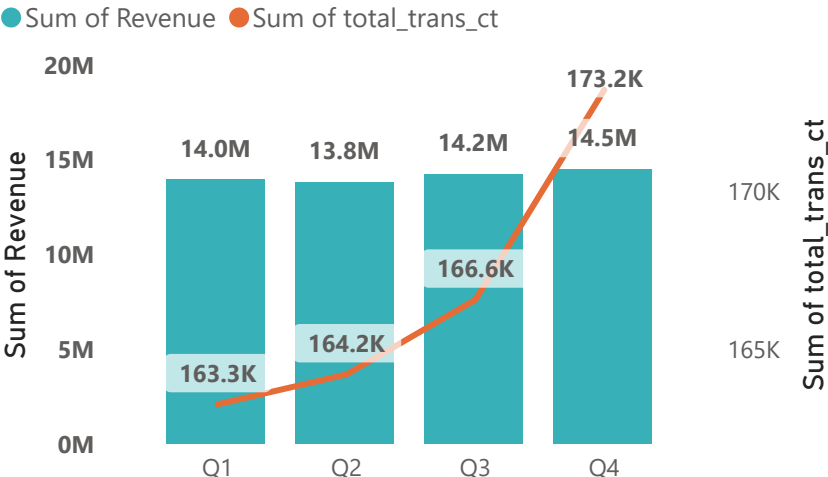
8M

Count

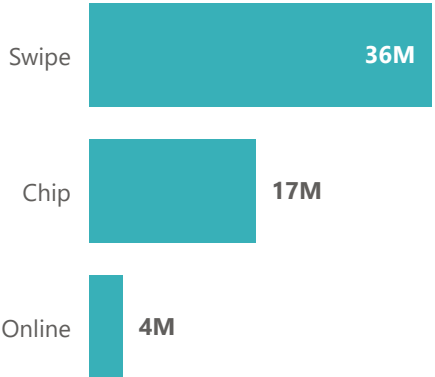
667K

card_category	Sum of Revenue	Sum of total_trans_amt	Sum of interest_earned
Blue	47188612	37840749	6614173
Gold	2533682	2091362	384755
Platinum	1135608	953314	161629
Silver	5659109	4647596	821923
Total	56517011	45533021	7982480

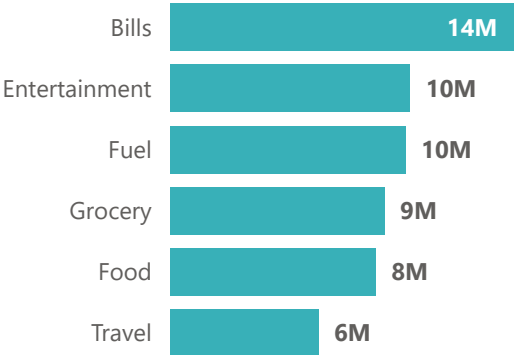
QTR Revenue and total trans count



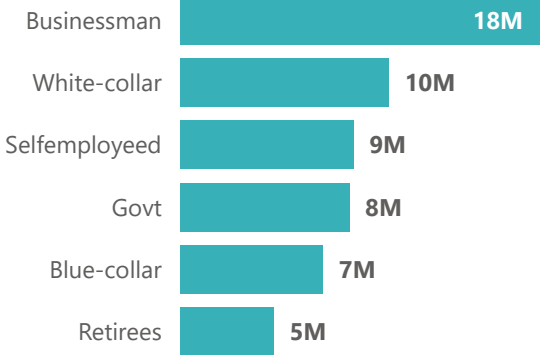
Revenue by Education level



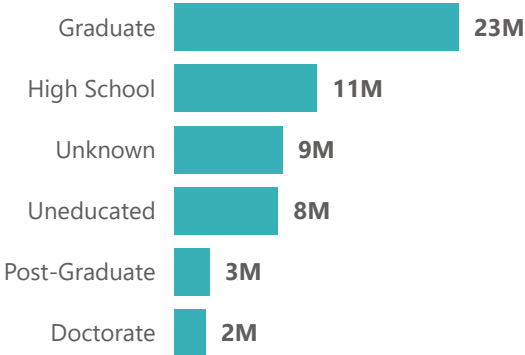
Revenue by Expenditure type



Revenue by Job



Revenue by Education level



Revenue by Card

