

labs / project /

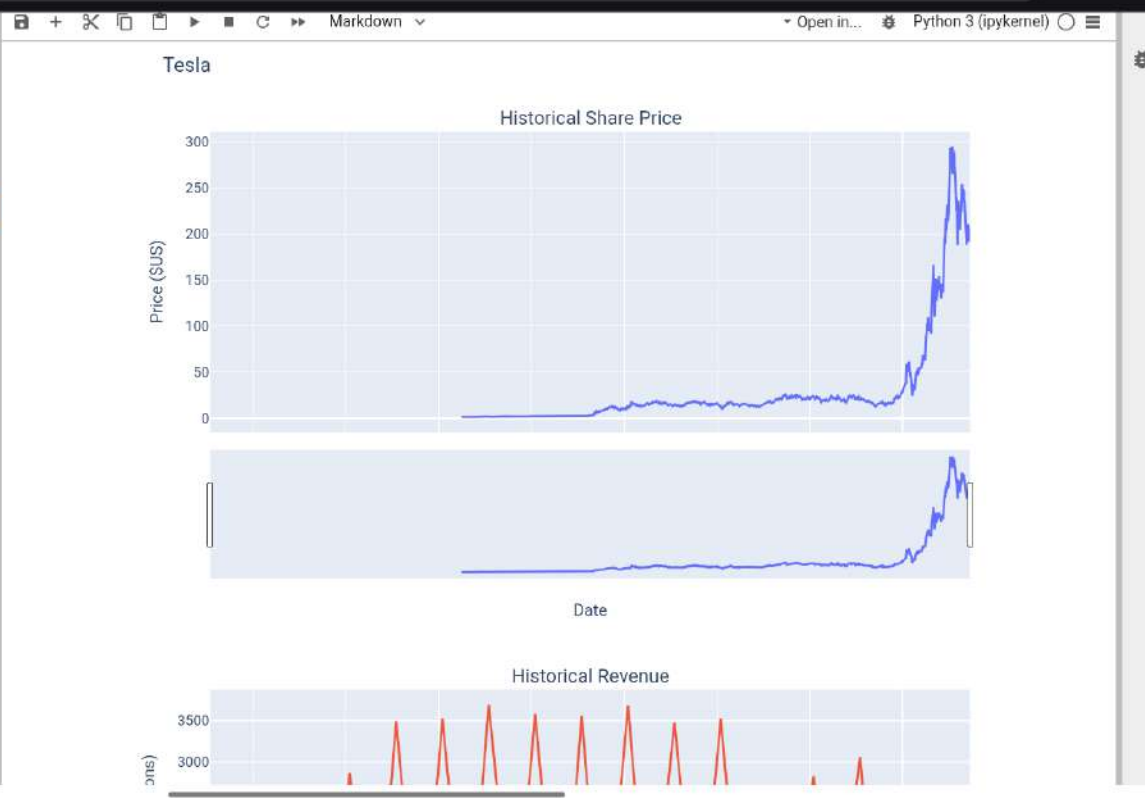
Name	Modified
iframe_figures	9s ago
amd.json	2y ago
apple.json	2y ago
Final Assignment ...	49m ago
Final Assignment.L...	now
Final Assignment ...	1h ago
WebScraping_Revi...	1h ago

Inbox

What's new

Support

Reset lab



labs / project /

Name	Modified
iframe_figures	9s ago
amd.json	2y ago
apple.json	2y ago
Final Assignment ...	49m ago
Final Assignment.L...	now
Final Assignment ...	1h ago
WebScraping_Revi...	1h ago

Inbox

What's new

Support

Reset lab



labs / project /

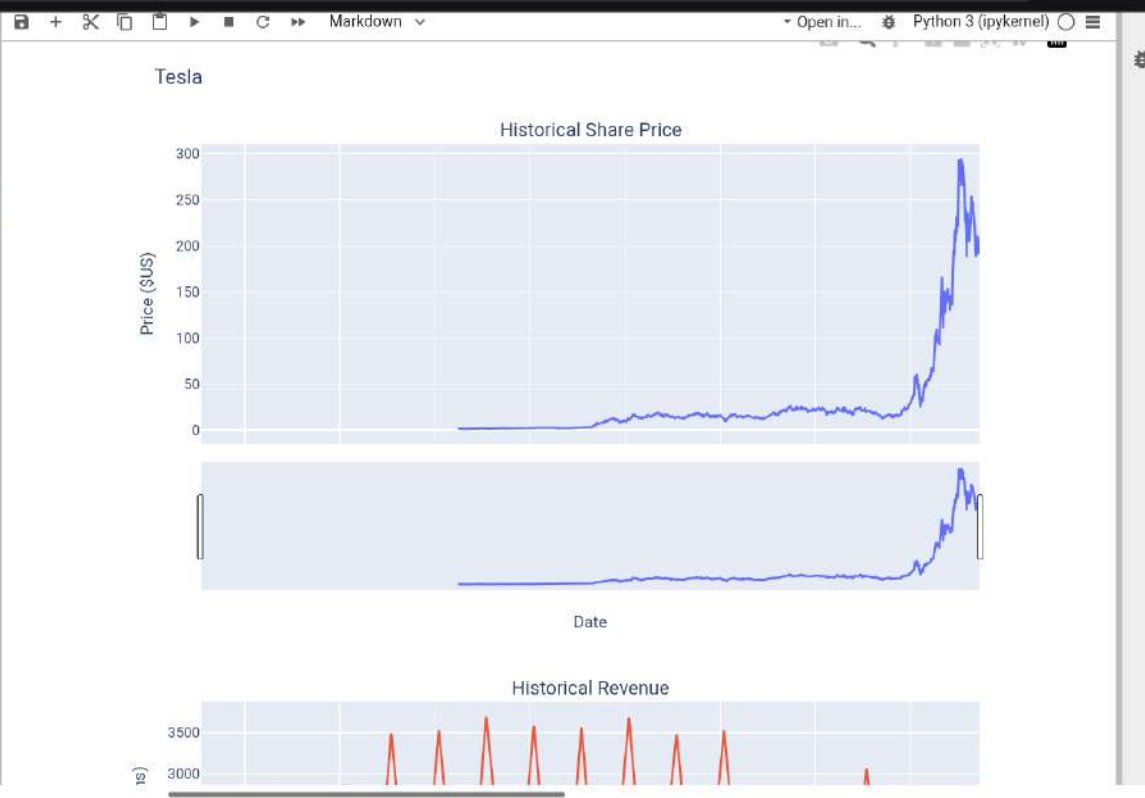
Name	Modified
iframe_figures	9s ago
amd.json	2y ago
apple.json	2y ago
Final Assignment ...	49m ago
Final Assignment.L...	now
Final Assignment ...	1h ago
WebScraping_Revi...	1h ago

Inbox

What's new

Support

Reset lab



6:32 pm

6.35 K/s

Extra Hand Skills Sk X Gam Using Tesla Skills Using Cron DAZI Dor Down Solve Whic Testr +

labs.cognitiveclass.ai/v2/tools/jupyterlab?ulid=ulid-ec44233a5e2eba03be46c7f0f3a3a99b836ddc1b

labs / project /

Name	Modified
iframe_figures	9s ago
amd.json	2y ago
apple.json	2y ago
Final Assignment ...	49m ago
Final Assignment.L...	now
Final Assignment ...	1h ago
WebScraping_Revi...	1h ago

Inbox

What's new

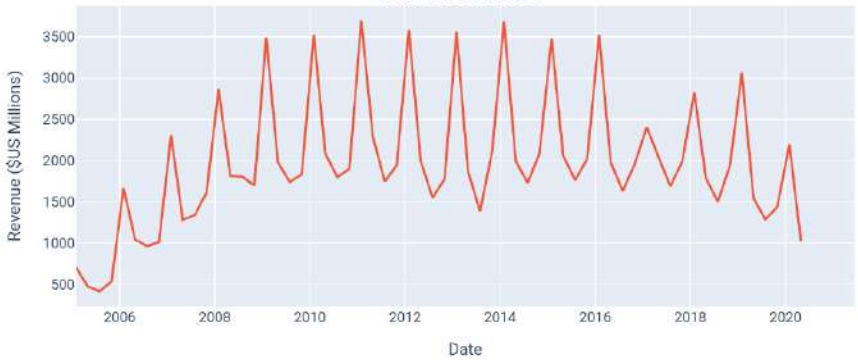
Support

Reset lab

Markdown

Open in... Python 3 (ipykernel)

Historical Revenue



Year	Revenue
2006	500
2007	1500
2008	2800
2009	1800
2010	2000
2011	3500
2012	1800
2013	3500
2014	3500
2015	3500
2016	2000
2017	2500
2018	1800
2019	3000
2020	1000

1.9. Question 6: Plot GameStop Stock Graph

Use the `make_graph` function to graph the GameStop Stock Data, also provide a title for the graph. The structure to call the `make_graph` function is `make_graph(gme_data, gme_revenue, 'GameStop')`. Note the graph will only show data upto June 2021.

► Hint

```
[69]: make_graph(gamestop_data, gamestop_revenue, 'GameStope')
```

/tmp/ipykernel_1714/109047474.py:5: UserWarning:

labs / project /

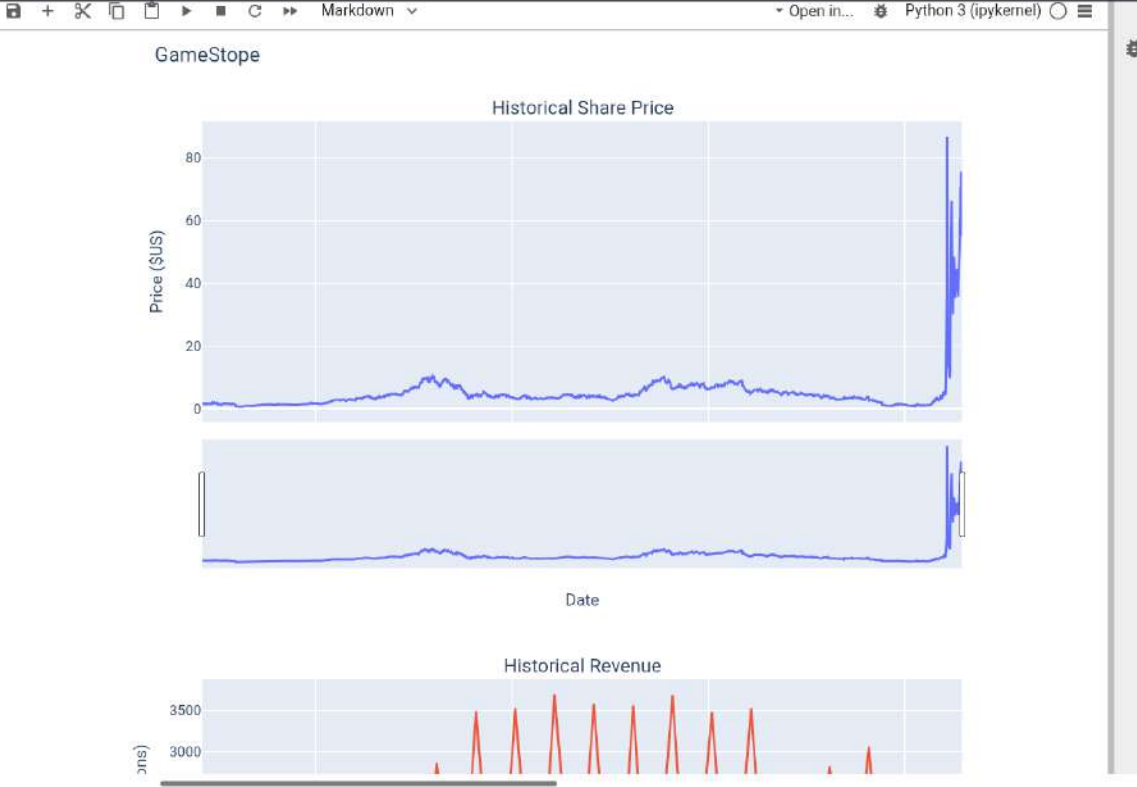
Name	Modified
iframe_figures	9s ago
amd.json	2y ago
apple.json	2y ago
Final Assignment ...	49m ago
Final Assignment.L...	now
Final Assignment ...	1h ago
WebScraping_Revi...	1h ago

Inbox

What's new

Support

Reset lab



labs / project /

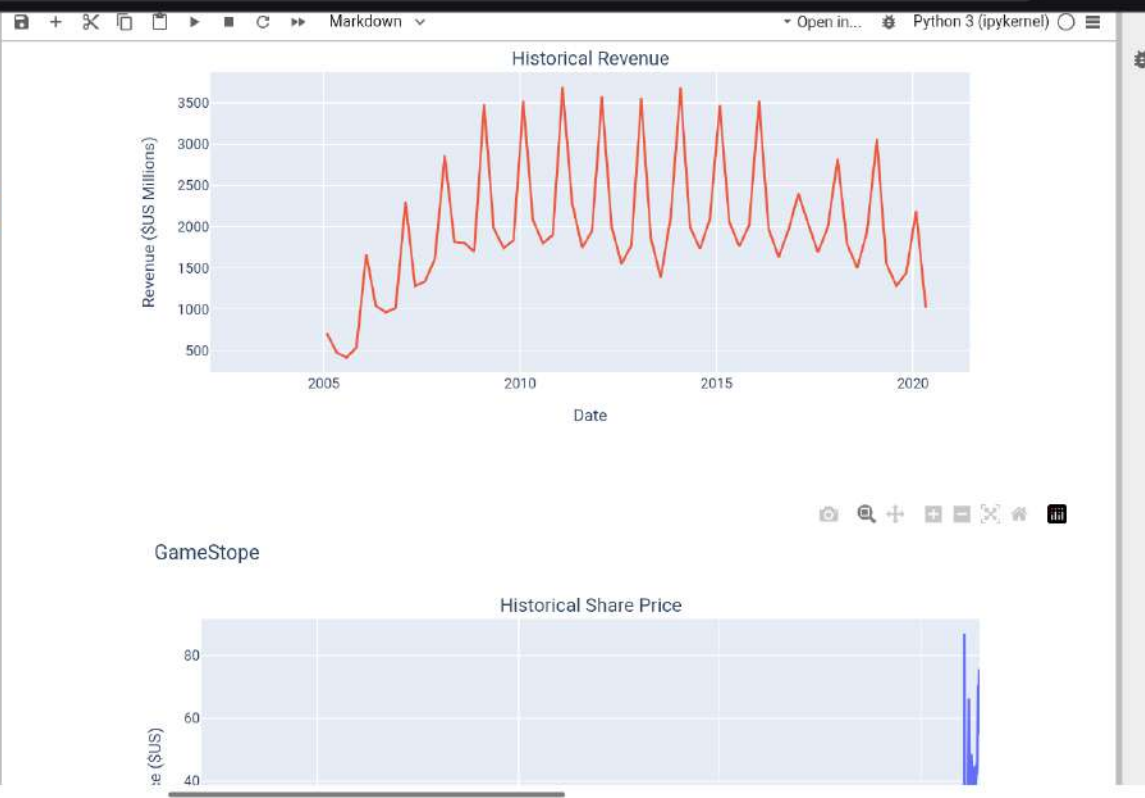
Name	Modified
iframe_figures	9s ago
amd.json	2y ago
apple.json	2y ago
Final Assignment ...	49m ago
Final Assignment.L...	now
Final Assignment ...	1h ago
WebScraping_Revi...	1h ago

Inbox

What's new

Support

Reset lab



labs / project /

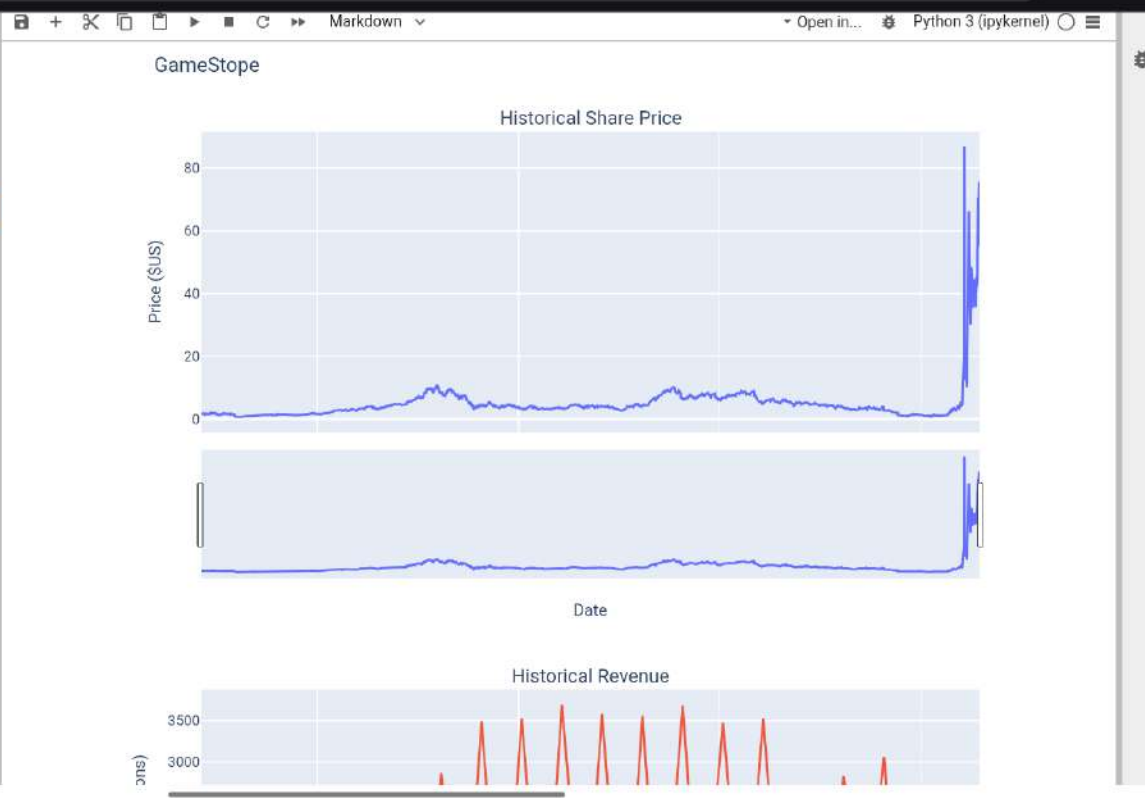
Name	Modified
iframe_figures	9s ago
amd.json	2y ago
apple.json	2y ago
Final Assignment ...	49m ago
Final Assignment.L...	now
Final Assignment ...	1h ago
WebScraping_Revi...	1h ago

Inbox

What's new

Support

Reset lab



labs / project /

Name	Modified
iframe_figures	9s ago
amd.json	2y ago
apple.json	2y ago
Final Assignment ...	49m ago
Final Assignment.L...	now
Final Assignment ...	1h ago
WebScraping_Revi...	1h ago

Inbox

What's new

Support

Reset lab

Markdown

Open in... Python 3 (ipykernel)

Historical Revenue

Year	Revenue (\$US Millions)
2005	500
2006	1000
2007	1500
2008	1000
2009	2500
2010	1800
2011	3500
2012	1800
2013	3500
2014	1500
2015	3500
2016	1800
2017	3500
2018	1800
2019	3000
2020	1000

1.10. About the Authors:

Joseph Santarcangelo has a PhD in Electrical Engineering, his research focused on using machine learning, signal processing, and computer vision to determine how videos impact human cognition. Joseph has been working for IBM since he completed his PhD.
Azim Hirjani

1.11. Change Log

Date (YYYY-MM-DD)	Version	Changed By	Change Description
-------------------	---------	------------	--------------------