

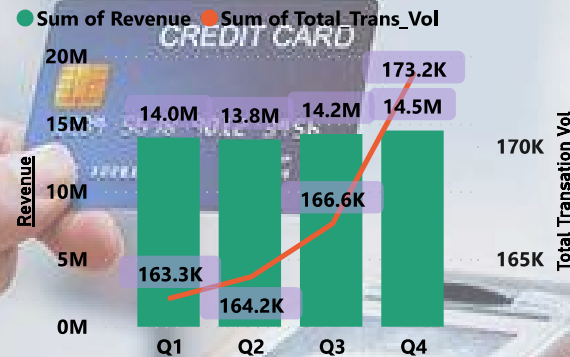
Credit Card Transaction Report

Revenue	Interest Earned	Transition Amount	Transition Count
57M	8.0M	46M	667K

Card_Category	Sum of Revenue	Sum of Total_Trans_Amt	Sum of Interest_Earned
Platinum	1135608	953314	161629
Gold	2533682	2091362	384755
Silver	5659109	4647596	821923
Blue	47188612	37840749	6614173
Total	56517011	45533021	7982480

Q4	Q3	Q2	Q1
806.45M	734.04M	715.38M	710.63M

TR Revenue and Total Trans Count



Week_Start_Date


All

F M

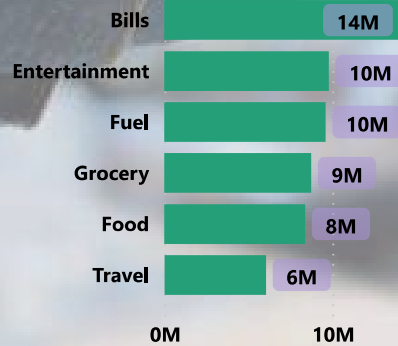
Gold Silver Blue Platinum

Low Income Medium Income High Income

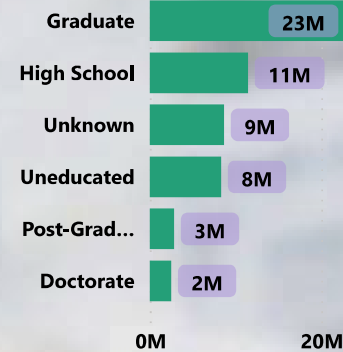
Revenue by Expenditure



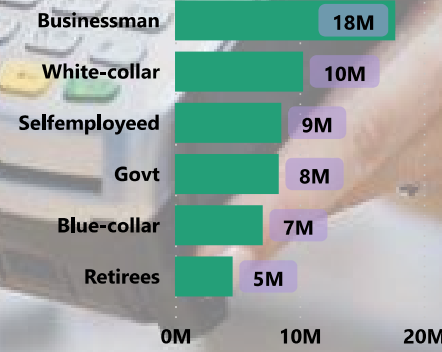
Revenue by Expenditure Type



Revenue by Education Level



Revenue by Customer Job



Revenue by Card Category

