

Superstore Overview

Total Sales	Total Profit	Total Quantity	Average Discount	Profit Margin
2.30M	286.40K	38K	0.16	0.12

Year

All

Segment

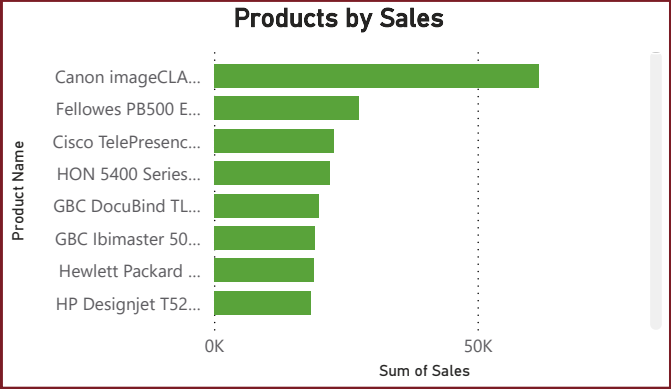
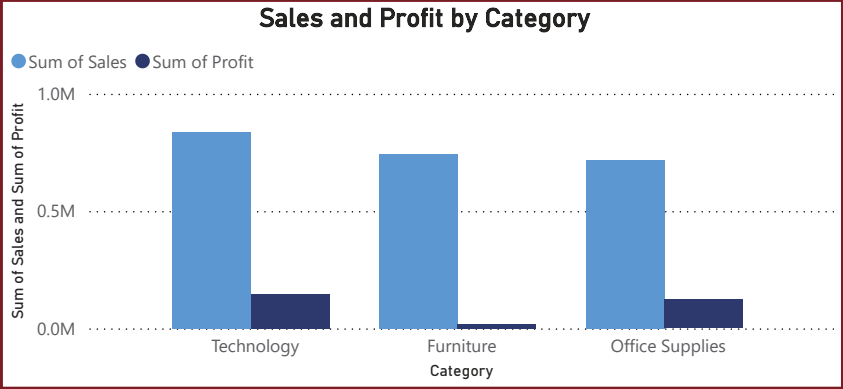
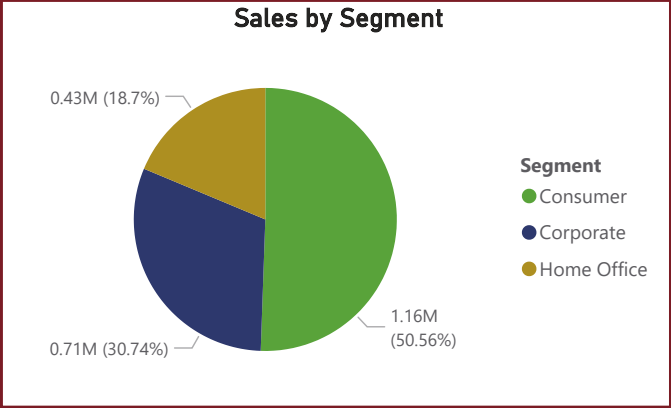
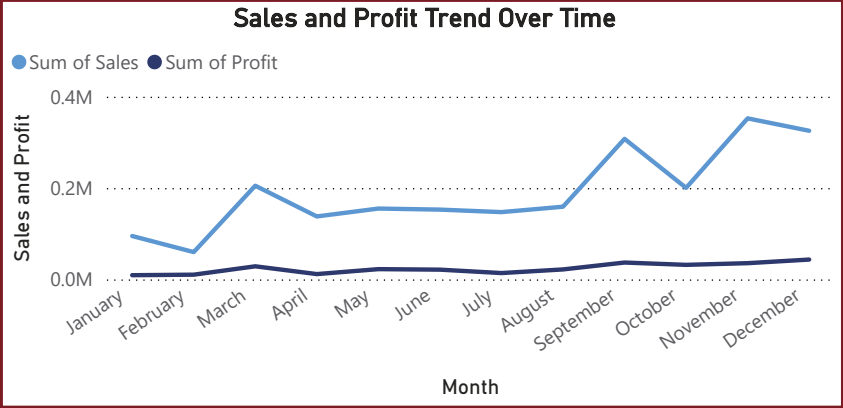
All

Category

All

Region

All



Product

Customer

Shipping

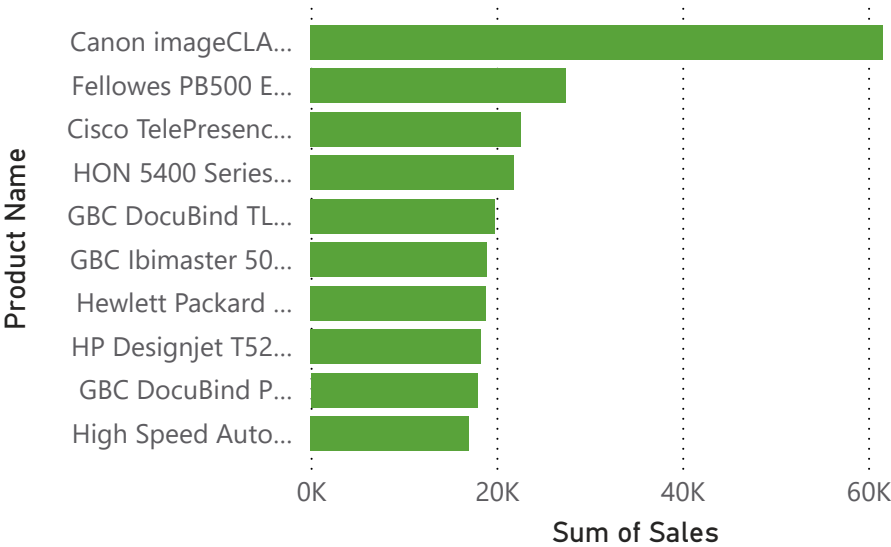
Product Performance



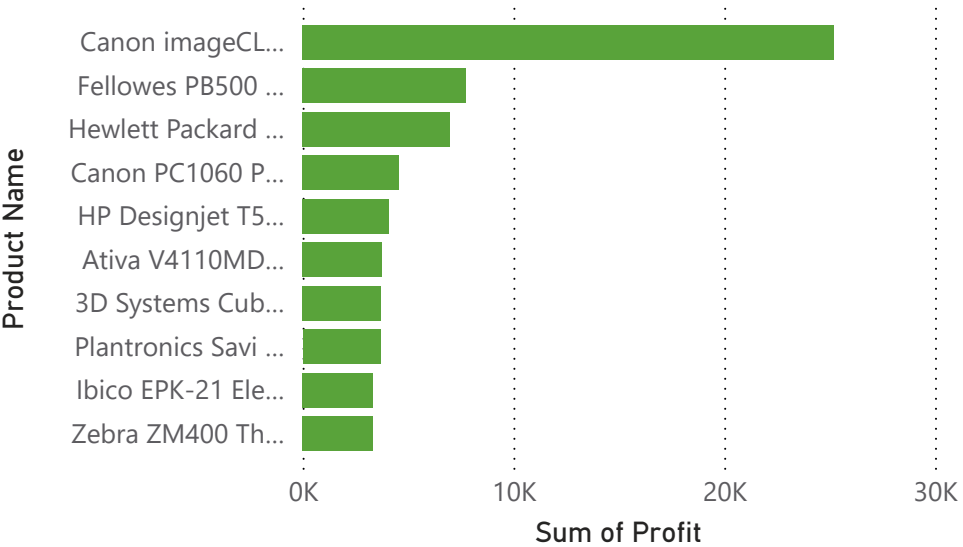
Category

- ☐ Furniture
- ☐ Office Supplies
- ☐ Technology

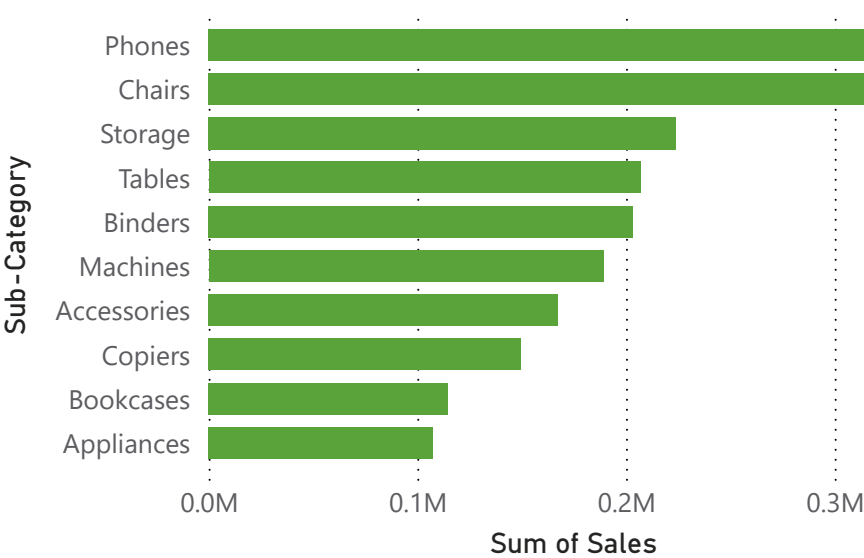
Top 10 Products by Sales



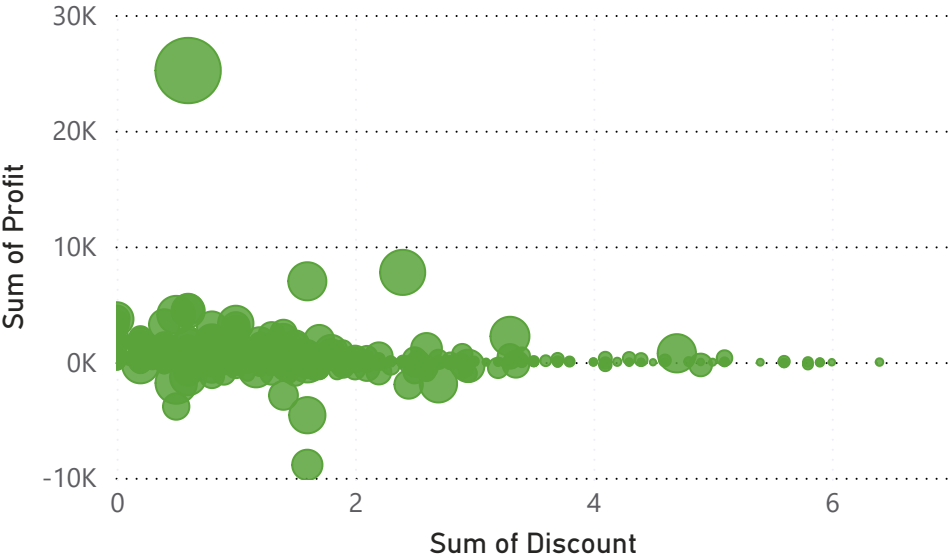
Top 10 Products by Profit



Sales by Sub-Category



Discount vs. Profit



Customer Insights



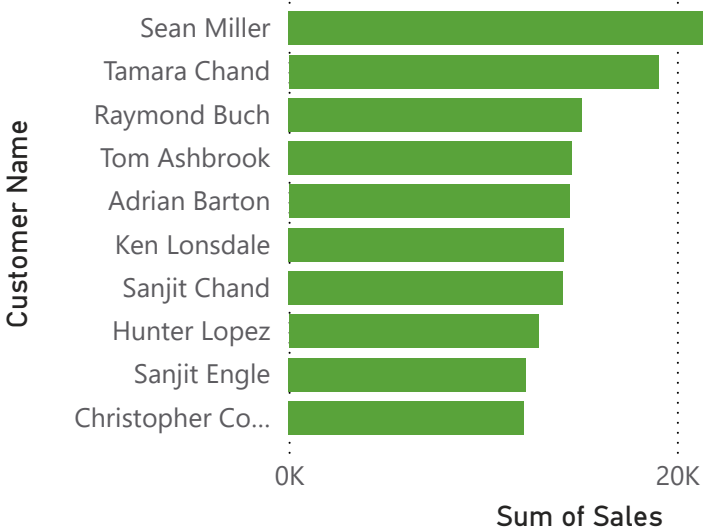
Region

- ☐ Central
- ☐ East
- ☐ South
- ☐ West

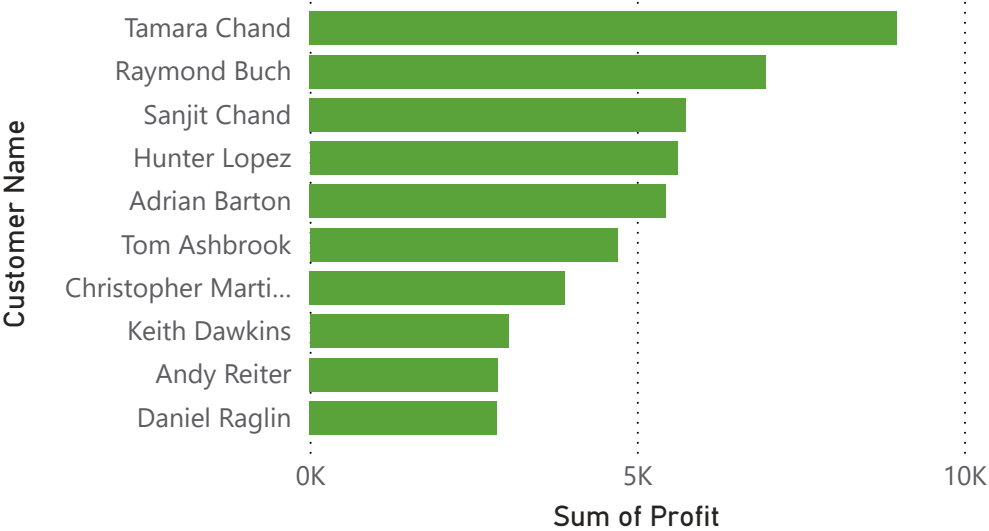
Customer Name

-
- ☐ Aaron Bergman
- ☐ Aaron Hawkins
- ☐ Aaron Smayling
- ☐ Adam Bellavance
- ☐ Adam Hart
- ☐ Adam Shillingsb...
- ☐ Adrian Barton
- ☐ Adrian Hane
- ☐ Adrian Shami

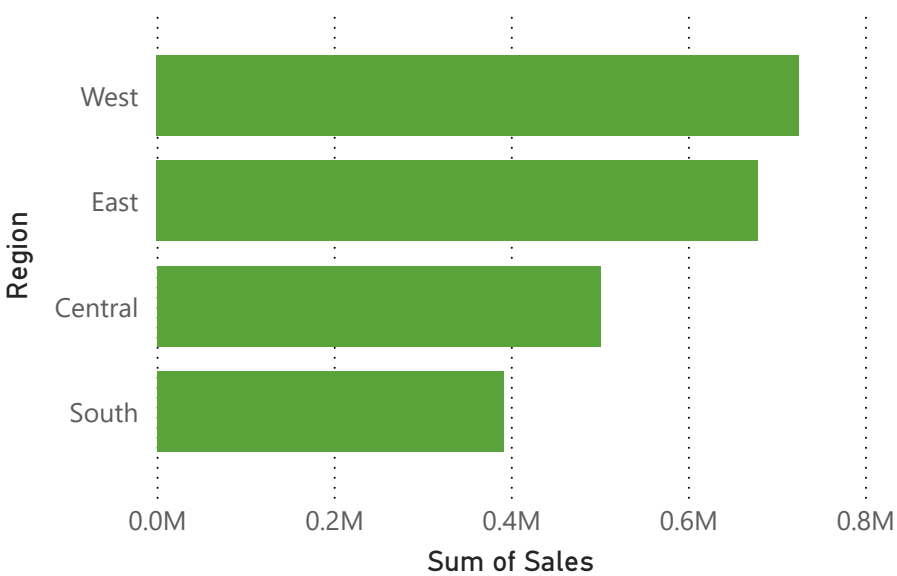
Top 10 Customers by Sales



Top 10 Customers by Profit



Sales by Region



Customer Name	Sum of Sales	Sum of Profit	Order Count
Tamara Chand	19,052.22	8,981.32	5
Raymond Buch	15,117.34	6,976.10	6
Sanjit Chand	14,142.33	5,757.41	9
Hunter Lopez	12,873.30	5,622.43	6
Adrian Barton	14,473.57	5,444.81	10
Tom Ashbrook	14,595.62	4,703.79	4
Christopher Martinez	8,954.02	3,899.89	4
Keith Dawkins	8,181.26	3,038.63	12
Andy Reiter	6,608.45	2,884.62	6
Daniel Raglin	8,350.87	2,869.08	8
Tom Boeckenhauer	9,133.99	2,798.37	7
Nathan Mautz	6,459.34	2,751.68	7
Sanjit Engle	11,200.44	2,650.60	11
Total	22,97,200.86	2,86,397.02	5009

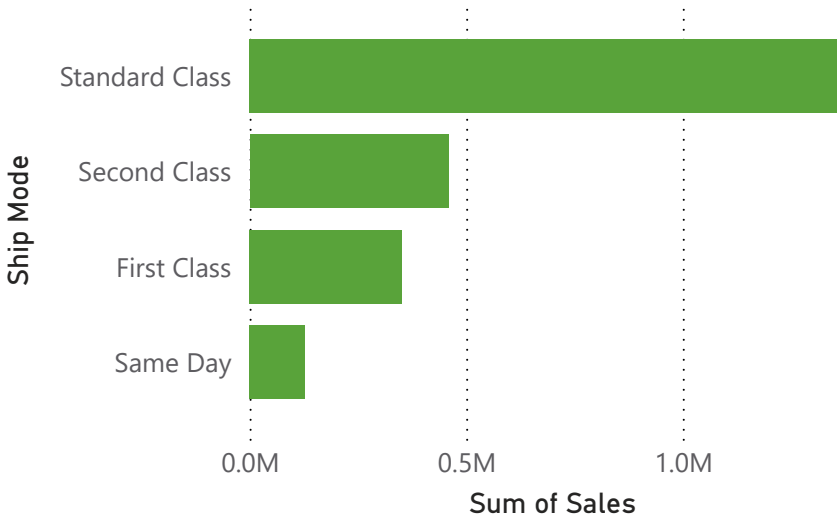
Shipping Analysis



Average Shipping Delay
(Days)

3.96

Sales by Ship Mode



Discount Impact on Profit



Ship Mode

- ☐ First Class
- ☐ Same Day
- ☐ Second Class
- ☐ Standard Class

Count of Shipping Delay (Days) by Order ID



⚠ This visual type is being retired soon. Contact your admin to upgrade.

Average of Shipping Delay (Days) by State and Region

