

Cucumber Report

07-Oct-2024, 1:44:35 am

Start : Oct 07, 1:43:31.797 am

End : Oct 07, 1:44:34.871 am

Duration : 1 m 3.074 s

Features

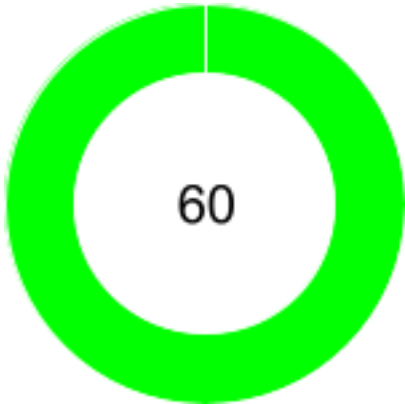
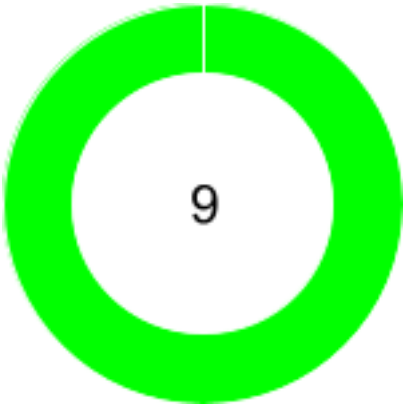
Scenarios

Steps


PASSED - 2
FAILED - 0
SKIPPED - 0

PASSED - 9
FAILED - 0
SKIPPED - 0

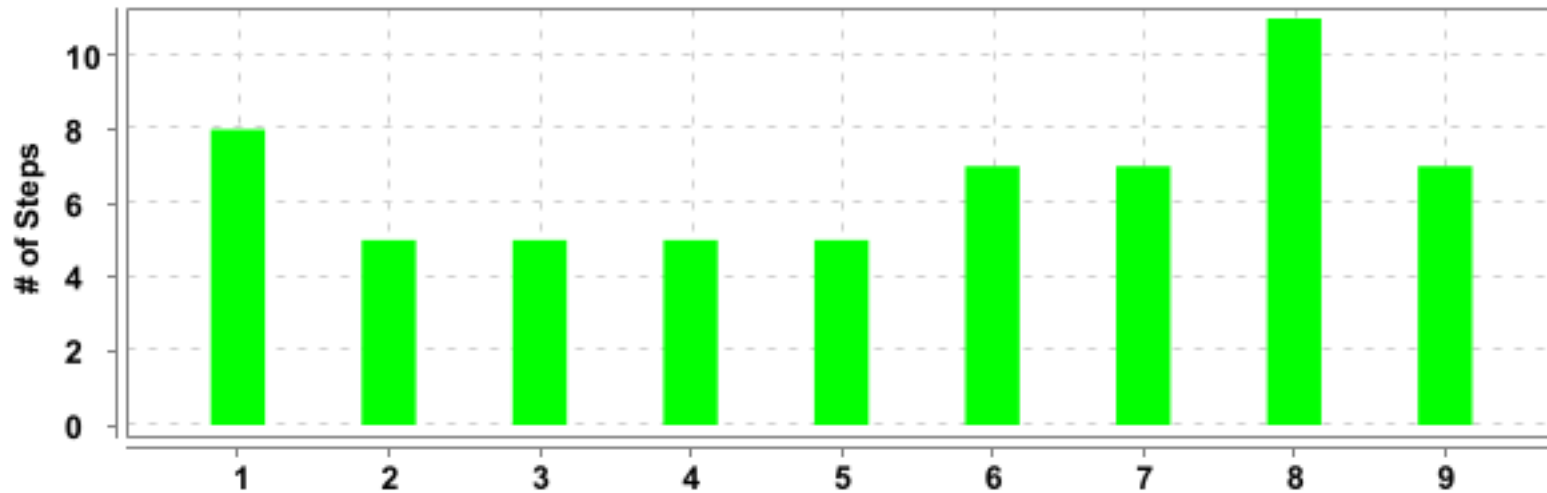
PASSED - 60
FAILED - 0
SKIPPED - 0



Feature		Scenario				Step			
Name	Duration	T	P	F	S	T	P	F	S
<u>TodoMVC Application with Negative Scenario</u>	30.298 s	4	4	0	0	23	23	0	0
<u>TodoMVC Application Positive Scenario</u>	32.768 s	5	5	0	0	37	37	0	0





#	Feature Name	T	P	F	S	Duration
1	<u>TodoMVC Application with Negative Scenario</u>	4	4	0	0	30.298 s
2	<u>TodoMVC Application Positive Scenario</u>	5	5	0	0	32.768 s

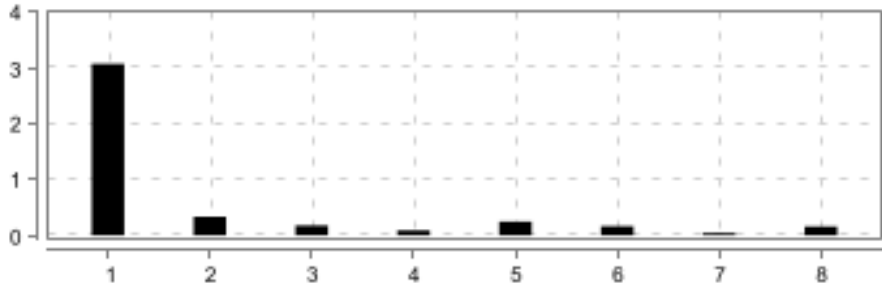



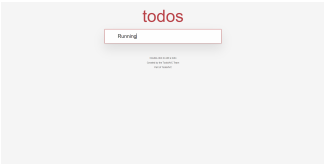

#	Feature Name	Scenario Name	T	P	F	S	Duration
1	<u>TodoMVC Application with Negative Scenario</u>	<u>Adding a duplicate Todo</u>	8	8	0	0	4.318 s
2	<u>TodoMVC Application with Negative Scenario</u>	<u>Check todo input field with special character and number</u>	5	5	0	0	2.018 s
3	<u>TodoMVC Application with Negative Scenario</u>	<u>Check todo input field accpet any number of characters</u>	5	5	0	0	2.168 s
4	<u>TodoMVC Application with Negative Scenario</u>	<u>Add an empty string</u>	5	5	0	0	21.768 s
5	<u>TodoMVC Application Positive Scenario</u>	<u>Adding a new todo</u>	5	5	0	0	2.356 s
6	<u>TodoMVC Application Positive Scenario</u>	<u>Marking a todo as completed</u>	7	7	0	0	2.368 s
7	<u>TodoMVC Application Positive Scenario</u>	<u>Deleting a todo</u>	7	7	0	0	22.501 s
8	<u>TodoMVC Application Positive Scenario</u>	<u>Adding multiple todo list</u>	11	11	0	0	2.928 s
9	<u>TodoMVC Application Positive Scenario</u>	<u>Completed button functionality</u>	7	7	0	0	2.588 s

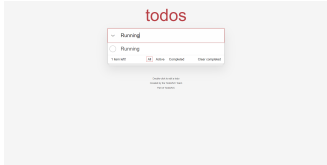

TodoMVC Application with Negative Scenario

PASSED	DURATION - 30.298 s	Scenarios Total - 4 Pass - 4 Fail - 0 Skip - 0		Steps Total - 23 Pass - 23 Fail - 0 Skip - 0	
/ 1:43:31.797 am // 1:44:02.095 am /					

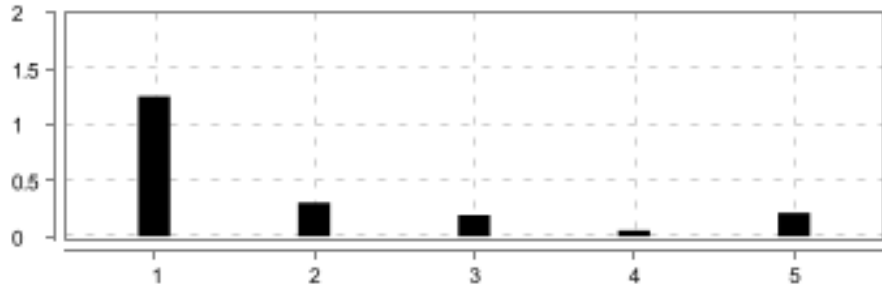

Adding a duplicate Todo

PASSED	DURATION - 4.318 s		Steps Total - 8 Pass - 8 Fail - 0 Skip - 0	
/ 1:43:31.801 am // 1:43:36.119 am /				
TodoMVC Application with Negative Scenario				

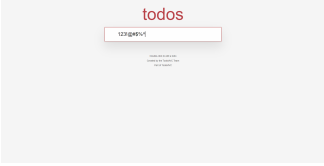

#	Step / Hook Details	Status	Duration
1	Given I am on the TodoMVC application	PASSED	3.075 s
2	When I enter "Running" in the todo input field	PASSED	0.336 s
	Passed Screenshot		
			
3	And I press enter key	PASSED	0.174 s
	Passed Screenshot		
			

#	Step / Hook Details	Status	Duration
4	Then I should see "Running" in the todo list	PASSED	0.088 s
5	When I enter "Running" in the todo input field	PASSED	0.246 s
	Passed Screenshot		
			
6	And I press enter key	PASSED	0.162 s
	Passed Screenshot		
			
7	Then I should see "Running" in the todo list	PASSED	0.040 s
8	And close the browser	PASSED	0.157 s

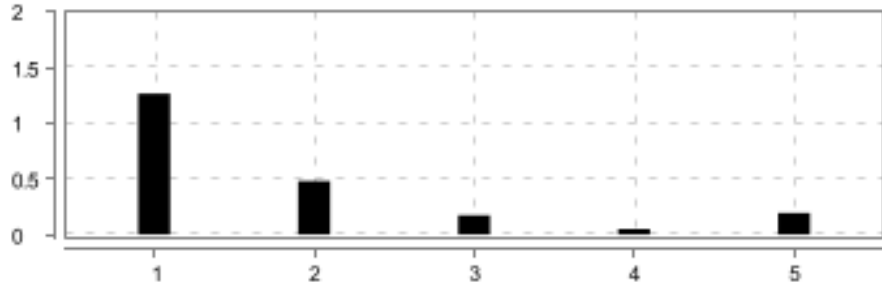

Check todo input field with special character and number

PASSED		DURATION - 2.018 s			Steps Total - 5 Pass - 5 Fail - 0 Skip - 0			
/ 1:43:36.130 am // 1:43:38.148 am /								
TodoMVC Application with Negative Scenario								

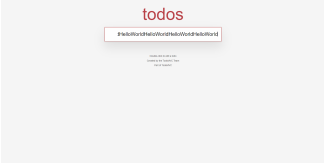

#	Step / Hook Details	Status	Duration
1	Given I am on the TodoMVC application	PASSED	1.255 s
2	When I enter "123!@#\$\$%^" in the todo input field	PASSED	0.303 s
	Passed Screenshot		

#	Step / Hook Details	Status	Duration
			
3	And I press enter key Passed Screenshot	PASSED	0.191 s
			
4	Then I should see "123!@#%^^" in the todo list	PASSED	0.052 s
5	And close the browser	PASSED	0.210 s

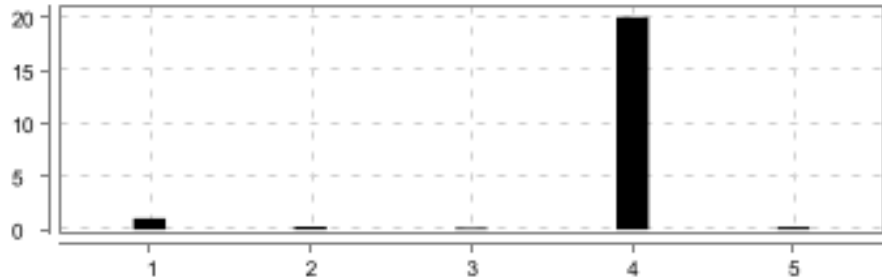

Check todo input field accpet any number of characters

PASSED		DURATION - 2.168 s			Steps Total - 5 Pass - 5 Fail - 0 Skip - 0	
/ 1:43:38.154 am // 1:43:40.322 am /						
TodoMVC Application with Negative Scenario						

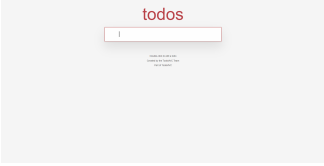
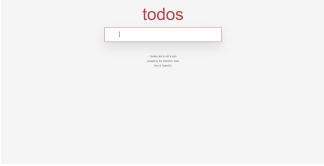
#	Step / Hook Details	Status	Duration
1	Given I am on the TodoMVC application	PASSED	1.267 s
2	When I enter "HelloWorldHelloWorldHelloWorldHelloWorldHelloWorldHelloWorldHelloWorldHelloWorldHelloWorld" in the todo input field Passed Screenshot	PASSED	0.480 s

#	Step / Hook Details	Status	Duration
			
3	And I press enter key Passed Screenshot	PASSED	0.173 s
			
4	Then I should see "HelloWorldHelloWorldHelloWorldHelloWorldHelloWorldHelloWorldHelloWorldHelloWorldHelloWorld" in the todo list	PASSED	0.049 s
5	And close the browser	PASSED	0.193 s



Add an empty string

PASSED		DURATION - 21.768 s			Steps Total - 5 Pass - 5 Fail - 0 Skip - 0	
/ 1:43:40.327 am // 1:44:02.095 am /						
TodoMVC Application with Negative Scenario						

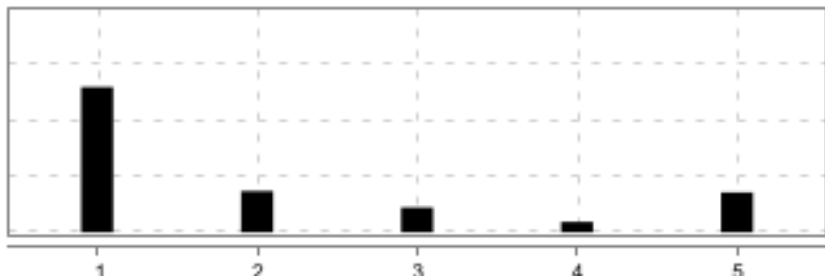

#	Step / Hook Details	Status	Duration
1	Given I am on the TodoMVC application	PASSED	1.059 s
2	When I enter " " in the todo input field Passed Screenshot	PASSED	0.283 s

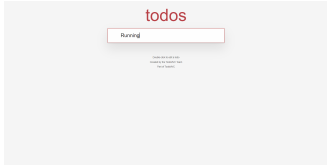
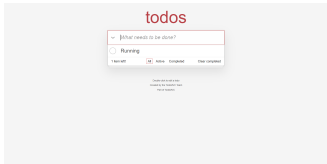
#	Step / Hook Details	Status	Duration
			
3	And I press enter key Passed Screenshot	PASSED	0.141 s
			
4	Then I should not see Completed button	PASSED	20.033 s
5	And close the browser	PASSED	0.246 s

TodoMVC Application Positive Scenario

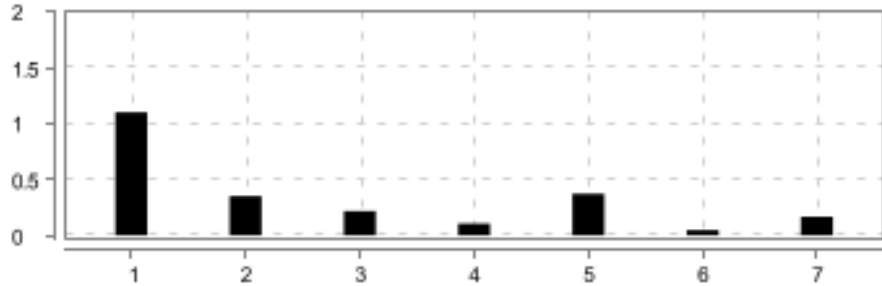

PASSED	DURATION - 32.768 s	Scenarios		Steps	
/ 1:44:02.103 am // 1:44:34.871 am /		Total - 5		Total - 37	
		Pass - 5		Pass - 37	
		Fail - 0		Fail - 0	
		Skip - 0		Skip - 0	

Adding a new todo

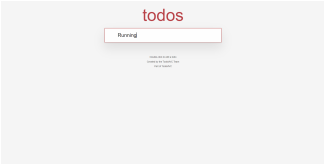


PASSED		DURATION - 2.356 s			Steps	
/ 1:44:02.104 am // 1:44:04.460 am /		Total - 5				
TodoMVC Application Positive Scenario		Pass - 5				
		Fail - 0				
		Skip - 0				

#	Step / Hook Details	Status	Duration
1	Given I am on the TodoMVC application	PASSED	1.301 s
2	When I enter "Running" in the todo input field	PASSED	0.371 s
	Passed Screenshot		
			
3	And I press enter key	PASSED	0.223 s
	Passed Screenshot		
			
4	Then I should see "Running" in the todo list	PASSED	0.095 s
5	And close the browser	PASSED	0.359 s

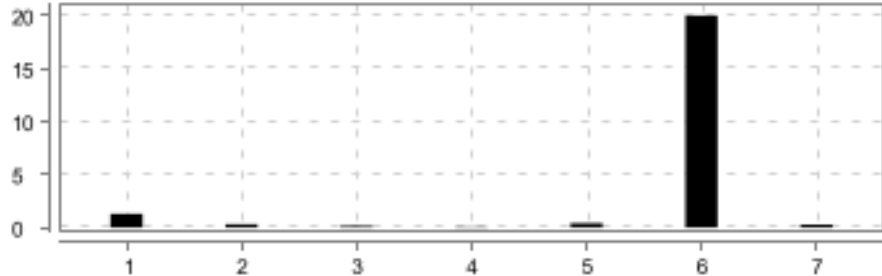

Marking a todo as completed

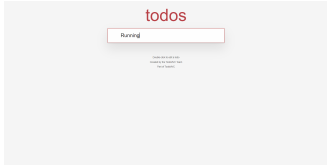

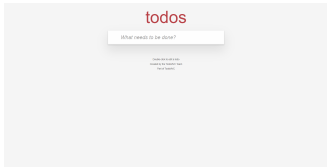
PASSED		DURATION - 2.368 s			<div>Steps</div> <div>Total - 7</div> <div>Pass - 7</div> <div>Fail - 0</div> <div>Skip - 0</div>	
/ 1:44:04.466 am // 1:44:06.834 am /						
TodoMVC Application Positive Scenario						

#	Step / Hook Details	Status	Duration
1	Given I am on the TodoMVC application	PASSED	1.103 s
2	When I enter "Running" in the todo input field	PASSED	0.351 s
	Passed Screenshot		

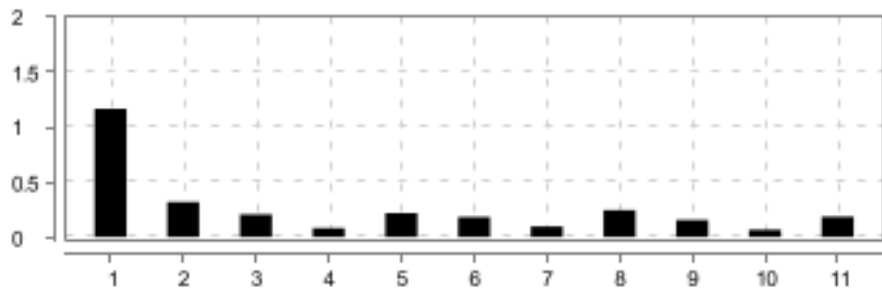

#	Step / Hook Details	Status	Duration
			
3	And I press enter key	PASSED	0.216 s
	Passed Screenshot		
			
4	Then I should see "Running" in the todo list	PASSED	0.105 s
5	When I click on the checkbox of "Running"	PASSED	0.372 s
	Passed Screenshot		
			
6	Then It should be marked as completed	PASSED	0.046 s
7	And close the browser	PASSED	0.167 s

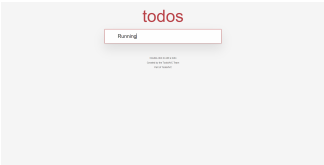


Deleting a todo

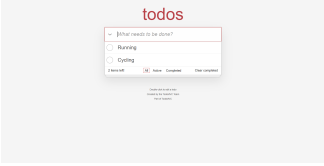

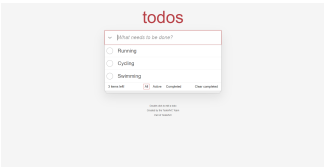
PASSED	DURATION - 22.501 s		Steps Total - 7 Pass - 7 Fail - 0 Skip - 0	
/ 1:44:06.841 am // 1:44:29.342 am /				
TodoMVC Application Positive Scenario				

#	Step / Hook Details	Status	Duration
1	Given I am on the TodoMVC application	PASSED	1.279 s
2	When I enter "Running" in the todo input field	PASSED	0.306 s
	Passed Screenshot		
			
3	And I press enter key	PASSED	0.165 s
	Passed Screenshot		
			
4	Then I should see "Running" in the todo list	PASSED	0.055 s
5	When I click the delete button of "Running"	PASSED	0.414 s
	Passed Screenshot		
			
6	Then I should not see Completed button	PASSED	20.010 s
7	And close the browser	PASSED	0.265 s

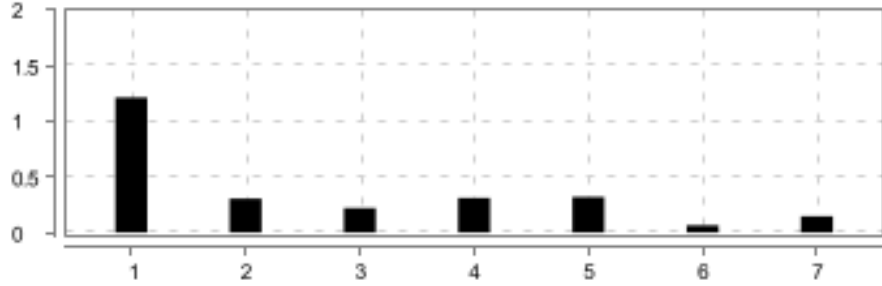

Adding multiple todo list

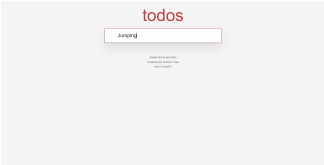
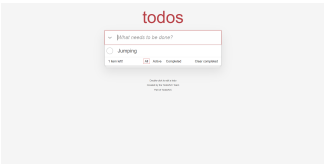


<div>PASSED</div>	<div>DURATION - 2.928 s</div>	<div></div>	<div>Steps</div> <div>Total - 11</div> <div>Pass - 11</div> <div>Fail - 0</div> <div>Skip - 0</div>	<div></div>
<div>/ 1:44:29.348 am // 1:44:32.276 am /</div>				
<div>TodoMVC Application Positive Scenario</div>				

#	Step / Hook Details	Status	Duration
1	Given I am on the TodoMVC application	PASSED	1.165 s
2	When I enter "Running" in the todo input field	PASSED	0.318 s
	Passed Screenshot 		
3	And I press enter key	PASSED	0.206 s
	Passed Screenshot 		
4	Then I should see "Running" in the todo list	PASSED	0.081 s
5	When I enter "Cycling" in the todo input field	PASSED	0.218 s
	Passed Screenshot 		
6	And I press enter key	PASSED	0.182 s
	Passed Screenshot		

#	Step / Hook Details	Status	Duration
			
7	Then I should see "Cycling" in the todo list	PASSED	0.096 s
8	When I enter "Swimming" in the todo input field	PASSED	0.245 s
	Passed Screenshot		
			
9	And I press enter key	PASSED	0.155 s
	Passed Screenshot		
			
10	Then I should see "Swimming" in the todo list	PASSED	0.067 s
11	And close the browser	PASSED	0.185 s

Completed button functionality

PASSED		DURATION - 2.588 s			<div>Steps</div> <div>Total - 7</div> <div>Pass - 7</div> <div>Fail - 0</div> <div>Skip - 0</div>	
/ 1:44:32.283 am // 1:44:34.871 am /						
TodoMVC Application Positive Scenario						

#	Step / Hook Details	Status	Duration
1	Given I am on the TodoMVC application	PASSED	1.213 s
2	When I enter "Jumping" in the todo input field	PASSED	0.306 s
	Passed Screenshot		
			
3	And I press enter key	PASSED	0.219 s
	Passed Screenshot		
			
4	Then I click on the checkbox of "Jumping"	PASSED	0.312 s
	Passed Screenshot		
			
5	When I click on Completed button	PASSED	0.320 s
	Passed Screenshot		
			
6	Then I should see "Jumping" in the todo list	PASSED	0.066 s
7	And close the browser	PASSED	0.147 s