

Credit Card Transaction Report

Total Revenue

56.5M

Transaction Amount

45.5M

Transaction Count

667.2K

Total Interest

8.0M

Card_Category	Sum of Revenue	Sum of Annual_Fees	Sum of Interest_Earned
Blue	4,71,88,611.62	2733690	66,14,172.62
Gold	25,33,682.16	57565	3,84,755.16
Platinum	11,35,608.05	20665	1,61,629.05
Silver	56,59,108.98	189590	8,21,922.98
Total	5,65,17,010.81	3001510	79,82,479.81

Q4

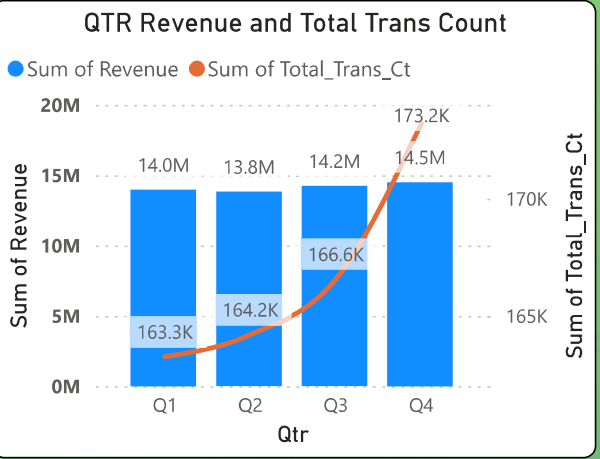
Q3

Q2

Q1

Week Start Date

All



F

M

Low

Med

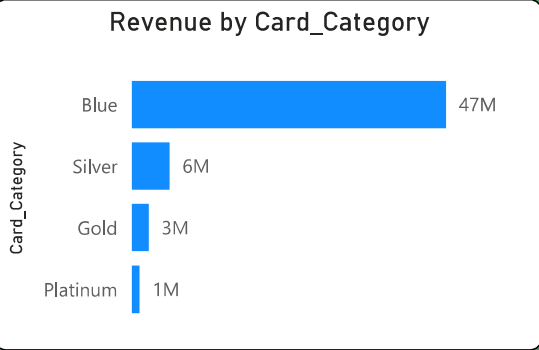
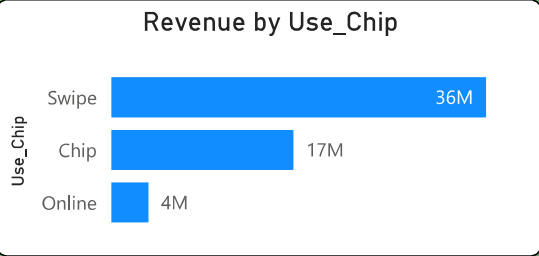
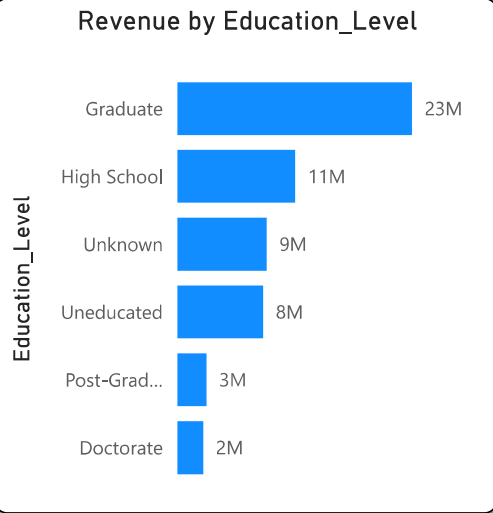
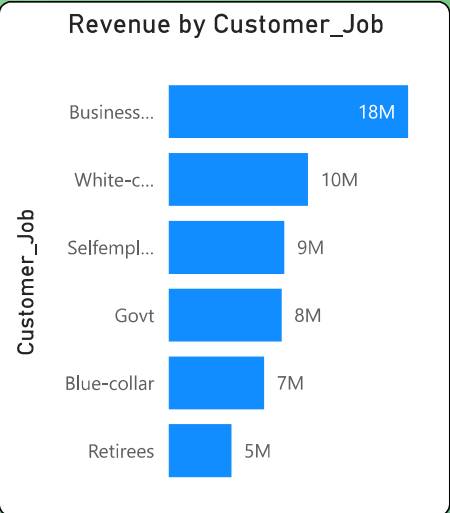
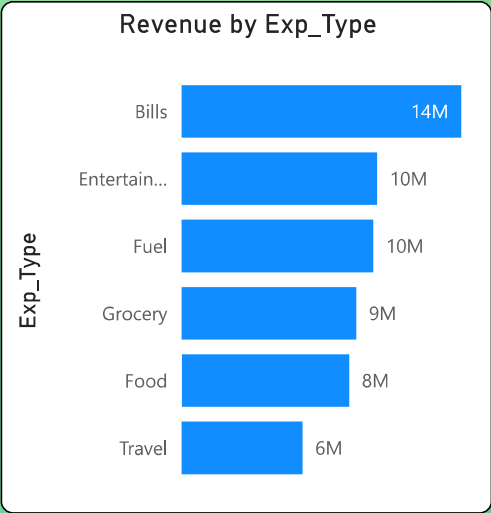
High

Gold

Silver

Blue

Platinum



Credit Card Customer Report

Total Revenue

56.5M

Total Interest

8.0M

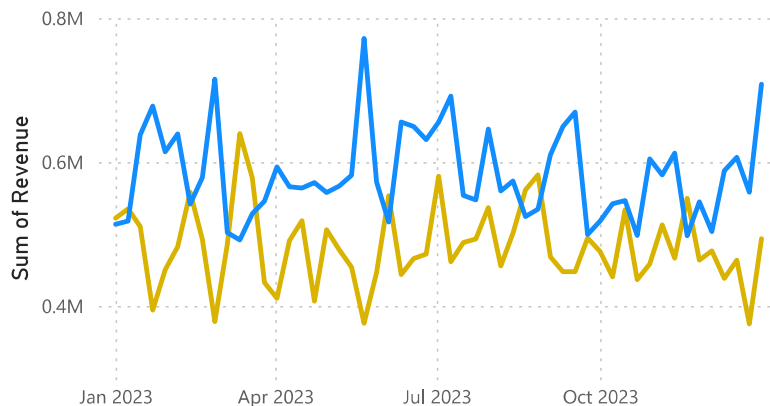
Total Income

587.6M

CSS

3.2

Sum of Revenue by Year, Quarter, Month, Day and Gender



Q4

Q3

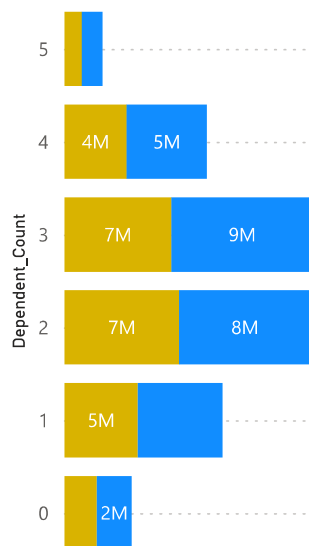
Q2

Q1

Week Start Date

All

Dependent Count



M

31M

F

26M

Gold

Silver

Blue

Platin...

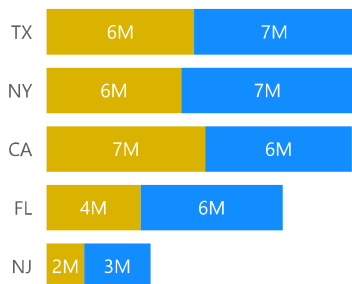
Low

Med

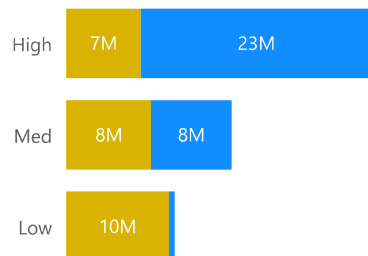
High

Customer_Job	Sum of Revenue	Sum of Total_Trans_Amt	Sum of Income
Businessman	1,76,97,472.01	14538883	190350431
White-collar	1,02,83,123.92	8359688	105618475
Selfemployed	85,42,826.40	6640301	77659931
Govt	83,35,533.84	6701573	90834727
Blue-collar	70,40,606.42	5602930	73516911
Retirees	46,17,448.22	3689646	49619308
Total	5,65,17,010.81	45533021	587599783

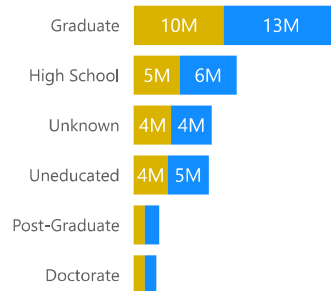
Top 5 State



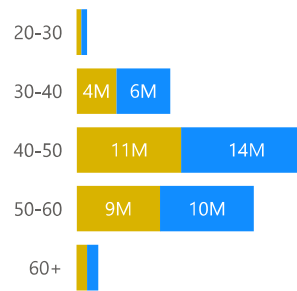
Salary Group



Income Group



Age Group



Marital Status

