

Credit Card Customer Report

Total Transaction

\$44.52M

Total Revenue

\$55.32M

Average Age

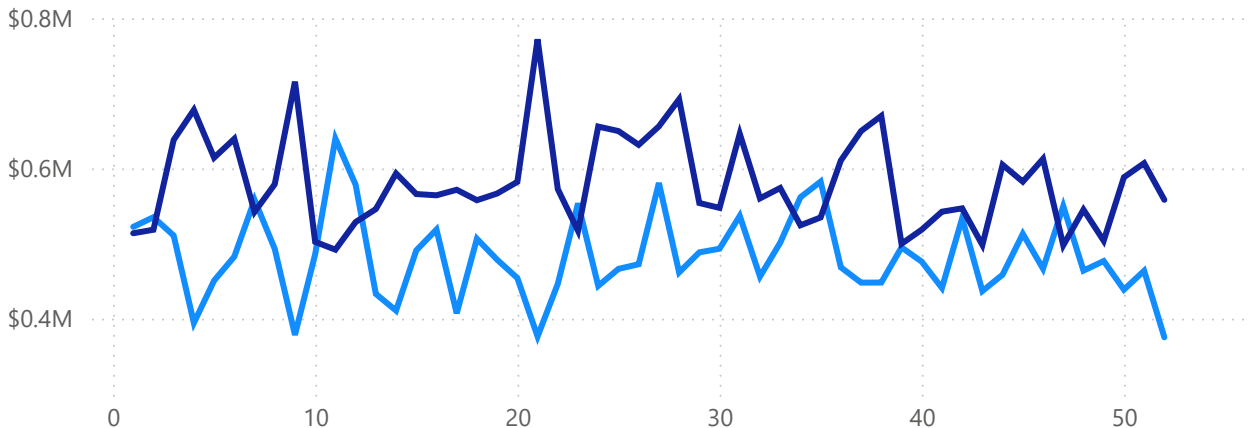
46

Satisfaction Level

3.19

Weekly Revenue by Gender

gender ● F ● M



60+

40-50

30-40

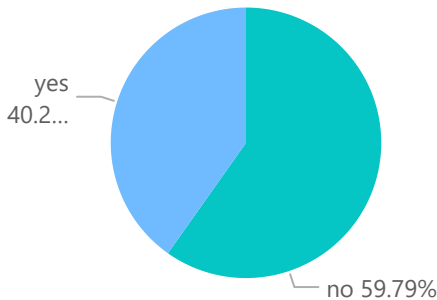
50-60

20-30

Week

All

Car Owner



Low

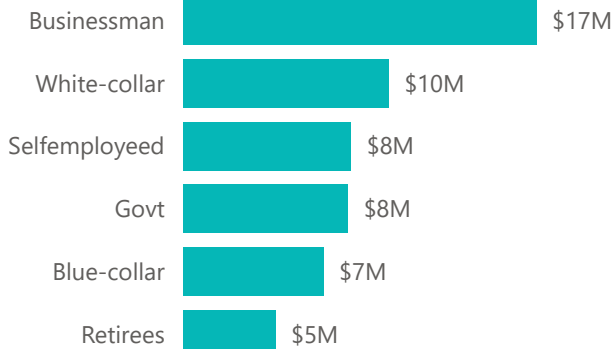
Medium

High

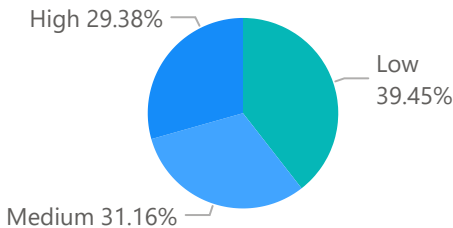
F

M

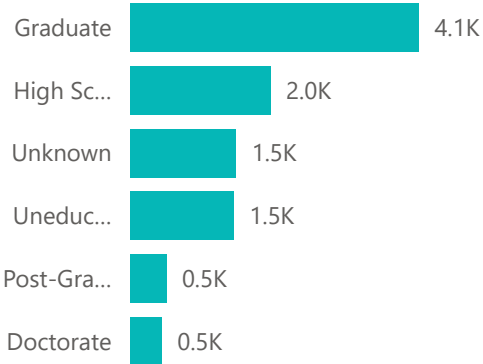
Job Catagory



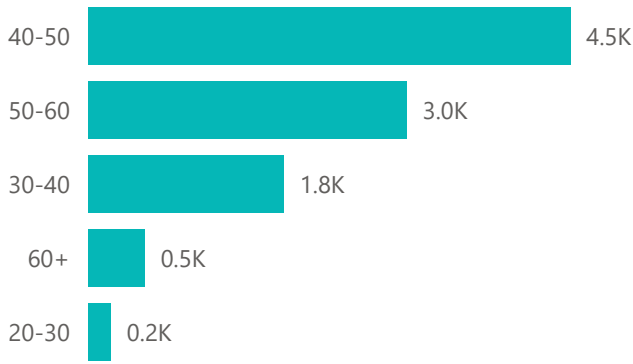
Income Catagory



Educational Catagory



Age Catagory



Customer Job Sum of Revenue Sum of Transaction Sum of Interest

Customer Job	Sum of Revenue	Sum of Transaction	Sum of Interest
Businessman	\$1,73,87,832.31	\$1,42,85,412.00	\$25,39,390.31
White-collar	\$1,01,14,655.93	\$82,21,742.00	\$14,41,073.93
Govt	\$81,11,701.37	\$65,07,875.00	\$11,60,016.37
Selfemployeed	\$82,61,757.81	\$63,95,026.00	\$11,19,741.81
Blue-collar	\$69,04,278.57	\$54,88,838.00	\$9,52,800.57
Retirees	\$45,35,184.24	\$36,23,120.00	\$6,30,359.24
Total	\$5,53,15,410.23	\$4,45,22,013.00	\$78,43,382.23