


Credit Card Transaction Report



Weekly Start Date

All

Revenue

57M

Amount

46M

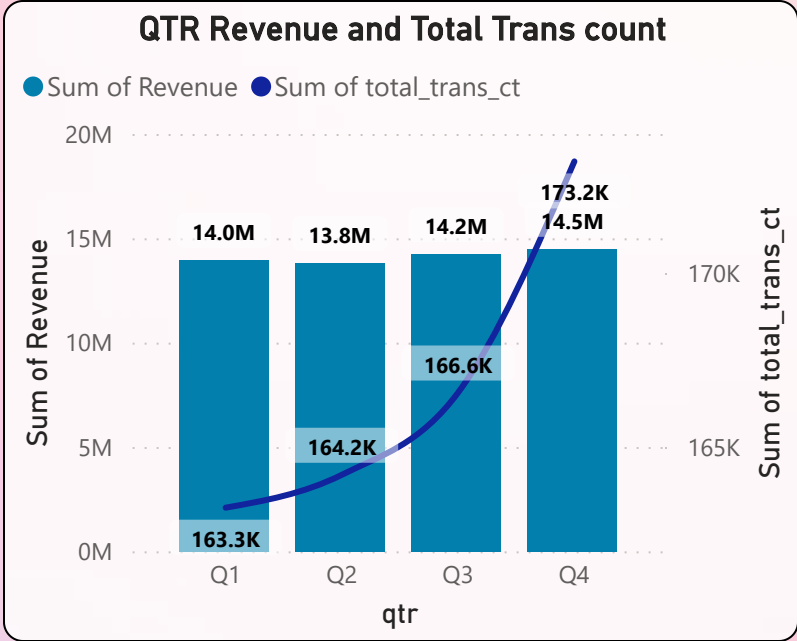
Total Interest

8M

Count

667K

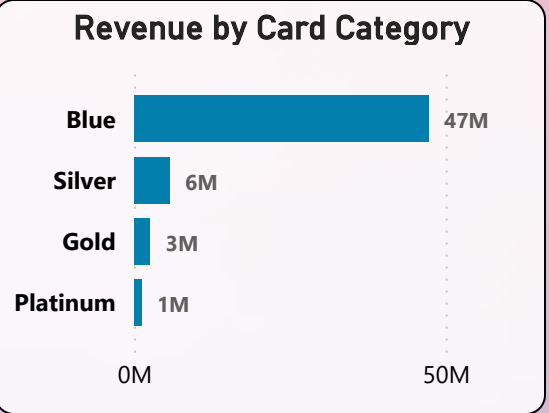
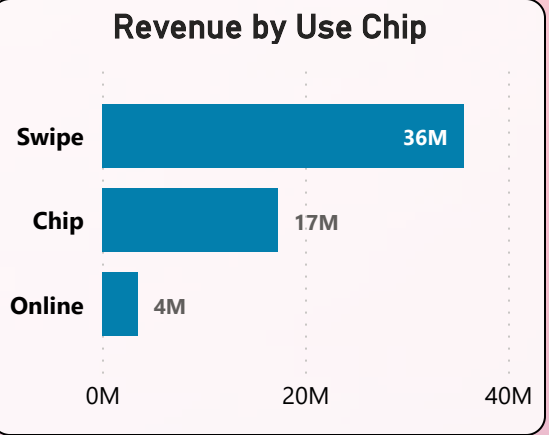
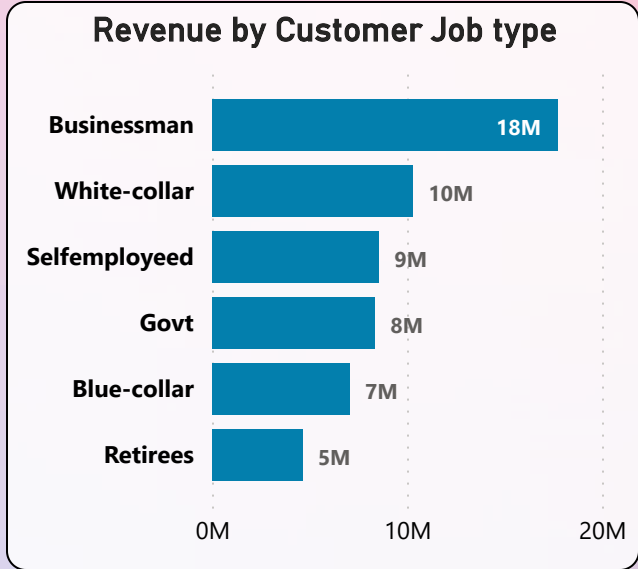
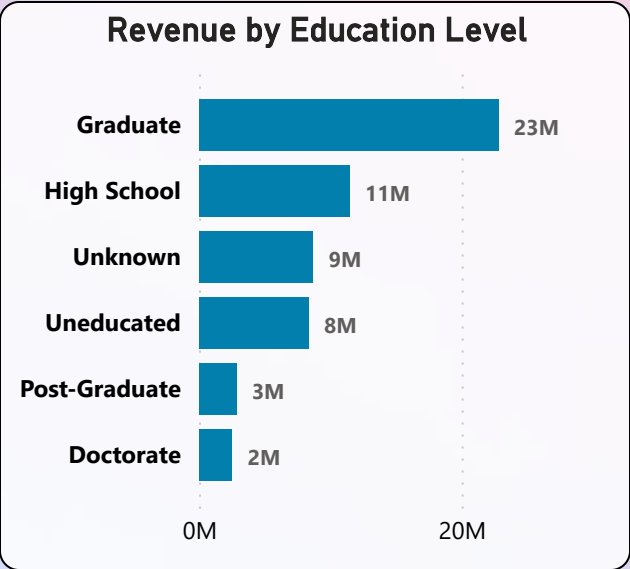
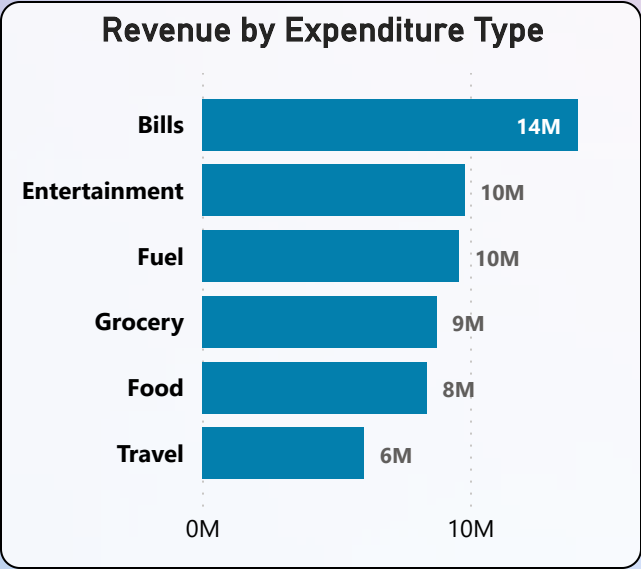
card_category	Sum of Revenue	Sum of interest_earned	Sum of annual_fees
Blue	4,71,88,611.62	66,14,172.62	2733690
Gold	25,33,682.16	3,84,755.16	57565
Platinum	11,35,608.05	1,61,629.05	20665
Silver	56,59,108.98	8,21,922.98	189590
Total	5,65,17,010.81	79,82,479.81	3001510



F M

Low Med High

Gold Silver Blue Platinum



Credit Card Customer Report

Revenue

57M

Total Interest

7.98M

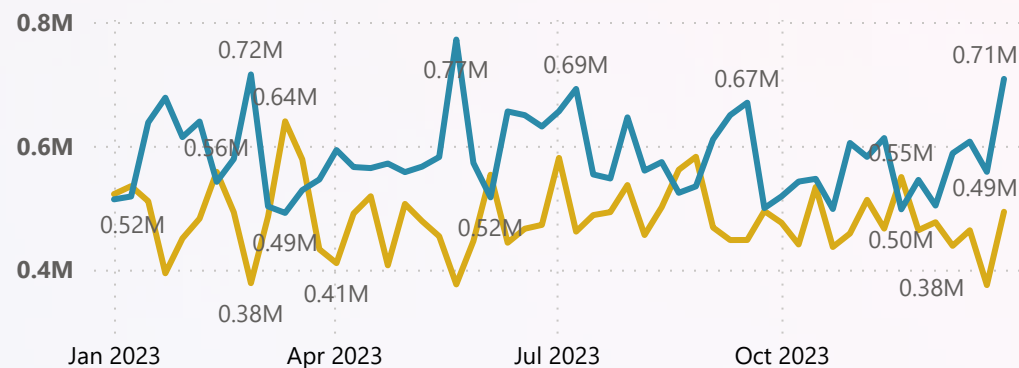
Income

588M

CSS

3.19

Revenue v/s Gender



Q4

Q3

Q2

Q1

Weekly Start Date

All



Low

Med

High

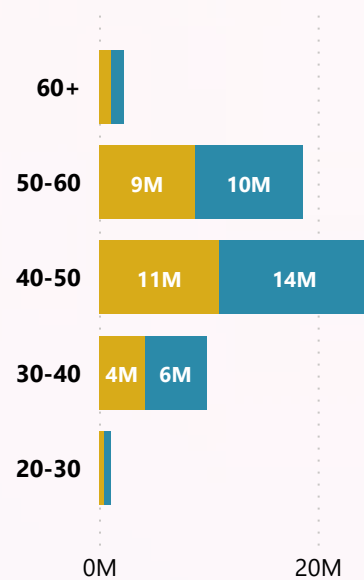
Gold

Silver

Blue

Platinum

Age Group

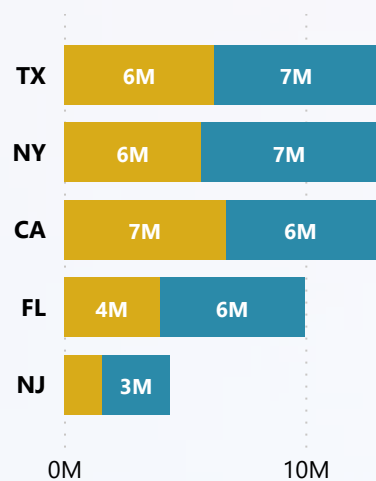


M

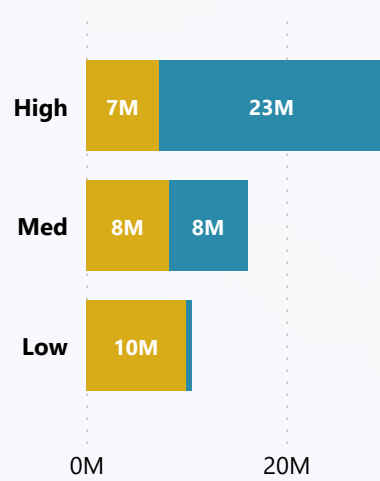
F

customer_job	Sum of Revenue	Sum of interest_earned	Sum of income
Blue-collar	70,40,606.42	9,67,751.42	73516911
Businessman	1,76,97,472.01	25,84,604.01	190350431
Govt	83,35,533.84	11,82,230.84	90834727
Retirees	46,17,448.22	6,41,692.22	49619308
Selfemployed	85,42,826.40	11,41,510.40	77659931
White-collar	1,02,83,123.92	14,64,690.92	105618475
Total	5,65,17,010.81	79,82,479.81	587599783

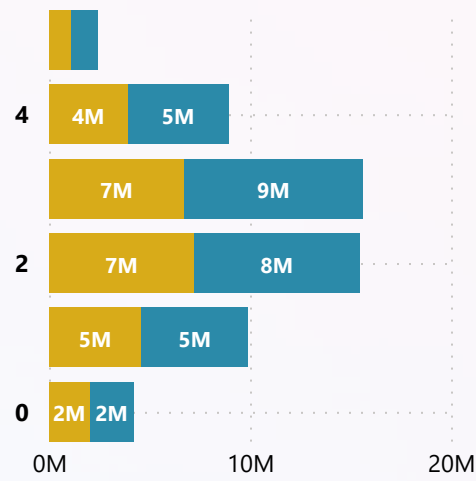
Top 5 States



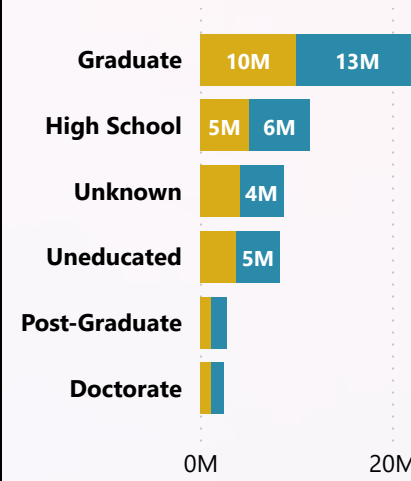
Income Group



Dependent Count



Education Level



Marital Status

