

# HR ANALYTICS DASHBOARD

Education

All

Employee Count

1470

Attrition Count

237

Attrition Rate

16.12%


Active Employees

1233

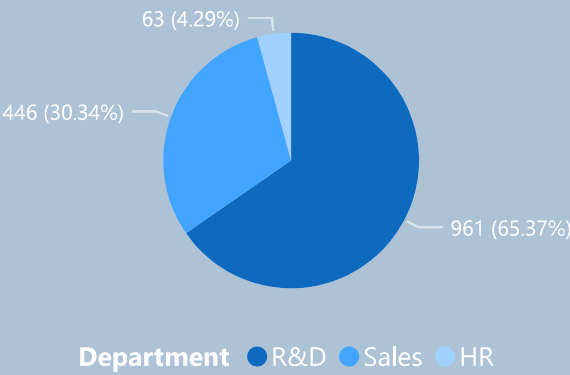
Avg age

37

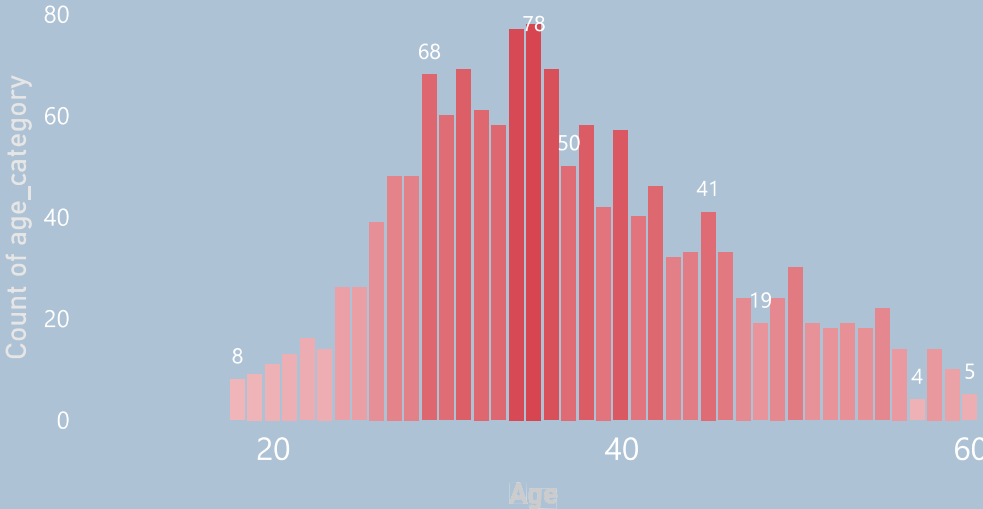
Count of Attrition by Gender



Department wise Attrition



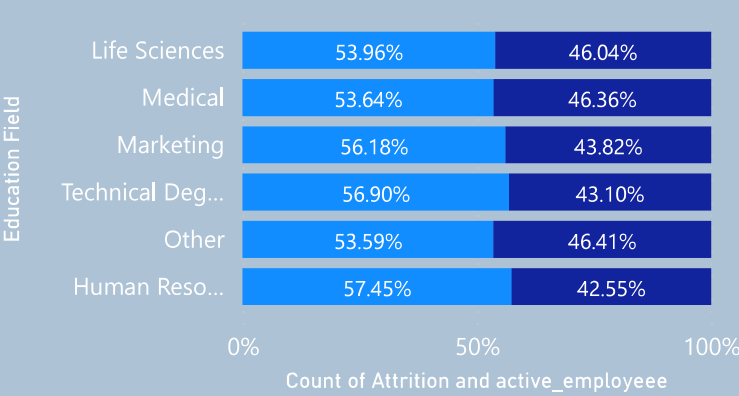
Count of age\_category by Age



Job Satisfaction Rating

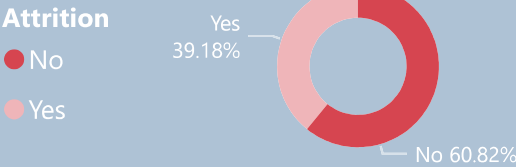
Job Role	1	2	3	4	Total
Healthcare Representative	81	60	137	135	413
Human Resources	32	49	42	40	163
Laboratory Technician	179	154	234	252	819
Manager	66	67	83	110	326
Manufacturing Director	83	103	153	123	462
Research Director	47	48	85	68	248
Research Scientist	173	169	282	301	925
Sales Executive	216	168	281	354	1019
Total	915	883	1382	1456	4636

Education wise Attrition



Attrition Rate by Gender for different Age Group

Under 25



Middle age



Above 50

