

# Credit Card Customer Report

55.3M

Total Revenue

576M

Total Income

7.8M

Total Interest

3.2

CS Score

Week

All

Q4

Q3

Q2

Q1

## Personal Loan By Gender

F

5.9K

M

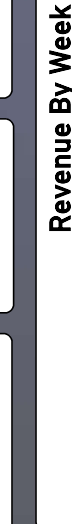
4.2K

M

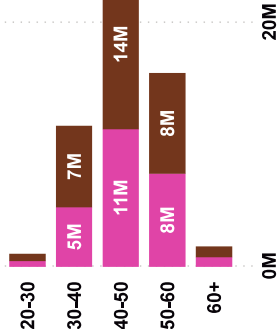
30M

F

25M



## Revenue by Age Group

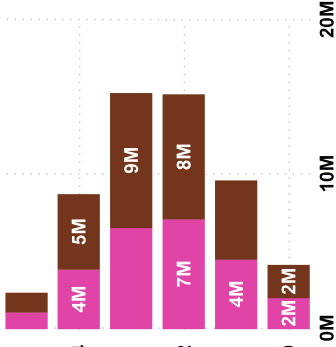


Customer_Job	Sum of Revenue	Sum of Income
Blue-collar	69,04,278.57	72262158
Businessman	1,73,87,832.31	186959919
Govt	81,11,701.37	88773989
Retirees	45,35,184.24	48675030
Selfemployed	82,61,757.81	75313288
White-collar	1,01,14,655.93	103930055
Total	5,53,15,410.23	575914439

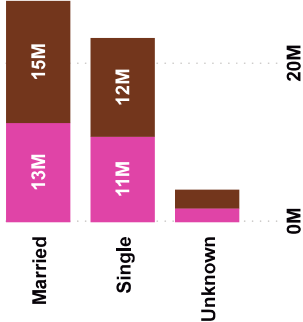
## Revenue by Income Group



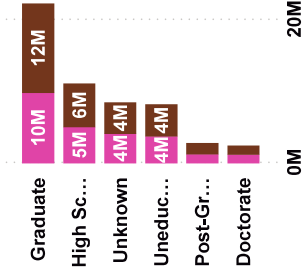
## Revenue by Dependent



## Revenue by Marital Status



## Revenue by Education Level



## Top 5 States

