

# HR ANALYTICS DASHBOARD

Select all

Human  
Resources

Research &  
Development

Sales

Count Of Employee

1470

Attrition

237

Attrition Rate

16.12...

Avg Age

37

Avg Salary

6.5K

Avg Years

7.0

Attrition by Age

Male

140

Female

79

Attrition by Age

Single

113

Married

74

Relation between  
Overtime and Age

25-35 554

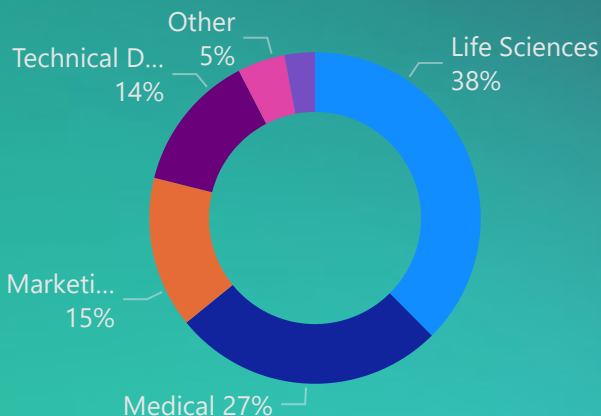
35-45 505

45-55 245

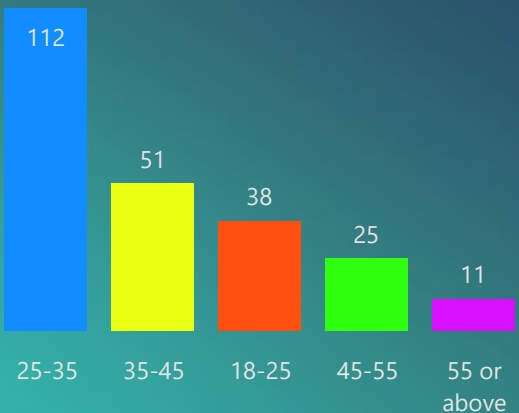
18-25 97

55 or a... 69

Attrition by Education



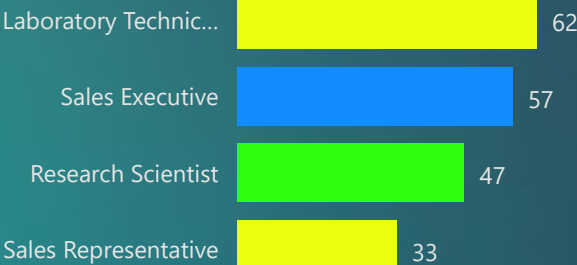
Attrition by Age




JobRole

	1	2	3	4	Total
⊕ Laboratory Technician	20	8	21	13	62
⊕ Sales Executive	16	9	18	14	57
⊕ Research Scientist	13	10	15	9	47
⊕ Sales Representative	7	10	9	7	33
⊕ Human Resources	5	2	3	2	12
⊕ Manufacturing Director	2	2	4	2	10
⊕ Healthcare Representative	2	2	1	4	9
⊕ Manager	1	2	1	1	5
⊕ Research Director	0	1	1	0	2
Total	66	46	73	52	237


Attrition By Job Role



Buisness Travel By  
Departments



Attrition By Salary Slab



Attrition By Year At Company

