

SALES DASHBOARD

Year

2019

2020

2021

Region

Select all

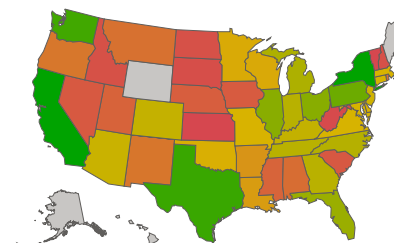
Central

East

South

West

Net Sales by State



\$10,01,125
Total Net Sales
\$5,64,680
Total Net Sales Prv Year

80.22

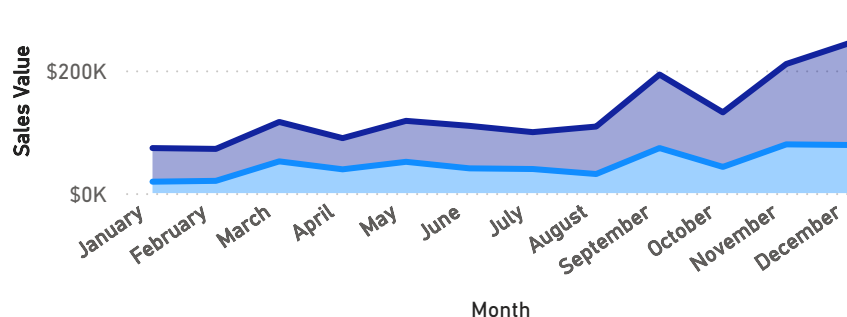
Avg Order Value

12K

Order Quantity

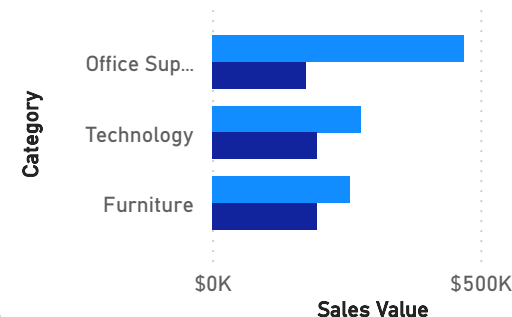
Sales Revenue Distribution Monthwise

Net Sales Prv Year Net Sales Curr. Year



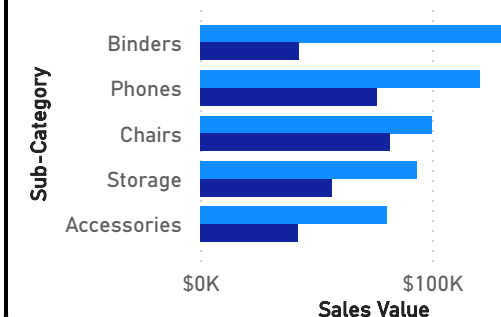
Sales by Category

Net Sales Curr. Year Net Sales Prv Year

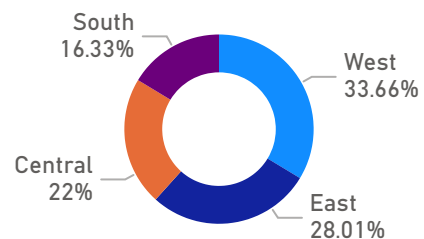


Sales by Sub-Category

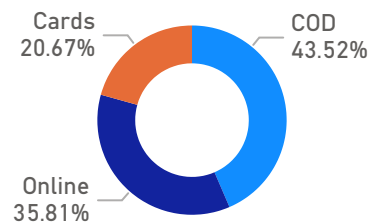
Net Sales Curr. Year Net Sales Prv Year



Sales by Region

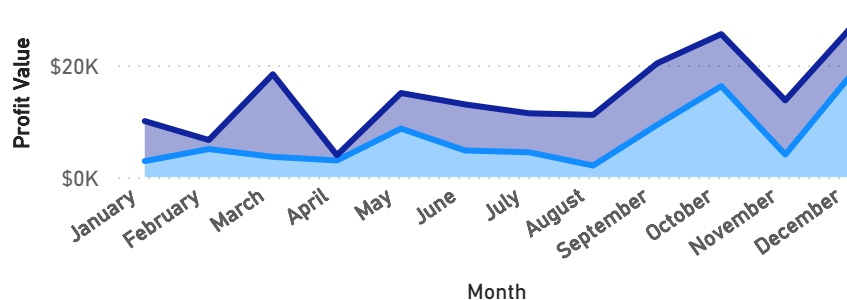


Sales by Payment Mode



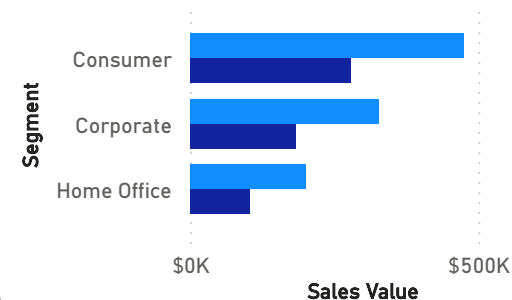
Profit distribution Monthwise

Profit Prv Year Profit Curr. Year



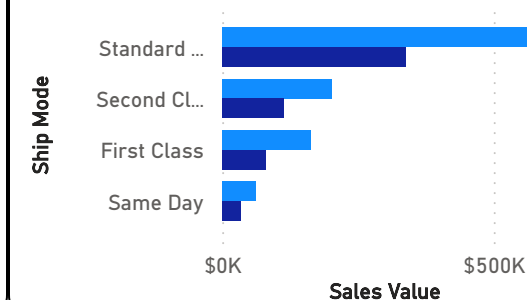
Sales by Segment

Net Sales Curr. Year Net Sales Prv Year



Sales by Ship Mode

Net Sales Curr. Year Net Sales Prv Year



Forecast for 15 days - Net Sales

