

Years

2019

2020

Quarter

QTR 1

QTR 2

QTR 3

QTR 4

Rank

Store 1

Store 2

Store 3

127.41M

Total Revenue

39.04K

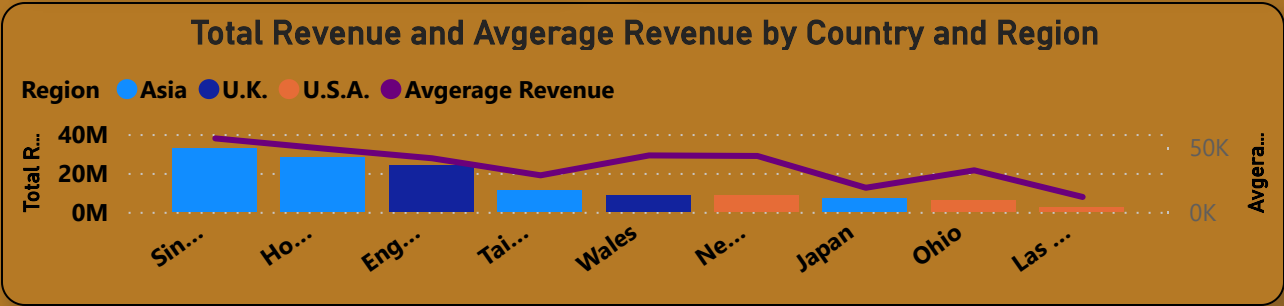
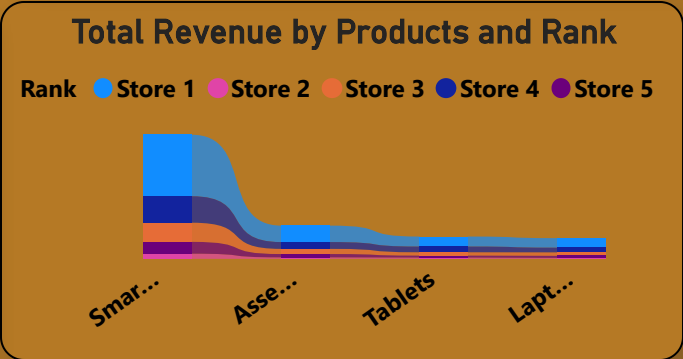
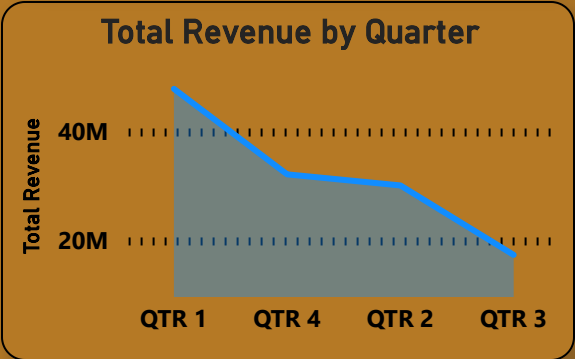
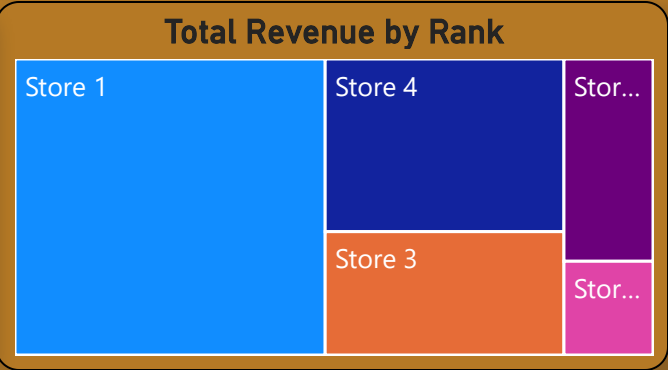
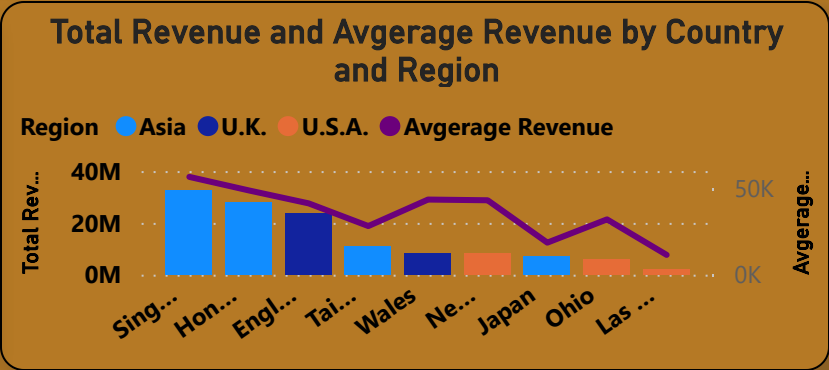
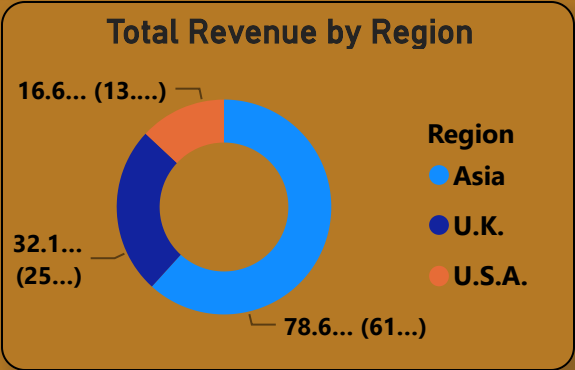
Avgerage Revenue

3264

Total Country

3264

Total Transaction



Sales Reps	Total Transaction	Total Revenue	Avgerage P
Aaron C.	192	2,163,330.71	11
Andrew T.	192	20,920,686.97	108
Bryan K.	192	8,273,187.89	43
Claire P.	192	6,930,946.28	36
Dennis C.	192	8,649,488.06	45
Edson L.	192	3,453,300.71	17
Emma J.	192	2,200,990.77	11
George C.	192	6,147,842.04	32
Jansen B.	192	13,743,773.06	71
Jason W.	192	8,313,976.45	43
Louis N.	192	19,008,610.84	99
Michelle L.	192	3,384,749.78	17
Simon W.	192	3,112,132.04	16
Toshia T.	192	2,818,573.18	34
Total	3264	127,414,058.93	39