

[Resource list](#) / **Db2-zp** Active [Add tags](#)

[Details](#) [Actions...](#)

**Manage**

- Getting started
- Service credentials
- Connections

### Getting started

Where can I find my credentials?  
Get your username and password by clicking the "Service Credentials" link to the left and selecting "New Credentials".

[Go to UI](#) [Getting started docs](#)

### Need help?

Use IBM Answers to view recently asked questions or ask your own. Still unable to find an answer? Submit a IBM Cloud Support Case to our team.

[IBM answers](#) [Support case](#)

**IBM Db2 on Cloud**


**Load Data** [Load History](#) [Tables](#) [Views](#) [Indexes](#) [Aliases](#) [MQTs](#) [Sequences](#) [Application objects](#)

**1 - Menu Bar**

**2 - Load**

- My Computer
- Data
  - Single delimited text file (CSV) without header
  - row
  - S3 Amazon S3
  - Cloud Object Storage

### File selection



Drag a file here or [browse files](#)

[Next](#)

#### LOAD DATA

Source

Target

Define

Finalize

You are loading the file

My Computer

A single delimited text file (CSV).


S3 Amazon S3

Cloud Object Storage

Netezza and large CSV file migrations


Lift

### File selection




Drag a file here or [browse files](#)

File selection



Drag a file here or [browse files](#)

Selected file


exercise03\_car\_sales\_data.csv 


☐ High-speed loads powered by Aspera

Next








Select a load target

 Refresh









Schema  New Schema

Find a schema 

AUDIT
DB2INST1
ERRORSCHEMA <i>Sample</i>
<b>MGJ73335</b>
ST_INFORMTN_SCHEMA <i>Sample</i>

<p>Schema  New Schema</p> <p>Find a schema </p> <table><tr><td>AUDIT</td></tr><tr><td>DB2INST1</td></tr><tr><td>ERRORSCHEMA <i>Sample</i></td></tr><tr><td>MGJ73335 </td></tr><tr><td>ST_INFORMTN_SCHEMA <i>Sample</i></td></tr></table>	AUDIT	DB2INST1	ERRORSCHEMA <i>Sample</i>	MGJ73335 	ST_INFORMTN_SCHEMA <i>Sample</i>	<p>Table  New Table</p> <p>Find a table in MGJ73335 </p> <table><tr><td></td></tr></table>	
AUDIT							
DB2INST1							
ERRORSCHEMA <i>Sample</i>							
MGJ73335 							
ST_INFORMTN_SCHEMA <i>Sample</i>							

 Refresh

<p>Schema  New Schema</p> <p>Find a schema </p> <table><tr><td>AUDIT</td></tr><tr><td>DB2INST1</td></tr><tr><td>ERRORSCHEMA <i>Sample</i></td></tr><tr><td>MGJ73335 </td></tr><tr><td>ST_INFORMTN_SCHEMA <i>Sample</i></td></tr></table>	AUDIT	DB2INST1	ERRORSCHEMA <i>Sample</i>	MGJ73335 	ST_INFORMTN_SCHEMA <i>Sample</i>	<p>Table  New Table</p> <p>Find a table in MGJ73335 </p> <table><tr><td></td></tr></table>		<p>Create a new Table</p> <p>NEW TABLE NAME </p> <p><b>Create</b></p>
AUDIT								
DB2INST1								
ERRORSCHEMA <i>Sample</i>								
MGJ73335 								
ST_INFORMTN_SCHEMA <i>Sample</i>								

Refresh

<b>Schema</b> Find a schema	<b>Table</b> Find a table in MGJ73335	<b>Table definition</b> CARSALESTABLE No statistics available Specify the table columns in the next step.
AUDIT	CARSALESTABLE	
DB2INST1		
ERRORSCHEMA Sample		
MGJ73335		
ST_INFORMTN_SCHEMA Sample		

#### LOAD DATA



You are loading the file **exercise03\_car\_sales\_data.csv** into **MGJ73335.CARSALESTABLE**

Code page (character encoding):	1208 (UTF-8)	Separator:	,	Header in first row:	<input checked="" type="checkbox"/>	Time & date format:	
	TITLE1 VARCHAR	TITLE2 VARCHAR	TITLE3 VARCHAR				
1	3300	350	Diesel	1995	Discovery		
2	3500	200	Petrol	2003	Freelander		
3	3550	255	Diesel	2001	Discovery		
4	3700	124	Petrol	2005	Freelander		
5	3900	290	Diesel	1998	Range Rover		
6	6600	298	Diesel	1997	Discovery		
7	6900	167	Gas	2003	Freelander		
8	7000	190	Diesel	2004	Discovery		
9	7800	355	Diesel	2003	Range Rover		
10	8900	295	Gas	2000	Range Rover		

Back Next

#### LOAD DATA



You are loading the file **exercise03\_car\_sales\_data.csv** into **MGJ73335.CARSALESTABLE**

#### Review settings

##### Summary

Code page:	1208 (Default)
Separator:	,
Header in first row:	Yes (Default)
Time format:	HH:MM:SS (Default)
Date format:	YYYY-MM-DD (Default)
Timestamp format:	YYYY-MM-DD HH:MM:SS (Default)
String delimiter:	(Default)

##### Option


Maximum number of warnings

1000

Back Begin Load

LOAD DATA

Load details

  
COMPLETE

My computer

exercise03\_car\_sales\_data.csv

Target

MGJ73335.CARSALESTABLE

VIEW

COMPLETED

My Computer

exercise03\_car\_sales\_data.csv

Target

MGJ73335.CARSALESTABLE

CLEAR ALL

STATUS

SETTINGS

29

Rows read

29

Rows loaded

0

Rows rejected

Start time

12/15/2020 11:49:33 PM

End time

12/15/2020 11:49:36 PM

The data load job succeeded.

You can now work with your data.

Errors

0

No errors

CHAT

Status

Settings

Errors

0

No errors