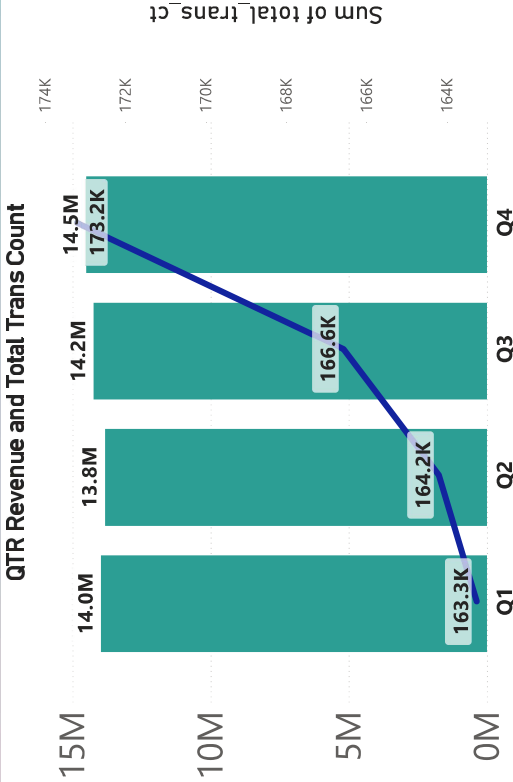



Credit Card Transaction Report

Revenue	Transaction Amount	Total Intrest	Transaction Count
57M	46M	8M	667K

card_category	Sum of Revenue	Sum of total_trans_amt	Sum of interest_earned
Blue	4,71,88,611.62	37840749	66,14,172.62
Silver	56,59,108.98	4647596	8,21,922.98
Gold	25,33,682.16	2091362	3,84,755.16
Platinum	11,35,608.05	953314	1,61,629.05
Total	5,65,17,010.81	45533021	79,82,479.81



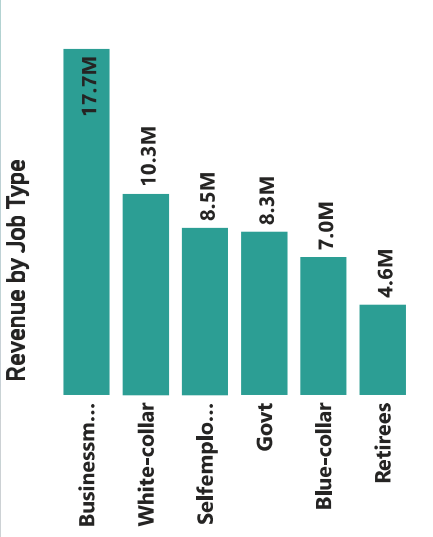
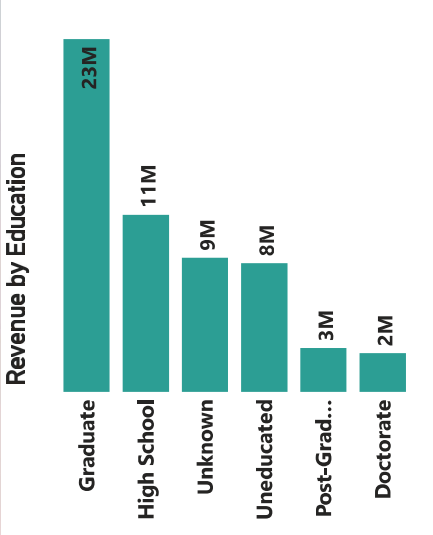
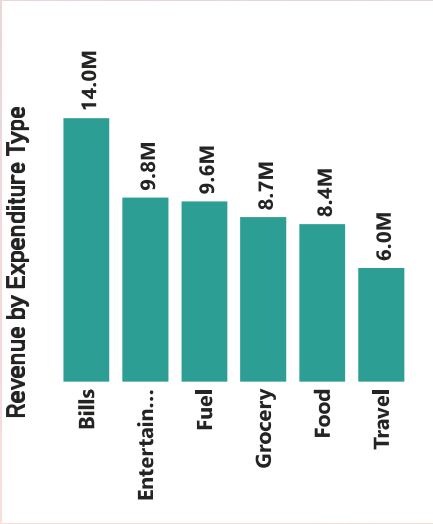
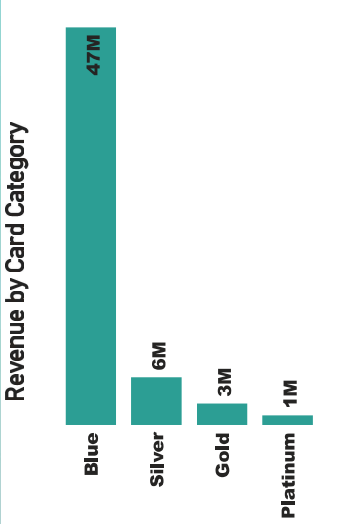
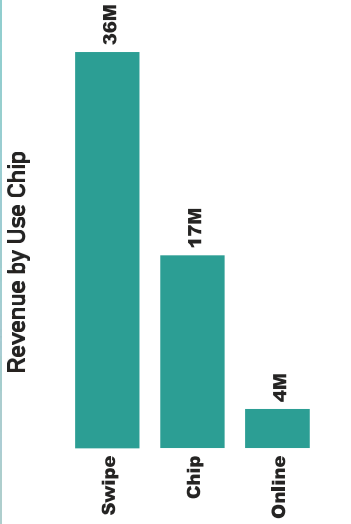
week_start_date

All

F M

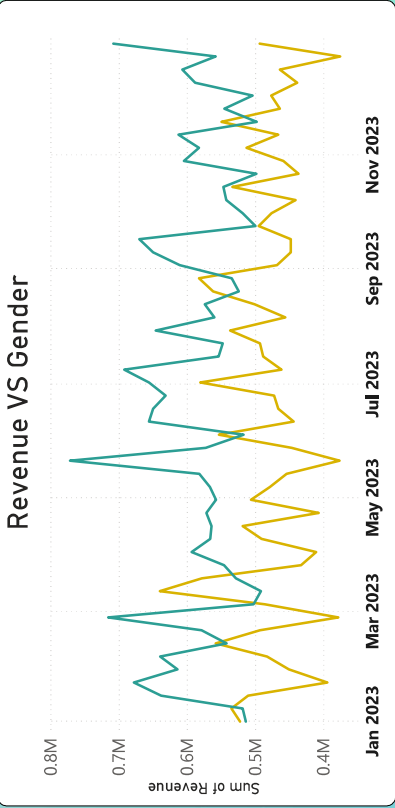
Gold Silver Blue Platinu...

medium low High



Credit Card Customer Report

Revenue	Total Intrest	Total Income	CSS
57M	8M	588M	3.19



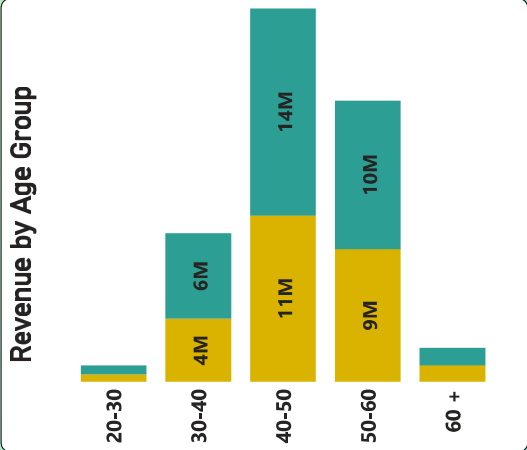

Q4

Q3

Q2

Q1

week_start_date
All

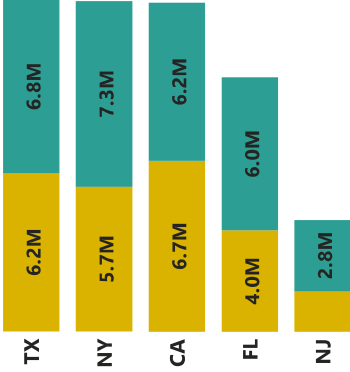


customer_job	Sum of Revenue	Sum of total_trans_amt	Sum of income
Businessman	1,76,97,472.01	14538883	190350431
White-collar	1,02,83,123.92	8359688	105618475
Selfemployed	85,42,826.40	6640301	77659931
Govt	83,35,533.84	6701573	90834727
Blue-collar	70,40,606.42	5602930	73516911
Retirees	46,17,448.22	3689646	49619308
Total	5,65,17,010.81	45533021	587599783

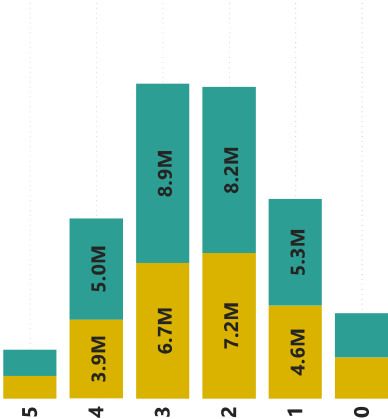
Revenue by Income Group



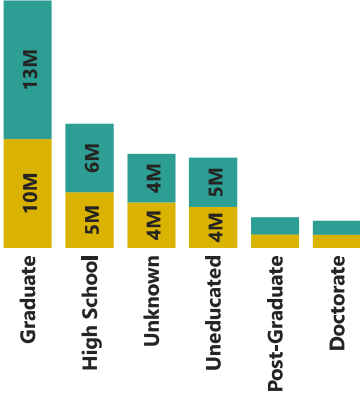
Revenue by State



Revenue by Dependent



Revenue by Education



Revenue by Marital Status

