


```
In [1]: ▶ import pandas as pd
import numpy as np
import plotly.express as px
import plotly.graph_objects as go

data = pd.read_csv("Your Career Aspirations of GenZ.csv")
print(data.head())
```

	Your Current Country.	Your Current Zip Code / Pin Code	Your Gender \
0	India	273005	Male
1	India	851129	Male
2	India	123106	Female
3	India	834003	Male
4	India	301019	Female

Which of the below factors influence the most about your career aspirations ? \

0	People who have changed the world for better
1	People who have changed the world for better
2	Social Media like LinkedIn
3	People from my circle, but not family members
4	Influencers who had successful careers

Would you definitely pursue a Higher Education / Post Graduation outside of India ? If only you have to self sponsor it. \

0	Yes, I will earn and do that
1	No, But if someone could bare the cost I will
2	Yes, I will earn and do that
3	No, But if someone could bare the cost I will
4	No, But if someone could bare the cost I will

How likely is that you will work for one employer for 3 years or more ? \

0	This will be hard to do, but if it is the righ...
1	This will be hard to do, but if it is the righ...
2	Will work for 3 years or more
3	This will be hard to do, but if it is the righ...
4	Will work for 3 years or more

Would you work for a company whose mission is not clearly defined and publicly posted. \

0	No
1	No
2	Yes
3	No
4	No

How likely would you work for a company whose mission is misaligned with their public actions or even their product ? \

0	Will NOT work for them
1	Will NOT work for them
2	Will work for them
3	Will NOT work for them
4	Will NOT work for them

How likely would you work for a company whose mission is not bringing social impact ? \

0	4
1	1
2	7
3	6
4	5

What is the most preferred working environment for you. \

- 0 Fully Remote with No option to visit offices
- 1 Fully Remote with Options to travel as and whe...
- 2 Hybrid Working Environment with less than 15 d...
- 3 Hybrid Working Environment with less than 15 d...
- 4 Fully Remote with Options to travel as and whe...

Which of the below Employers would you work with. \

- 0 Employer who rewards learning and enables that...
- 1 Employer who pushes your limits by enabling an...
- 2 Employer who pushes your limits by enabling an...
- 3 Employer who pushes your limits by enabling an...
- 4 Employer who appreciates learning and enables ...

Which type of learning environment that you are most likely to work in ? \

- 0 Instructor or Expert Learning Programs, Trial ...
- 1 Self Paced Learning Portals, Instructor or Exp...
- 2 Self Paced Learning Portals, Trial and error b...
- 3 Instructor or Expert Learning Programs, Trial ...
- 4 Self Paced Learning Portals, Learning by obser...

Which of the below careers looks close to your Aspirational job ? \

- 0 Business Operations in any organization, Build...
- 1 Business Operations in any organization, Build...
- 2 Manage and drive End-to-End Projects or Produc...
- 3 Business Operations in any organization, Manag...
- 4 Teaching in any of the institutes/online or Of...

What type of Manager would you work without looking into your watch ? \

- 0 Manager who explains what is expected, sets a ...
- 1 Manager who explains what is expected, sets a ...
- 2 Manager who explains what is expected, sets a ...
- 3 Manager who explains what is expected, sets a ...
- 4 Manager who explains what is expected, sets a ...

Which of the following setup you would like to work ?

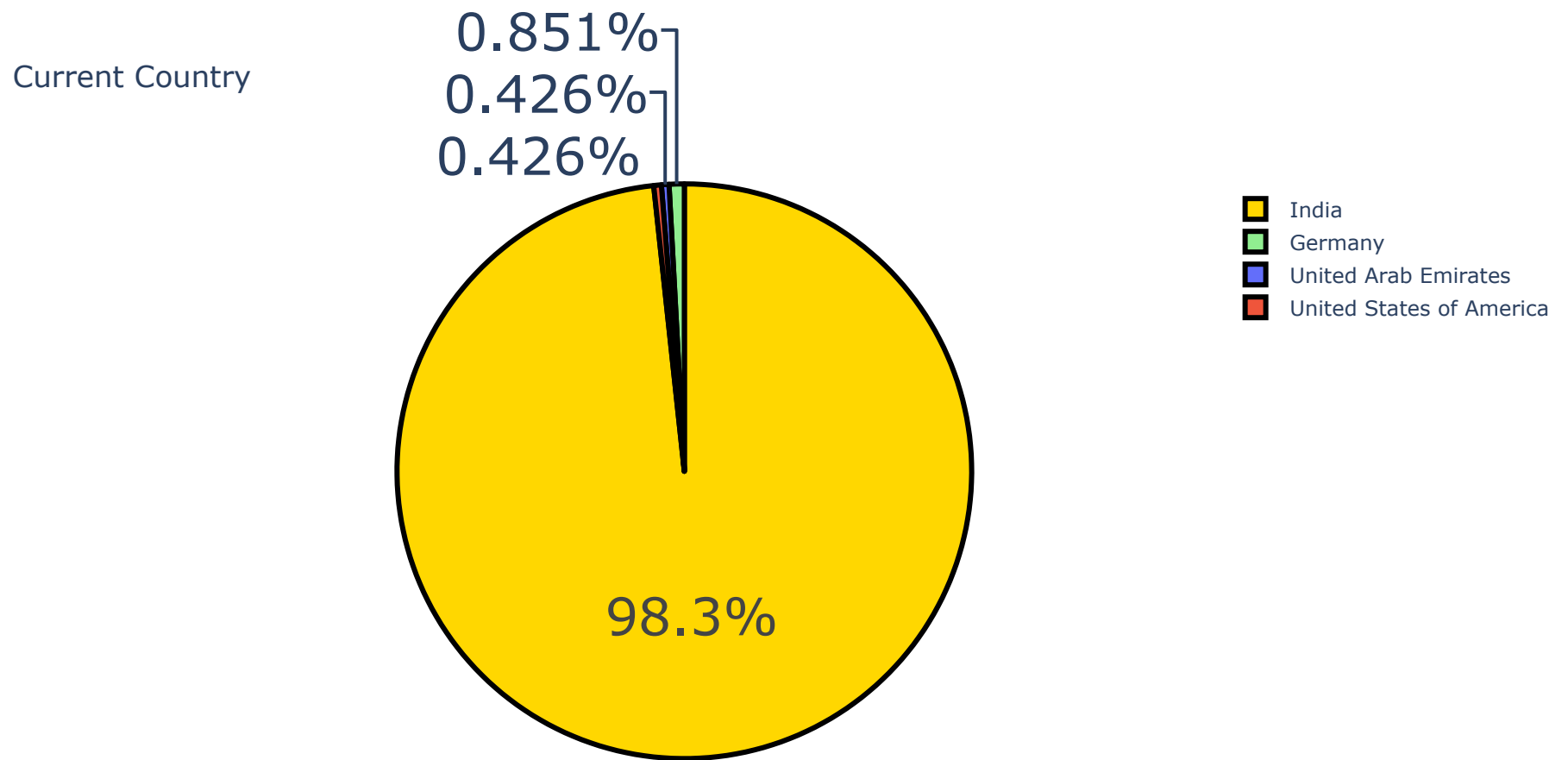
- 0 Work alone, Work with 2 to 3 people in my team...
- 1 Work with 5 to 6 people in my team

```
2 Work with 2 to 3 people in my team, Work with ...
3           Work with 2 to 3 people in my team
4 Work with 2 to 3 people in my team, Work with ...
```

```
In [2]: ▶ print(data.columns)
```

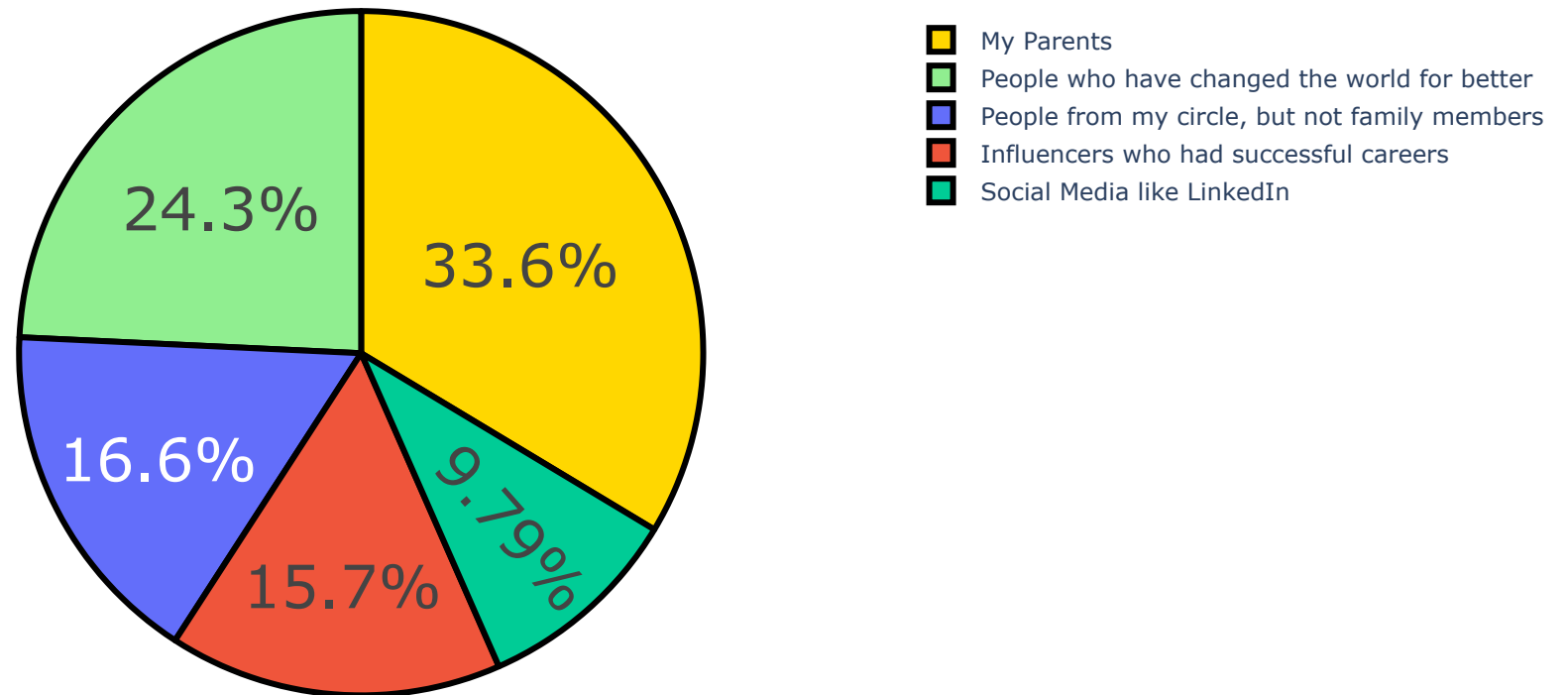
```
Index(['Your Current Country.', 'Your Current Zip Code / Pin Code',
      'Your Gender',
      'Which of the below factors influence the most about your career aspirations ?',
      'Would you definitely pursue a Higher Education / Post Graduation outside of India ? If only you have to self spons
or it.',
      'How likely is that you will work for one employer for 3 years or more ?',
      'Would you work for a company whose mission is not clearly defined and publicly posted.',
      'How likely would you work for a company whose mission is misaligned with their public actions or even their produc
t ?',
      'How likely would you work for a company whose mission is not bringing social impact ?',
      'What is the most preferred working environment for you.',
      'Which of the below Employers would you work with.',
      'Which type of learning environment that you are most likely to work in ?',
      'Which of the below careers looks close to your Aspirational job ?',
      'What type of Manager would you work without looking into your watch ?',
      'Which of the following setup you would like to work ?'],
      dtype='object')
```

```
In [3]: ▶ country = data["Your Current Country."].value_counts()
label = country.index
counts = country.values
colors = ['gold', 'lightgreen']
fig = go.Figure(data=[go.Pie(labels=label, values=counts)])
fig.update_layout(title_text='Current Country')
fig.update_traces(hoverinfo='label+value', textinfo='percent', textfont_size=30,
                  marker=dict(colors=colors, line=dict(color='black', width=3)))
fig.show()
```



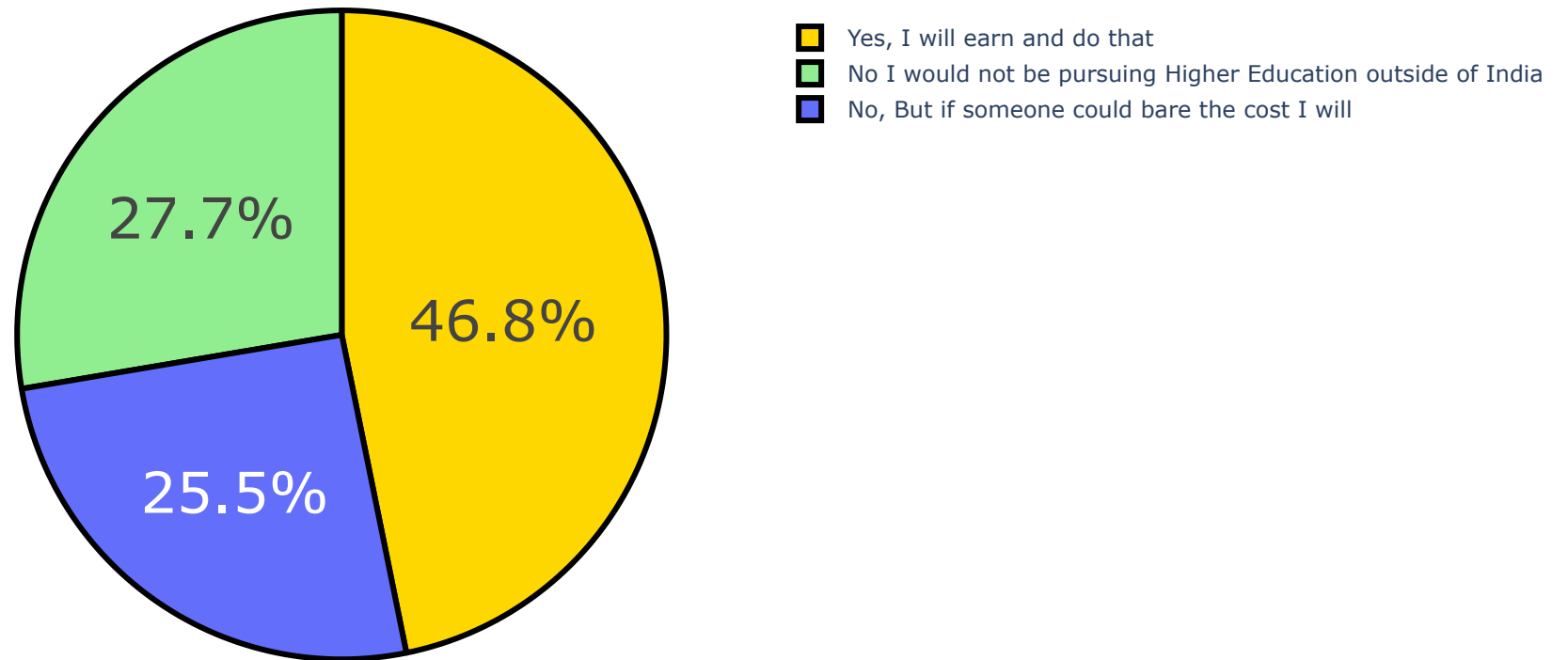
```
In [4]: question1 = data["Which of the below factors influence the most about your career aspirations ?"].value_counts()
label = question1.index
counts = question1.values
colors = ['gold', 'lightgreen', 'blue', 'red', 'teal']
fig = go.Figure(data=[go.Pie(labels=label, values=counts)])
fig.update_layout(title_text='Factors influencing career aspirations')
fig.update_traces(hoverinfo='label+value', textinfo='percent', textfont_size=30,
                  marker=dict(colors=colors, line=dict(color='black', width=3)))
fig.show()
```

Factors influencing career aspirations



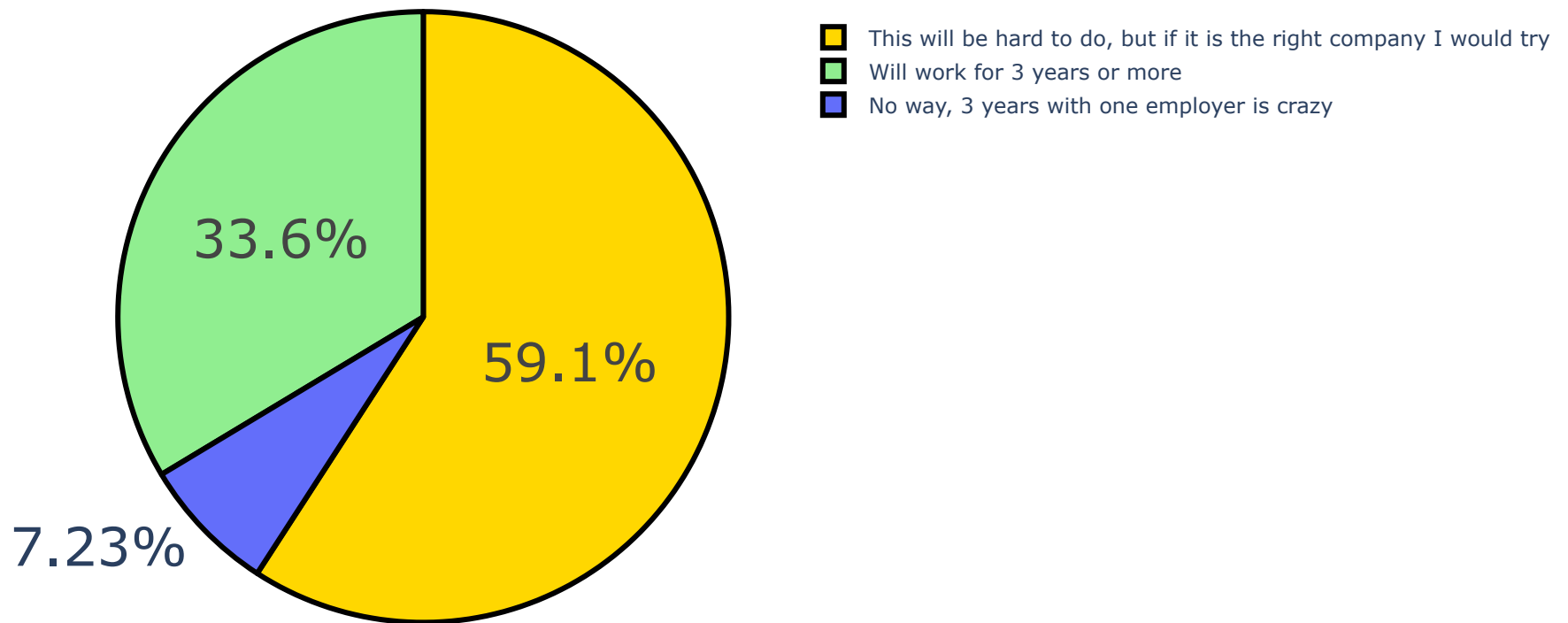
```
In [5]: question2 = "Would you definitely pursue a Higher Education / Post Graduation outside of India ? If only you have to self s
question2 = data[question2].value_counts()
label = question2.index
counts = question2.values
colors = ['gold', 'lightgreen']
fig = go.Figure(data=[go.Pie(labels=label, values=counts)])
fig.update_layout(title_text='Will you pursue a Higher Education outside India with your investment?')
fig.update_traces(hoverinfo='label+value', textinfo='percent', textfont_size=30,
                  marker=dict(colors=colors, line=dict(color='black', width=3)))
fig.show()
```


Will you pursue a Higher Education outside India with your investment?



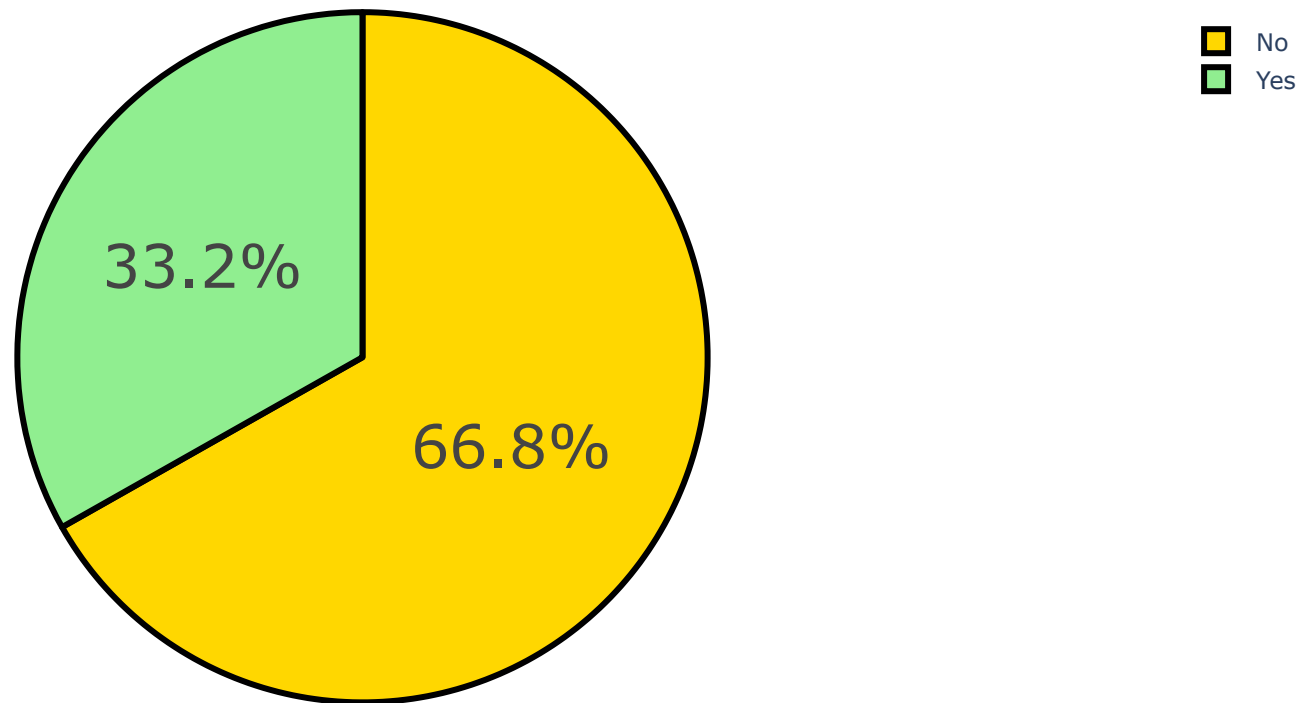
```
In [6]: question3 = "How likely is that you will work for one employer for 3 years or more ?"
question3 = data[question3].value_counts()
label = question3.index
counts = question3.values
colors = ['gold', 'lightgreen']
fig = go.Figure(data=[go.Pie(labels=label, values=counts)])
fig.update_layout(title_text='How likely is that you will work for one employer for 3 years or more?')
fig.update_traces(hoverinfo='label+value', textinfo='percent', textfont_size=30,
                  marker=dict(colors=colors, line=dict(color='black', width=3)))
fig.show()
```

How likely is that you will work for one employer for 3 years or more?



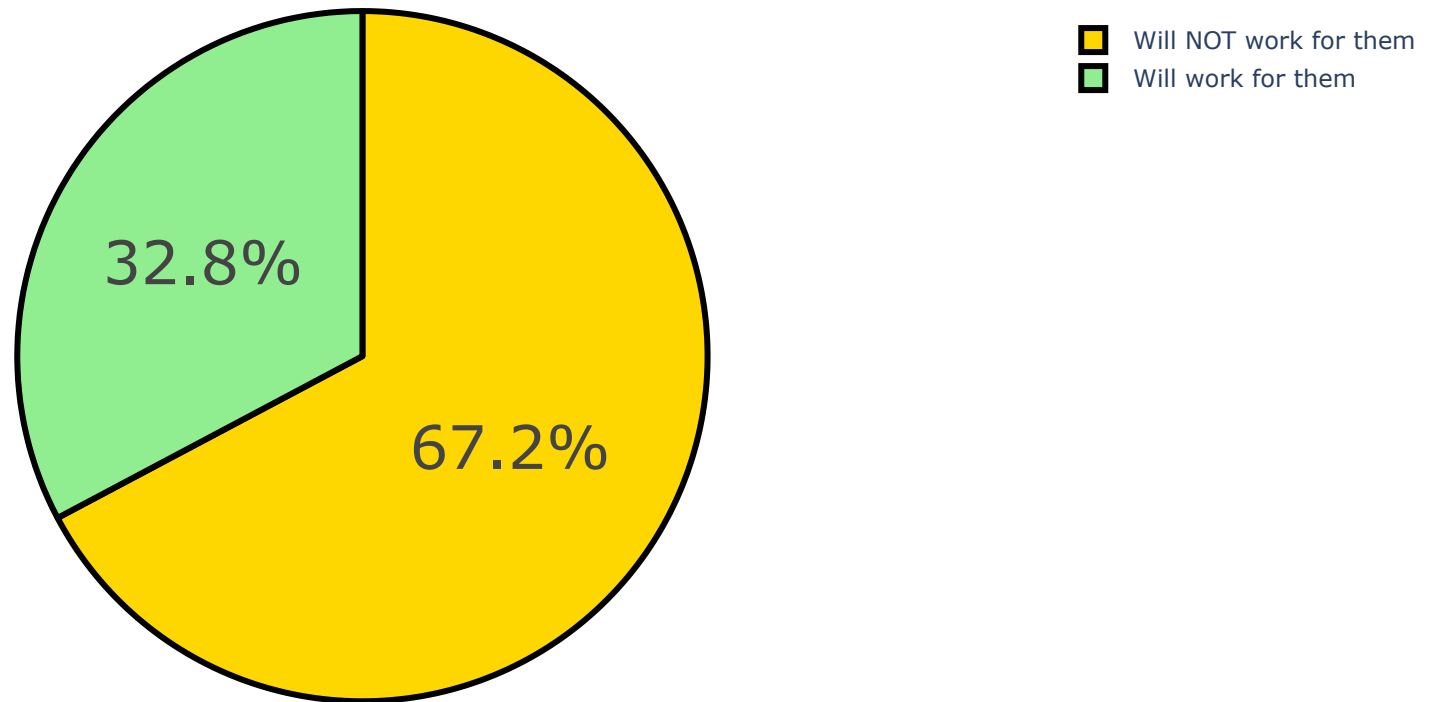
```
In [7]: question4 = "Would you work for a company whose mission is not clearly defined and publicly posted."  
question4 = data[question4].value_counts()  
label = question4.index  
counts = question4.values  
colors = ['gold', 'lightgreen']  
fig = go.Figure(data=[go.Pie(labels=label, values=counts)])  
fig.update_layout(title_text='Would you work for a company whose mission is not clearly defined and publicly posted?')  
fig.update_traces(hoverinfo='label+value', textinfo='percent', textfont_size=30,  
                  marker=dict(colors=colors, line=dict(color='black', width=3)))  
fig.show()
```

Would you work for a company whose mission is not clearly defined and publicly posted?



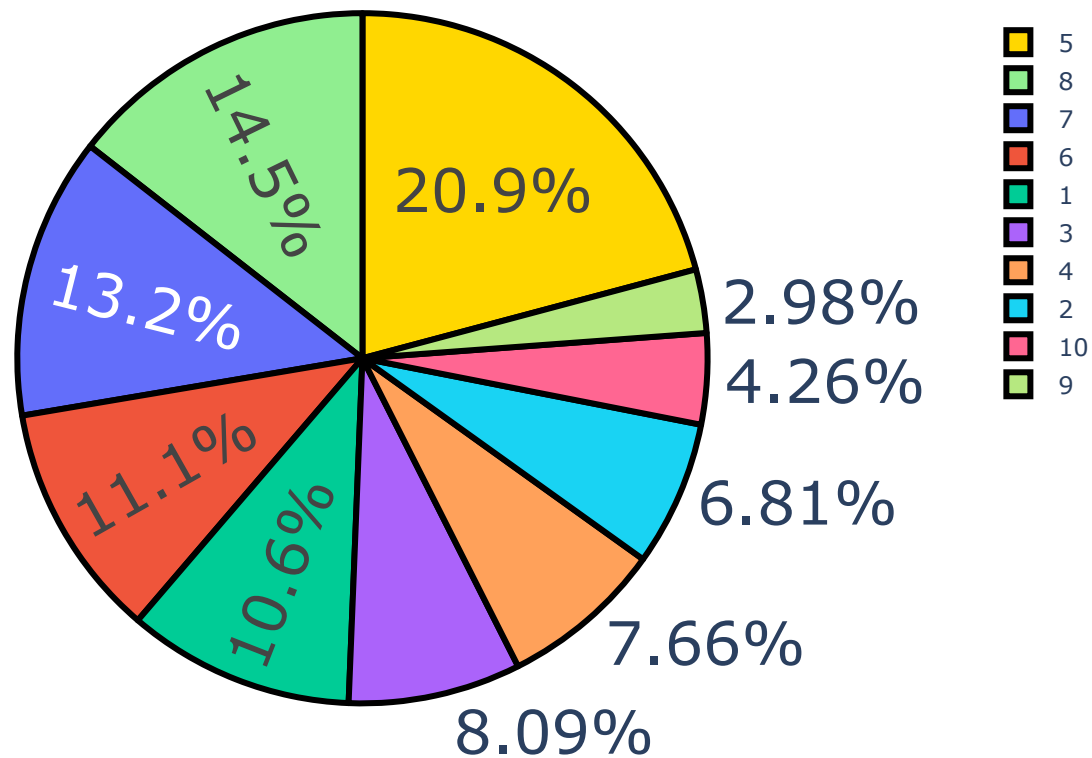
```
In [8]: question5 = "How likely would you work for a company whose mission is misaligned with their public actions or even their pr
question5 = data[question5].value_counts()
label = question5.index
counts = question5.values
colors = ['gold', 'lightgreen']
fig = go.Figure(data=[go.Pie(labels=label, values=counts)])
fig.update_layout(title_text='How likely would you work for a company whose mission is misaligned with their actions?')
fig.update_traces(hoverinfo='label+value', textinfo='percent', textfont_size=30,
                  marker=dict(colors=colors, line=dict(color='black', width=3)))
fig.show()
```

How likely would you work for a company whose mission is misaligned with their actions?



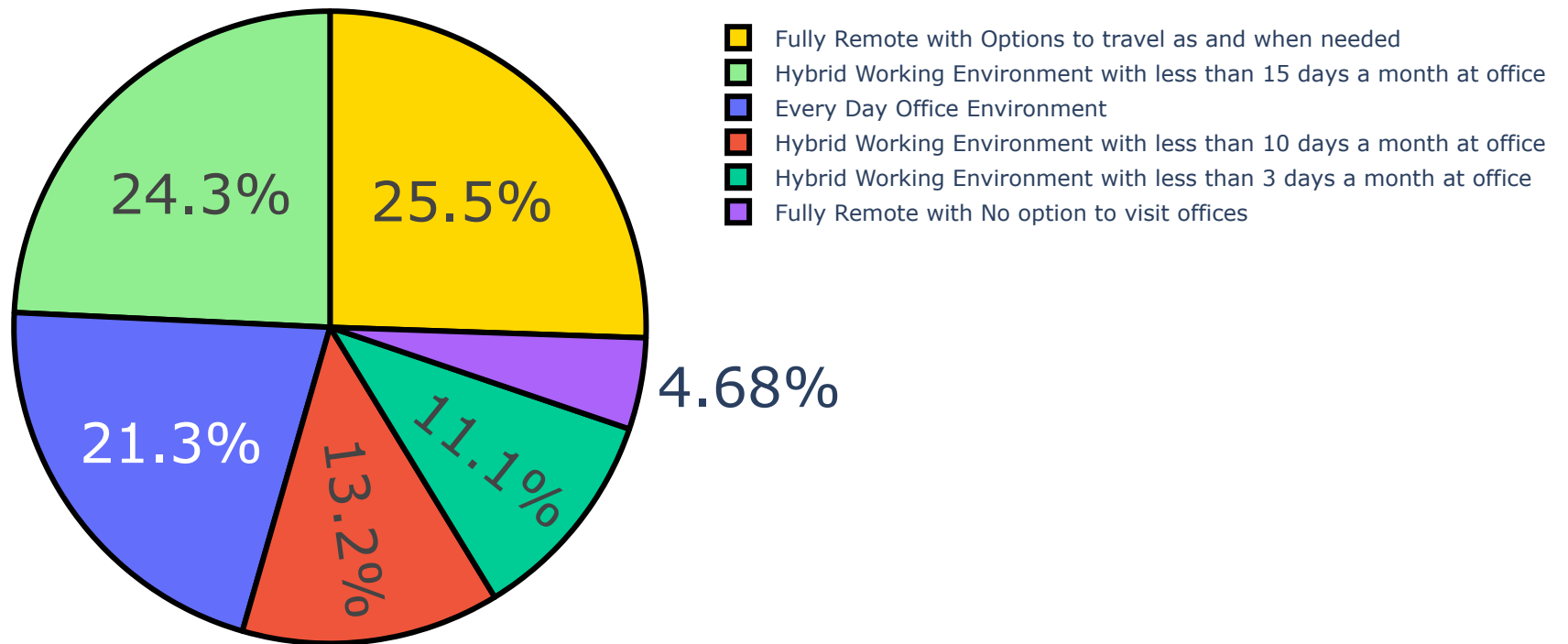
```
In [9]: question6 = "How likely would you work for a company whose mission is not bringing social impact ?"
question6 = data[question6].value_counts()
label = question6.index
counts = question6.values
colors = ['gold', 'lightgreen']
fig = go.Figure(data=[go.Pie(labels=label, values=counts)])
fig.update_layout(title_text='How likely would you work for a company whose mission is not bringing social impact?')
fig.update_traces(hoverinfo='label+value', textinfo='percent', textfont_size=30,
                  marker=dict(colors=colors, line=dict(color='black', width=3)))
fig.show()
```

How likely would you work for a company whose mission is not bringing social impact?



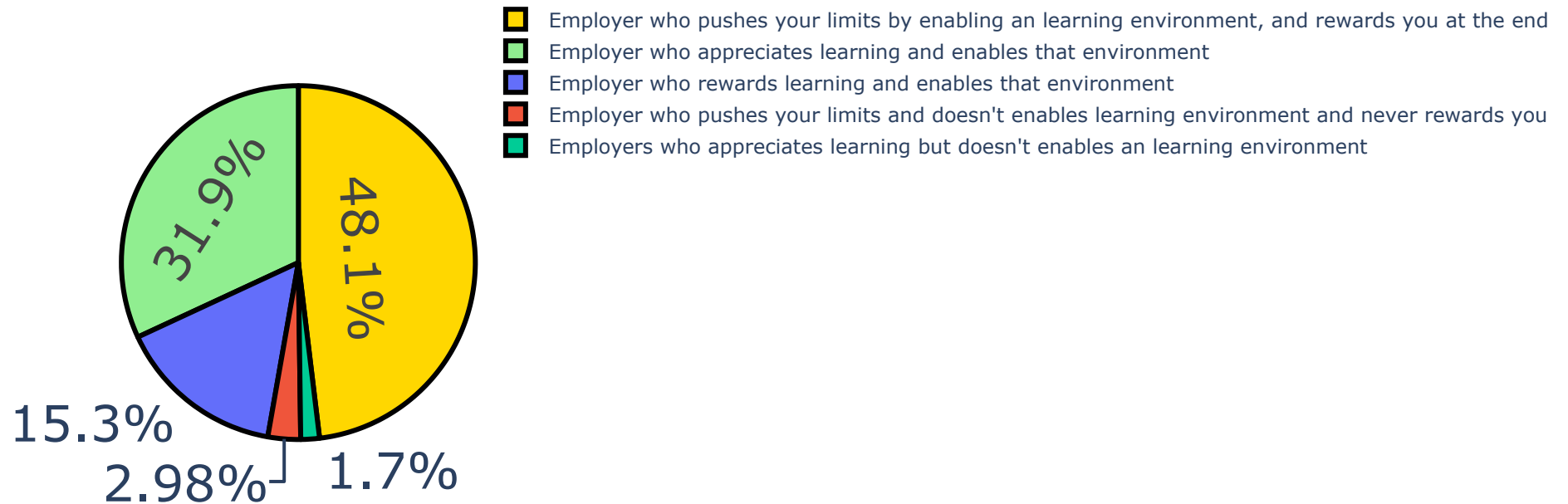
```
In [10]: question7 = "What is the most preferred working environment for you."
question7 = data[question7].value_counts()
label = question7.index
counts = question7.values
colors = ['gold', 'lightgreen']
fig = go.Figure(data=[go.Pie(labels=label, values=counts)])
fig.update_layout(title_text='What is the most preferred working environment for you?')
fig.update_traces(hoverinfo='label+value', textinfo='percent', textfont_size=30,
                  marker=dict(colors=colors, line=dict(color='black', width=3)))
fig.show()
```

What is the most preferred working environment for you?



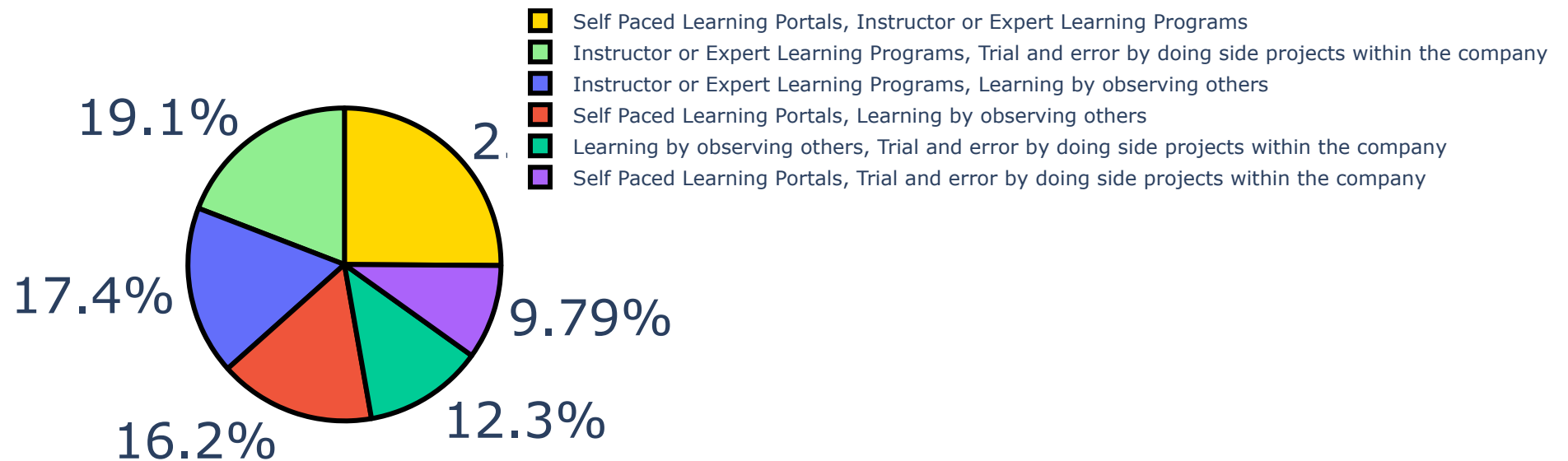
```
In [11]: question8 = "Which of the below Employers would you work with."
question8 = data[question8].value_counts()
label = question8.index
counts = question8.values
colors = ['gold', 'lightgreen']
fig = go.Figure(data=[go.Pie(labels=label, values=counts)])
fig.update_layout(title_text='Which of the below Employers would you work with?')
fig.update_traces(hoverinfo='label+value', textinfo='percent', textfont_size=30,
                  marker=dict(colors=colors, line=dict(color='black', width=3)))
fig.show()
```

Which of the below Employers would you work with?



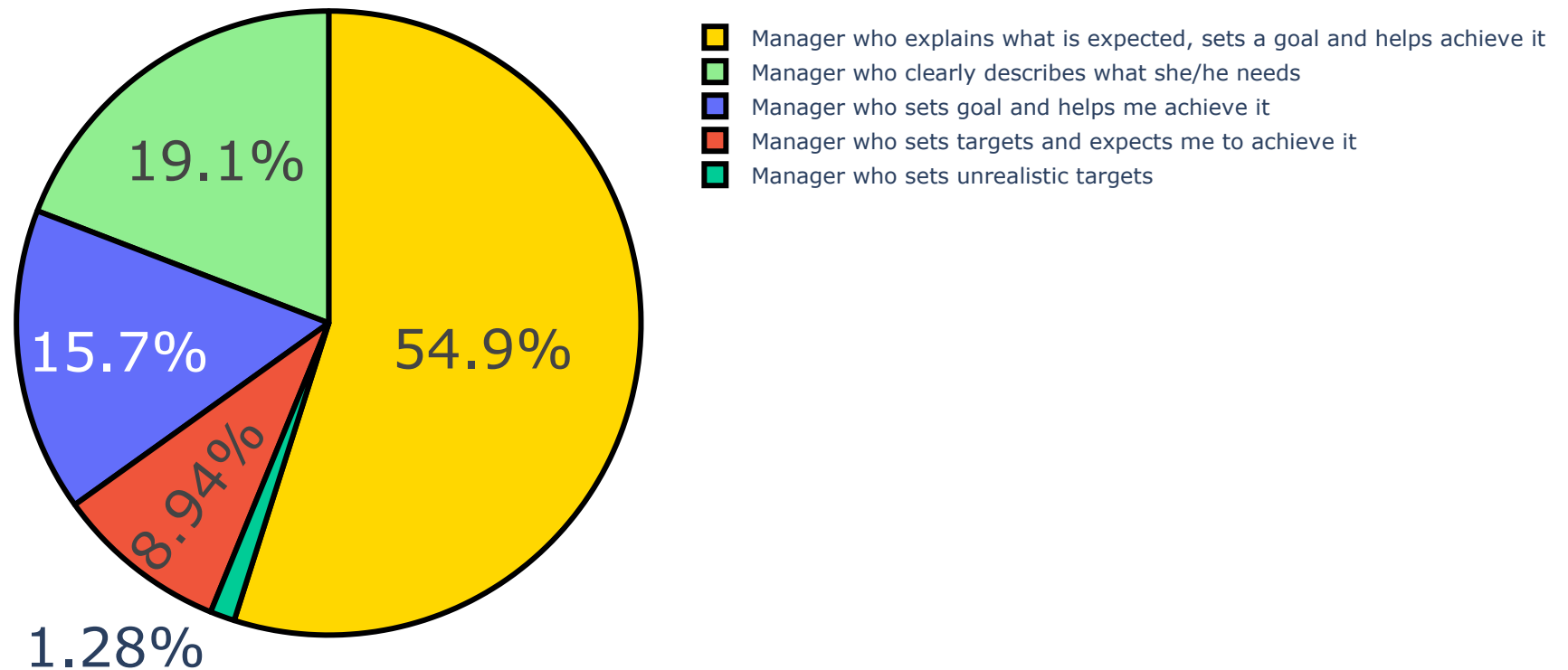

```
In [12]: question9 = "Which type of learning environment that you are most likely to work in ?"
question9 = data[question9].value_counts()
label = question9.index
counts = question9.values
colors = ['gold', 'lightgreen', 'blue', 'red', 'teal', 'purple']
fig = go.Figure(data=[go.Pie(labels=label, values=counts)])
fig.update_layout(title_text='Which type of learning environment that you are most likely to work in?')
fig.update_traces(hoverinfo='label+value', textinfo='percent', textfont_size=30,
                  marker=dict(colors=colors, line=dict(color='black', width=3)))
fig.show()
```

Which type of learning environment that you are most likely to work in?



```
In [13]: question10 = "What type of Manager would you work without looking into your watch ?"
question10 = data[question10].value_counts()
label = question10.index
counts = question10.values
colors = ['gold', 'lightgreen', 'blue', 'red', 'teal']
fig = go.Figure(data=[go.Pie(labels=label, values=counts)])
fig.update_layout(title_text='What type of Manager would you work without looking into your watch?')
fig.update_traces(hoverinfo='label+value', textinfo='percent', textfont_size=30,
                  marker=dict(colors=colors, line=dict(color='black', width=3)))
fig.show()
```

What type of Manager would you work without looking into your watch?



In []: 