

Pump 1




Valve 2




Pipe 3



Motor 4



Switch 5



Beam 6




Pump7




Relay8



Column 9




Compressor 10



Fuse 11



Slab 12




Fan 13




Sensor 14



Wall 15



Blower 16



Breaker 17



Foundation 18




Actuator 19



Connector 20



Roof 21



Pump 22



Wire 23