

Date

7/1/20247/30/2024

Total Bookings

20407

Total value

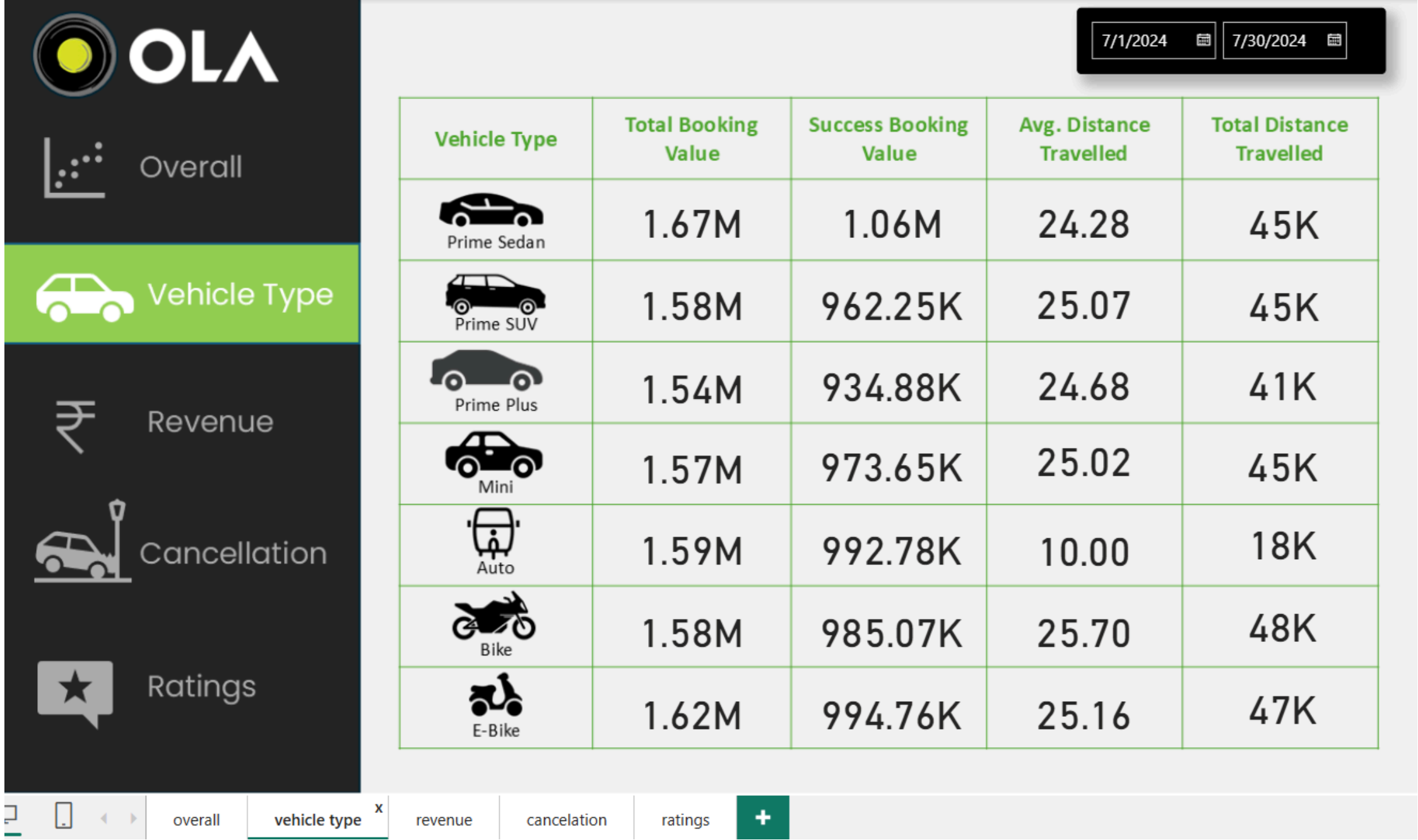
7M


Booking Status Breakdown


Booking_Status	Count	Percentage
Success	12.65K	62%
Canceled by Driver	3.65K	17.91%
Canceled by Customer	2.08K	10.2%
Driver Not Found	2.02K	9.9%


Ride volume over time


Date	Booking Count
Jul 01	700
Jul 02	685
Jul 03	690
Jul 04	645
Jul 05	705
Jul 06	675
Jul 07	665
Jul 08	685
Jul 09	665
Jul 10	680
Jul 11	655
Jul 12	675
Jul 13	705
Jul 14	695
Jul 15	715
Jul 16	665
Jul 17	705
Jul 18	655
Jul 19	675
Jul 20	645
Jul 21	715
Jul 22	685
Jul 23	705
Jul 24	725
Jul 25	685
Jul 26	635
Jul 27	645
Jul 28	675
Jul 29	700







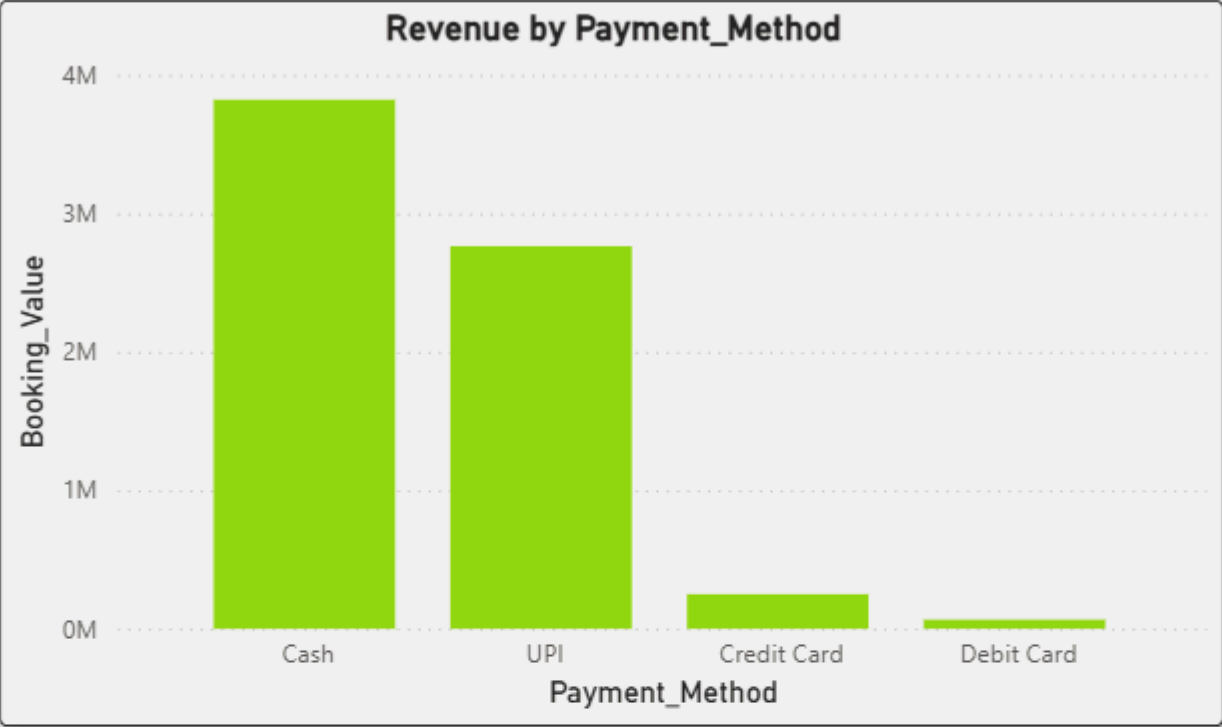
Overall

Vehicle Type

Revenue

Cancellation

Ratings



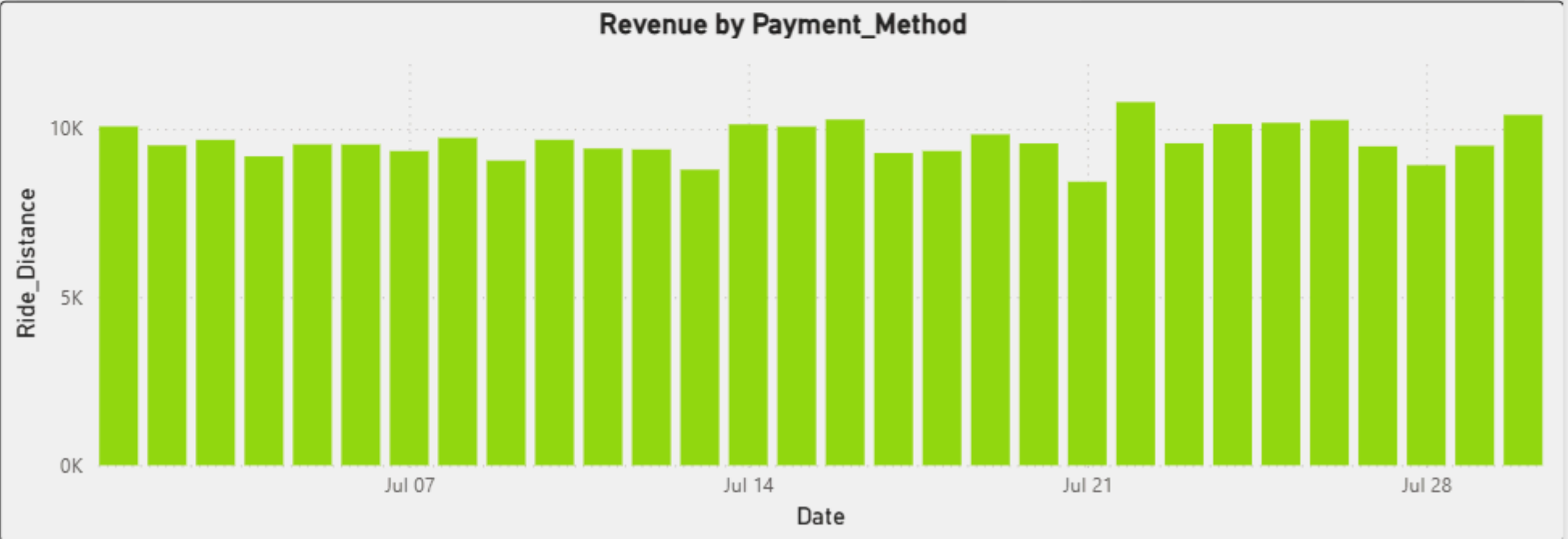
Date

7/1/2024

7/30/2024

Top 5 customers

Customer_ID	Sum of Booking_Value
CID185837	3313
CID307511	3242
CID353074	3269
CID749265	3429
CID836942	3757
Total	17010





Overall



Vehicle Type



Revenue



Cancellation



Ratings

Date

7/1/2024

7/30/2024

Total Bookings

20407

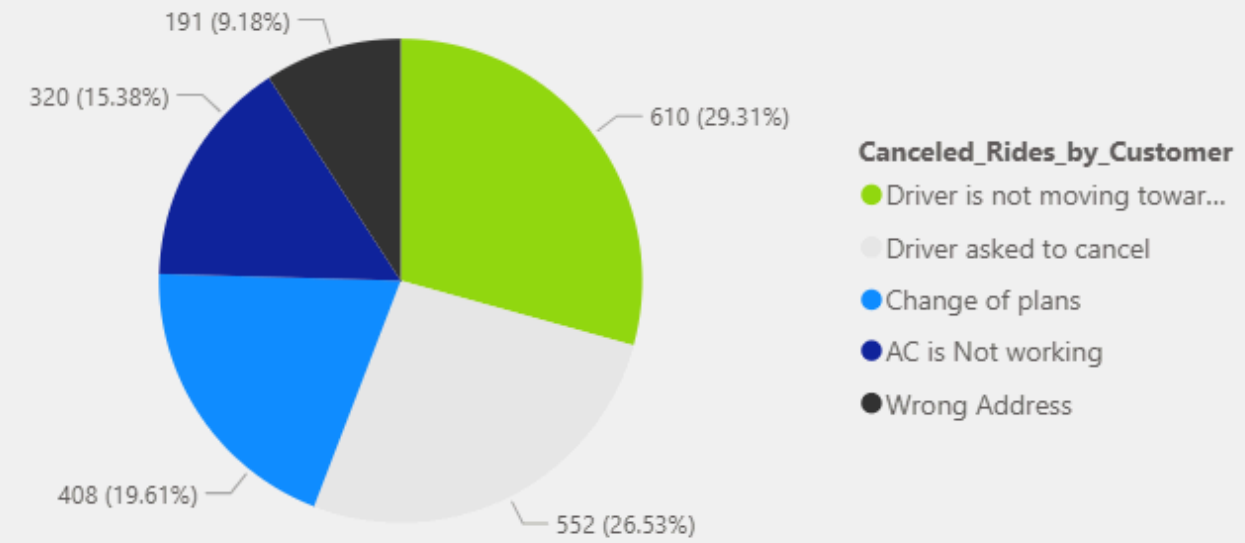
Succeeded Bookings

12652

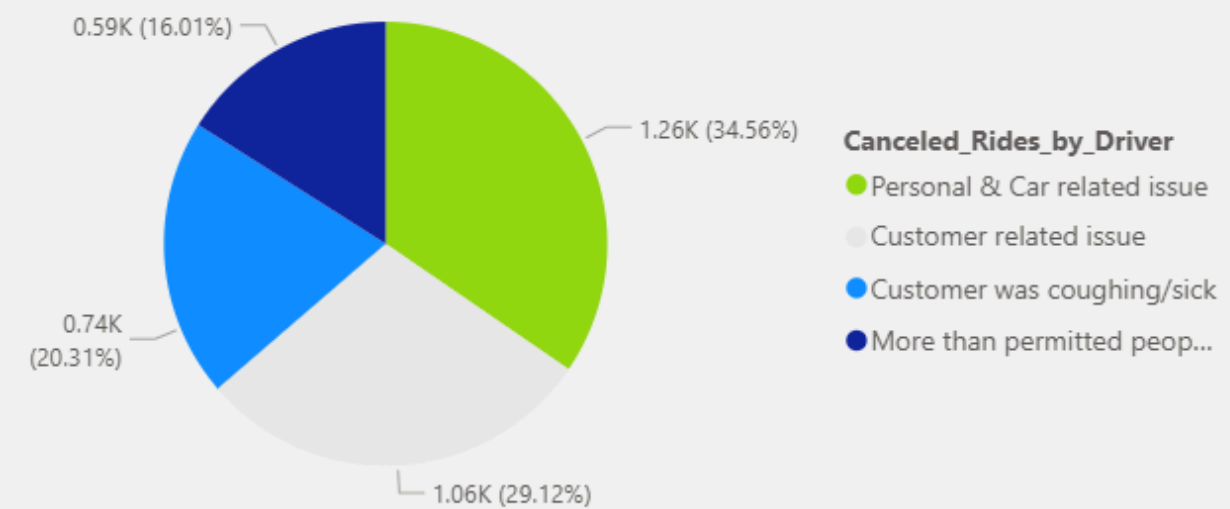
Cancelled Bookings

5735

cancel ride by customers



cancel ride by drivers





Overall



Vehicle Type



Revenue



Cancellation



Ratings

Date

7/1/2024

7/30/2024

Drivers Ratings

Prime Sedan	Prime SUV	Prime Plus	Mini	Auto	Bike	E-Bike
4.00	4.00	4.01	3.99	3.99	3.99	4.00

Customers Ratings

Prime Sedan	Prime SUV	Prime Plus	Mini	Auto	Bike	E-Bike
3.99	4.00	4.01	3.99	3.99	3.99	4.00