

Home Insert Modeling View Optimize Help

Cut
Copy
Format painter
Clipboard

Get data
Excel workbook
OneLake catalog
SQL Server
Enter data
Dataverse
Recent sources

Transform data
Refresh data
Queries

New visual
Text box
More visuals

New visual calculation
New measure
Quick measure

Sensitivity

Publish
Share

Prep data for Copilot AI
Copilot

Super Store Sales Dashboard

Avg. Delivery
4

Profit
175K

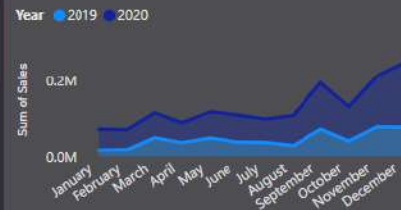
Region

Central East South West

Sales
2M

Quantity
22K

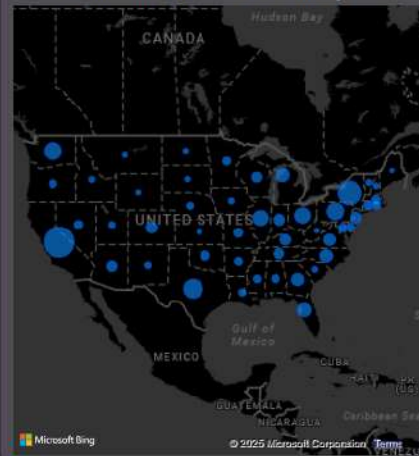
Monthly Sales by YoY



Sales by Category



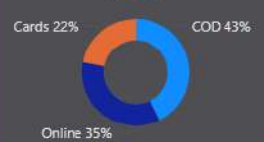
Sum of Sales and Sum of Profit by State



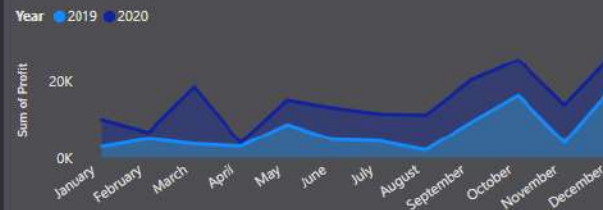
Sum of Sales by Segment



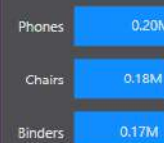
Sum of Sales by Payment Mode



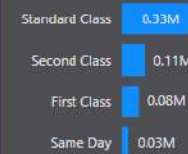
Monthly Sales by YoY



Sales by Sub-Category



Sales by Ship Mode



-ANIRUDH SINGH CHAUHAN

Data

Search

- ☒ SalesForecast
 - ☐ Order Date
 - ☐ Total Sales
- ☒ SuperStore_Sales
 - ☐ AvgDelive
 - ☐ Category
 - ☐ City
 - ☐ Country
 - ☐ Customer
 - ☐ Customer
 - ☐ Order Date
 - ☐ Order ID
 - ☐ Payment
 - ☐ Product ID
 - ☐ Product M
 - ☐ Profit

Dashboard

Forecast



Home Insert Modeling View Optimize Help

Cut

Copy

Format painter

Clipboard

Get data

Excel workbook

OneLake catalog

SQL Server Data

Enter data

Dataverse

Recent sources

Transform data

Refresh data

Queries

New visual

Text box

More visuals

Insert

New visual calculation

New measure

Quick measure

Calculations

Sensitivity

Sensitivity

Publish

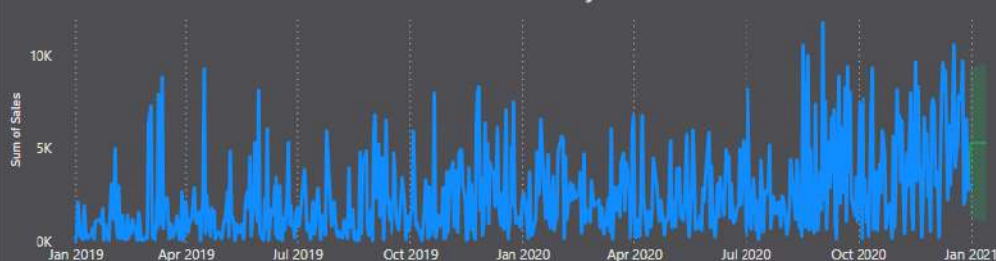
Share

Prep data for Copilot AI

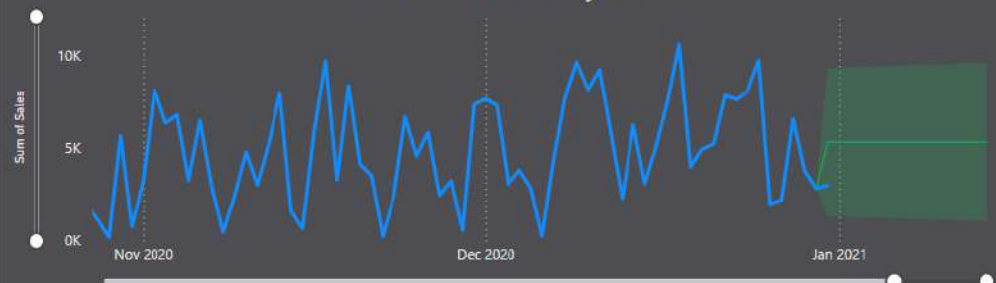
Copilot

Super Store Sales Forecast- 15 Days Forecast

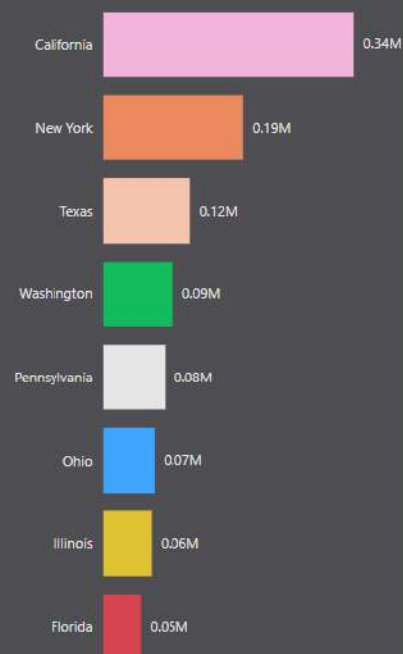
Sales Forecast- 15 Days Forecast



Sales Forecast- 15 Days Forecast



Sales by State



-ANIRUDH SINGH CHAUHAN

Data

Search

- ☒ SalesForecast
 - ☐ Order Da
 - ☐ Total Sale
- ☒ SuperStore_Sale
 - ☐ AvgDeliv
 - ☐ Category
 - ☐ City
 - ☐ Country
 - ☐ Customer
 - ☐ Customer
 - ☐ Order Da
 - ☐ Order ID
 - ☐ Payment
 - ☐ Product I
 - ☐ Product I
 - ☐ Profit

Visualizations

Filters

Dashboard

Forecast

