

LOK SABHA ANALYSIS 2023

Sheet 7

Sheet 8

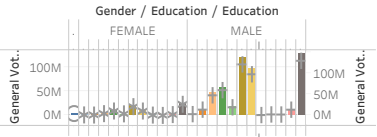
Sheet 9

Total winners
539

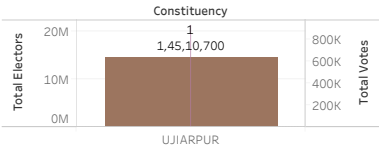
Total criminal cases
2,018

Total votes
59,42,40,703

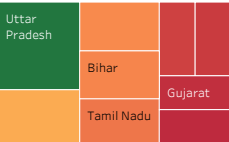
sheet 2



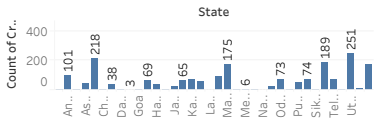
Sheet 1



sheet 3

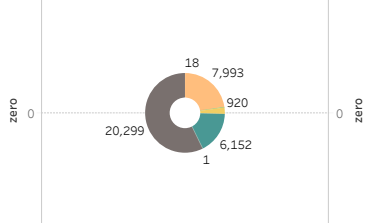


sheet 4



State	General Votes	Postal Votes
Andaman & Nicobar Islands	1,99,675	1,99,675
Andhra Pradesh	3,07,48,327	3,07,48,327
Arunachal Pradesh	6,21,383	6,21,383
Assam	1,73,91,216	1,73,91,216
Bihar	3,86,21,504	3,86,21,504

Sheet 10



Sheet 11

Category	Null	5th Pass	8th Pass	10th Pass	12th Pass
Null	0				
GENERAL		2	8	35	49
SC		1	3	8	10
ST		1	1	2	10

Sheet 6

