

# Credit Card Transaction Report

Revenue

55M

Amount

45M

Total Interest

7.84M

Count

656K

week\_start\_date

All

Q2

Q3

Q1

Q4

F

M

Silver

Blue

Gold

Platinum

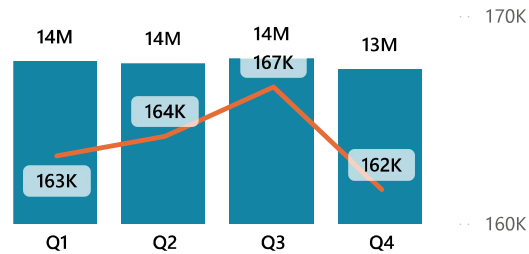
Med

Low

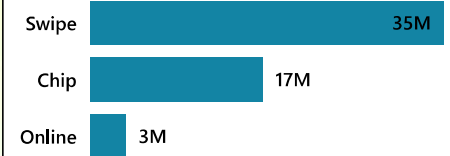
High

card_category	Revenue	total_trans_amt	interest_earned
Blue	46139398	36957875	64,95,887.74
Silver	5586332	4586746	8,12,081.28
Gold	2454072	2024078	3,73,784.16
Platinum	1135608	953314	1,61,629.05
Total	55315410	44522013	78,43,382.23

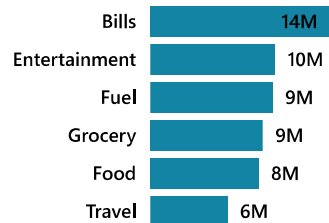
QTR Revenue and Sum of total\_trans\_ct by qtr



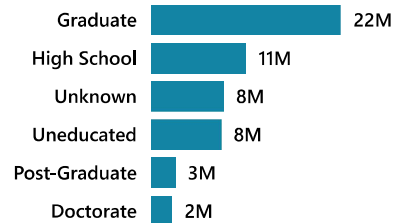
Sum of Revenue by use\_chip



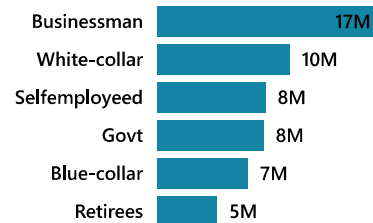
Sum of Revenue by exp\_type




Sum of Revenue by education\_level



Sum of Revenue by customer\_job



Sum of Revenue by card\_category



# Customer Credit Card Report

Q2

Q3

Q1

Q4

week\_start\_date

All

Revenue

55M

Total Interest

7.84M

Amount

576M

CSS

32K

M

30M

F

25M

Silver

Blue

Gold

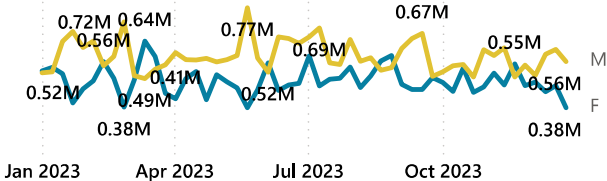
Platinum

Swipe

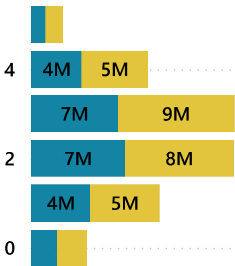
Online

Chip

Revenue by week

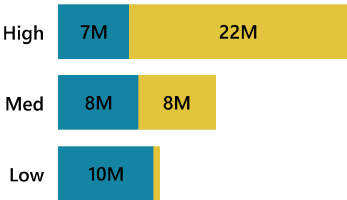


Revenue by Age Group

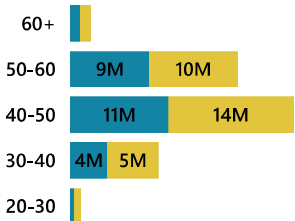


customer_job	Sum of Revenue	Sum of income	Sum of interest_earned
Retirees	4535184	48675030	6,30,359.24
Blue-collar	6904279	72262158	9,52,800.57
Govt	8111701	88773989	11,60,016.37
Selfemployeed	8261758	75313288	11,19,741.81
White-collar	10114656	103930055	14,41,073.93
Businessman	17387832	186959919	25,39,390.31
Total	55315410	575914439	78,43,382.23

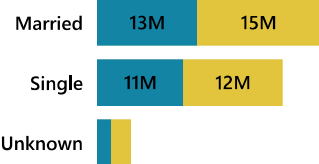
Sum of Revenue by IncomeGroup and gender



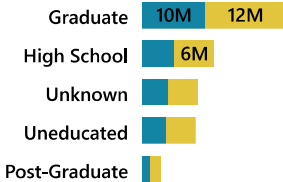
Sum of Revenue by AgeGroup and gender



Sum of Revenue by marital\_status and gender



Sum of Revenue by education\_level and gender



Top 5 state

