
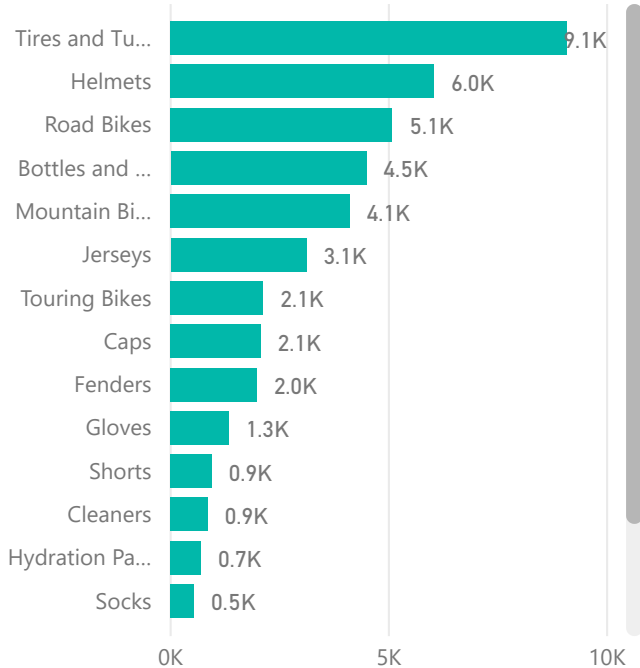




Total Orders by CategoryName



Total Orders by SubcategoryName



ProductName	Total Order	Return Rate
Water Bottle - 30 oz.	3983	1.9%
Patch Kit/8 Patches	2952	1.6%
Mountain Tire Tube	2846	1.6%
Road Tire Tube	2173	1.5%
Sport-100 Helmet, Red	2099	3.3%
AWC Logo Cap	2062	1.1%
Sport-100 Helmet, Blue	1995	3.3%
Fender Set - Mountain	1975	1.4%
Sport-100 Helmet, Black	1940	2.7%
Mountain Bottle Cage	1896	2.0%
Road Bottle Cage	1668	1.7%
Touring Tire Tube	1364	1.6%
HL Mountain Tire	1305	3.8%
ML Mountain Tire	1059	1.3%
LL Road Tire	957	2.3%
ML Road Tire	868	1.5%
Touring Tire	863	1.2%
Bike Wash - Dissolver	850	1.5%
HL Road Tire	795	3.5%
LL Mountain Tire	788	2.5%
Hydration Pack - 70 oz.	695	3.6%
Mountain-200 Black, 46	528	3.2%
Mountain-200 Black, 42	524	3.6%
Mountain-200 Silver, 38	522	2.3%
Mountain-200 Silver, 46	521	2.1%
Mountain-200 Black, 38	519	2.9%
Total	22534	2.1%

Product Detail

Monthly Revenue



Monthly Order



Monthly Returns



Top Product (Orders)

Water Bottle - 30 oz.

Top Product (Profit)

Mountain-200 Black, 46

- Select all
- Europe
- North America
- Pacific





Road Tire Tube

-0.90



Average Retail Price

Adjusted Price

213

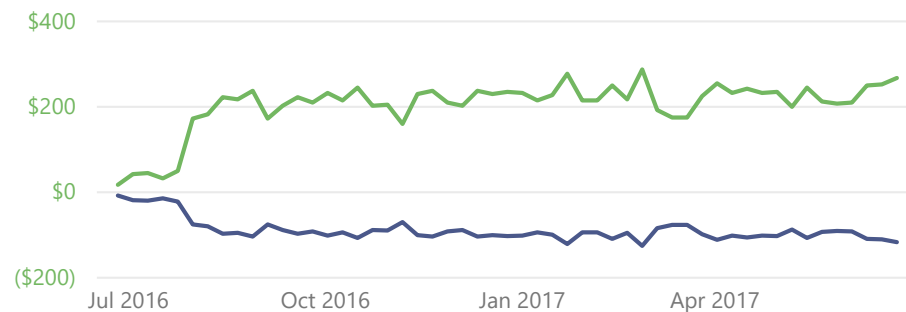
Value	Color
0 to 213	Green
213 to 234	Grey

\$1.67K

\$0.00K \$1.80K

A semi-circular gauge with a red arc. The number 6 is in the center. The arc starts at 0 on the left and ends at 4 on the right.

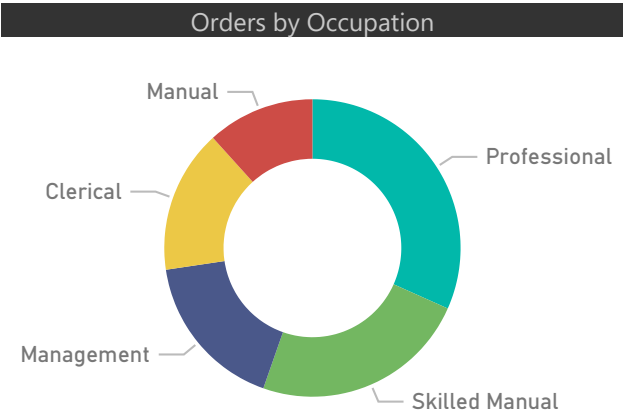
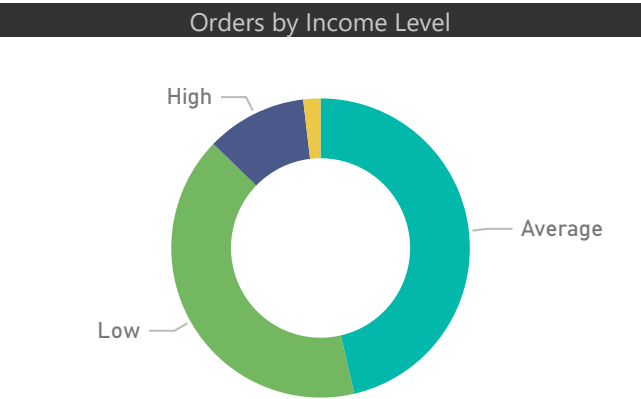
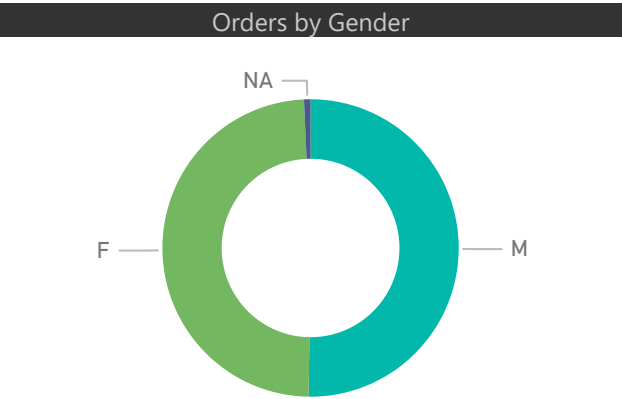
● Total Profit ● Adjusted Profit



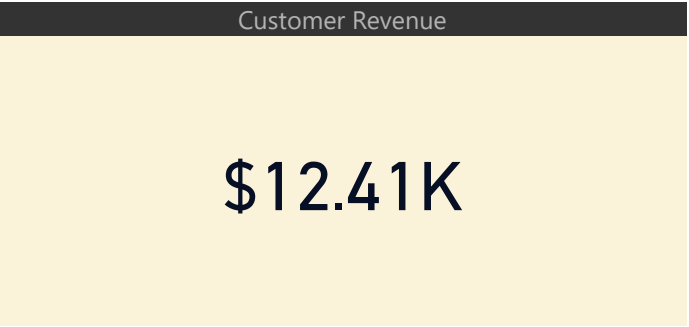
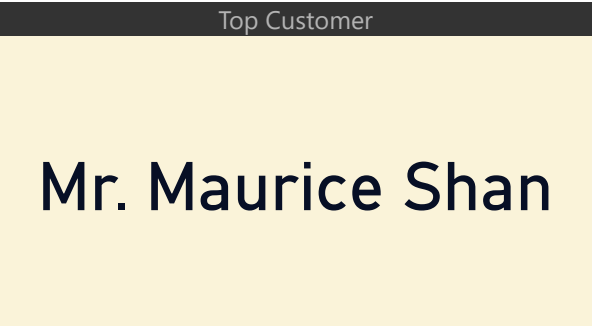
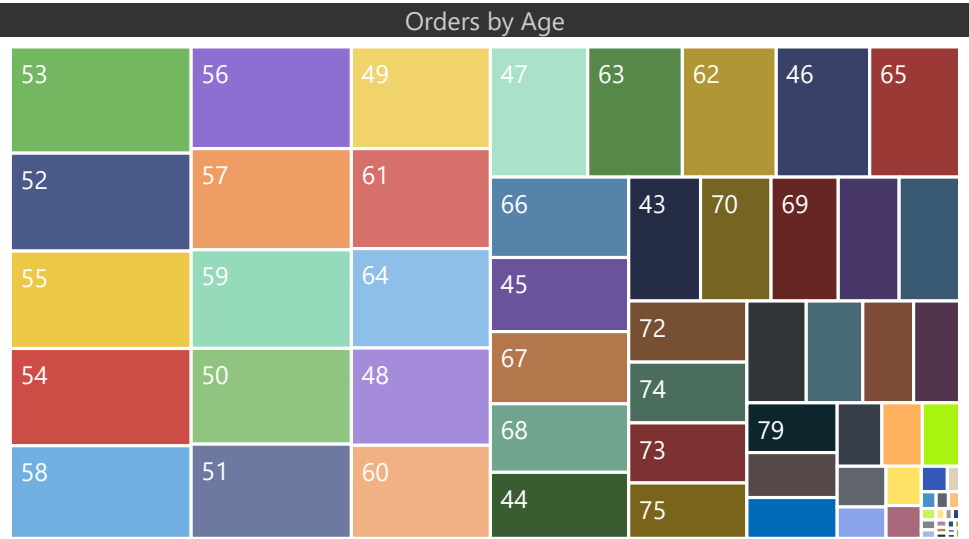
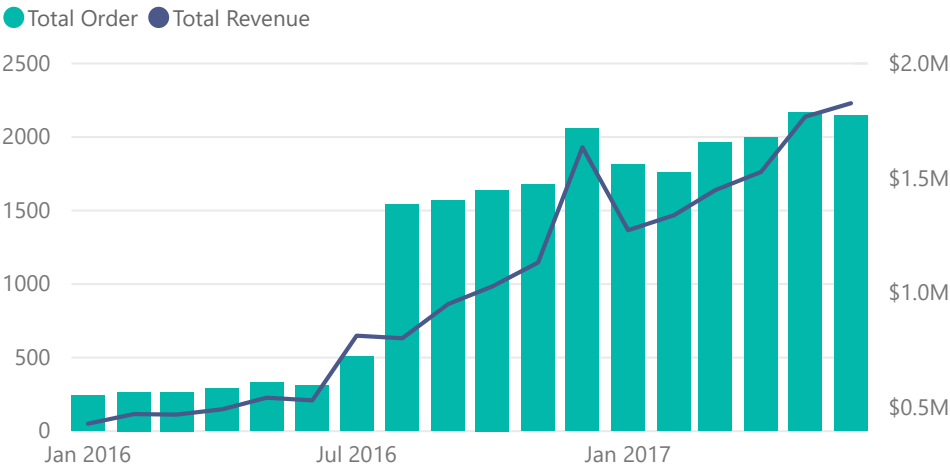
The chart displays the daily count of new COVID-19 cases in the Netherlands. The data shows a highly volatile pattern with several distinct waves. The first major wave occurred in late August 2020, peaking at 4 cases. This was followed by a period of relative stability with smaller peaks. A second, more significant wave began in late January 2021, reaching a peak of 4 cases. After a decline, a third wave emerged in late April 2021, peaking at 3 cases. The data ends in May 2021 with a count of 2 cases.

Date	Number of New Cases
Aug 2020	1
Sep 2020	2
Oct 2020	4
Nov 2020	1
Dec 2020	2
Jan 2021	1
Feb 2021	3
Mar 2021	2
Apr 2021	1
May 2021	3
Jun 2021	1
Jul 2021	2

FullName_CC	Total Order	Total Revenue
Mr. Maurice Shan	6	\$12,407.95
Mrs. Janet Munoz	6	\$12,015.39
Mrs. Lisa Cai	7	\$11,330.44
Mrs. Lacey Zheng	7	\$11,085.74
Mr. Jordan Turner	7	\$11,022.38
Mr. Larry Munoz	7	\$10,852.04
Mrs. Ariana Gray	6	\$10,391.42
Mr. Marco Lopez	6	\$10,289.68
Mr. Franklin Xu	5	\$10,164.34
Mrs. Margaret He	4	\$9,266.74
Mrs. Kaitlyn Henderson	4	\$9,258.92
Mrs. Nichole Nara	4	\$9,234.66
Mr. Randall Dominguez	4	\$9,210.36
Mrs. Rosa Hu	4	\$9,201.20
Adriana Gonzalez	4	\$9,195.69
Mrs. Dominique Prasad	6	\$9,180.93
Mrs. Brandi Gill	4	\$9,166.18
Mr. Brad She	4	\$9,161.01
Mr. Francisco Sara	4	\$9,125.54
Mr. Kevin Coleman	4	\$7,750.53
Mr. Johnathan Suri	4	\$7,721.33
Mrs. Crystal Zeng	4	\$7,706.81
Mrs. Felicia Blanco	4	\$7,669.66
Mrs. Jill Suarez	4	\$7,652.61
Mr. Preston Raman	4	\$7,599.49
Mr. Willie Xu	4	\$7,353.55
Mrs. Abby Subram	4	\$7,308.39
Mr. Lance Blanco	4	\$7,207.07
Mrs. Audrey Blanco	4	\$7,139.17
Mr. Ricky Navarro	3	\$7,119.63
Mr. Eddie Dominguez	3	\$7,044.38
Mrs. Molly Madan	3	\$7,043.25
Mr. Jarrod Mehta	3	\$7,038.37
Ms. Susan Zhou	3	\$7,027.98
Mr. Brent Zhang	3	\$7,018.99
Ms. Alyssa Bradley	3	\$7,018.84
Mrs. Cheryl Jiménez	3	\$7,009.84
Mrs. Mary Carter	3	\$7,006.71
Mr. Corey Anand	3	\$7,004.97
Ms. Kristin Jai	3	\$7,003.54
Mr. Julian Wood	3	\$6,978.45
Mr. Todd Wang	3	\$6,977.05
Mr. Shane Sanchez	3	\$6,966.98
Total	353	\$751,130.39



Orders and Revenue by Month



Executive Summary ➔