

HR ANALYTICS DASHBOARD

Male
882

Female
588

Avg Years In
Current Role

4

Avg Years At
Company

7

Total Employee

1470

Total Attrition

237

Attrition Rate

16%

Avg Salary

\$7K

Avg Age

37

Department

Human
Resources

Research &
Development

Sales

PerformanceRating

3

4

OverTime

No

Yes

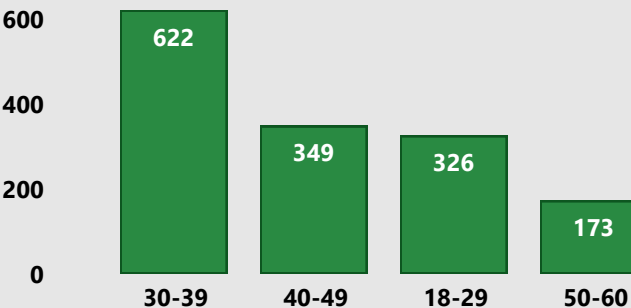
Employee By MaritalStatus

Married
673

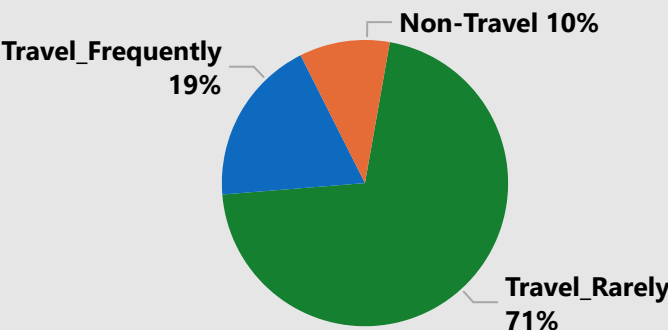
Single
470

Divorced
327

Employee By AgeGroup



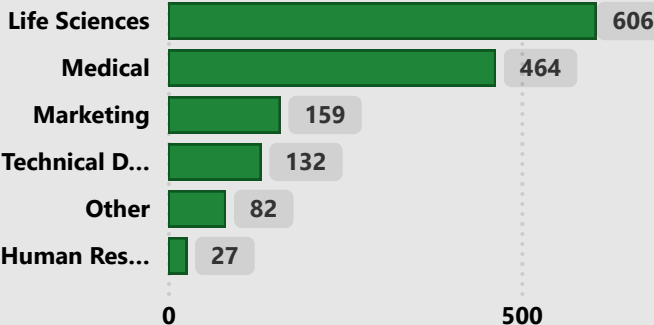
Employee By BusinessTravel



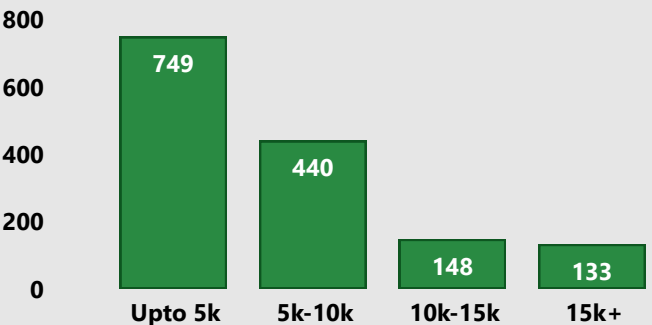
Employee by Job Role and Job Level

JobRole	1	2	3	4	5	Total Employee
Sales Executive		233	79	14		326
Research Scientist	234	57	1			292
Laboratory Technician	200	56	3			259
Manufacturing Director		90	45	10		145
Healthcare Representative		78	44	9		131
Manager			12	47	43	102
Sales Representative	76	7				83
Research Director			28	26	26	80
Human Resources	33	13	6			52
Total Employee	543	534	218	106	69	1,470

Employee By EducationField



Employee By SalarySlab



Employee By YearsAtCompany

