

E COMMERCE SALES DASHBOARD

438K

Sum of Amount

37K

Sum of Profit

5615

Sum of Quantity

121K

Sum of AOV

Qtr 1

Qtr 2


Qtr 3

Qtr 4

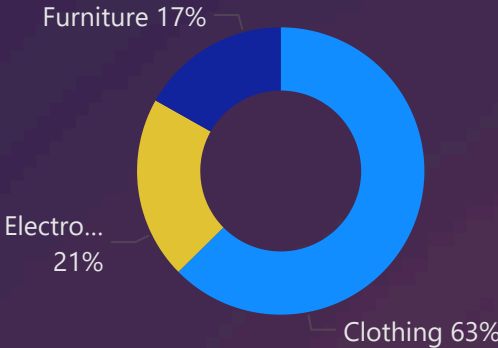
All



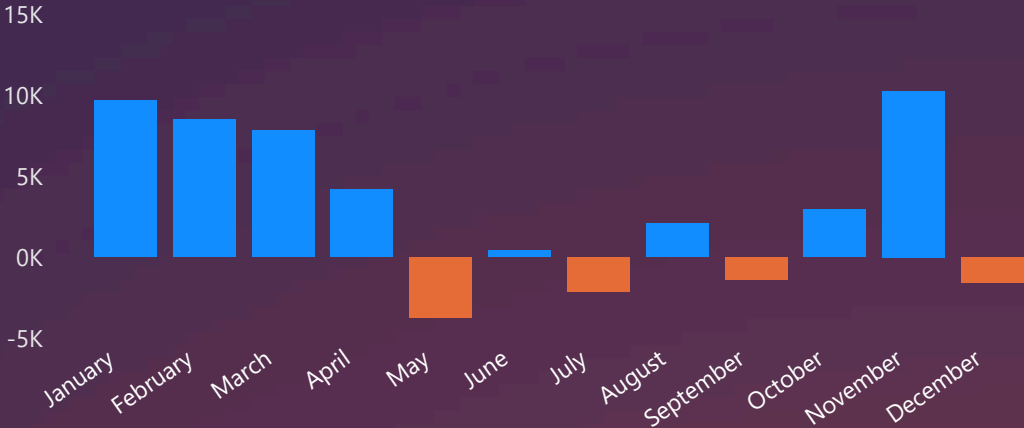
Sum of Amount by State



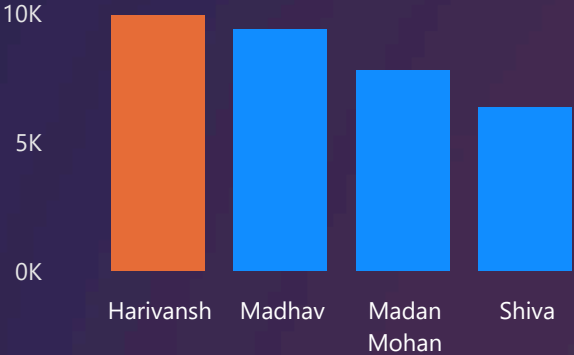
Sum of Quantity by Category



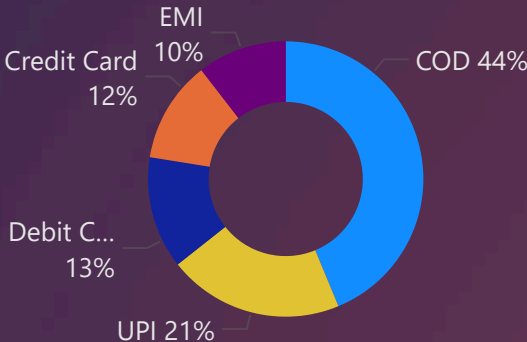
Profit by Month



Sum of Amount by CustomerName



Sum of Quantity by PaymentMode



Sum of Profit by Sub-Category



E COMMERCE SALES DASHBOARD

161K

Sum of Amount

26K

Sum of Profit

2008

Sum of Quantity

44K

Sum of AOV

Qtr 1

Qtr 2

Qtr 3

Qtr 4

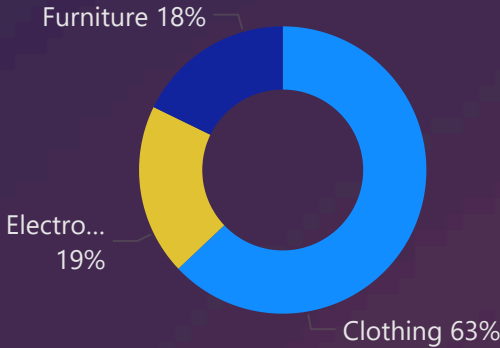
All




Sum of Amount by State



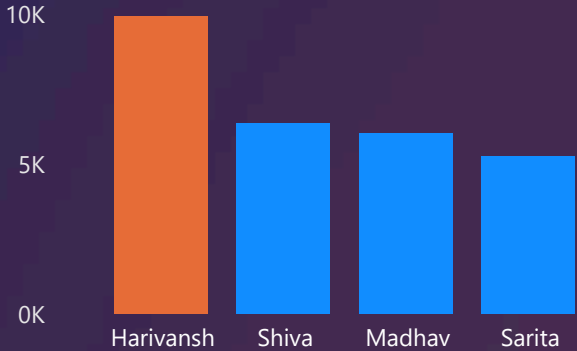
Sum of Quantity by Category



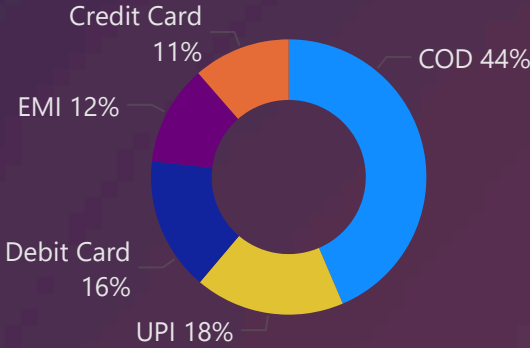
Profit by Month




Sum of Amount by CustomerName



Sum of Quantity by PaymentMode



Sum of Profit by Sub-Category



E COMMERCE SALES DASHBOARD

87K

Sum of Amount

882

Sum of Profit

1181

Sum of Quantity

24K

Sum of AOV

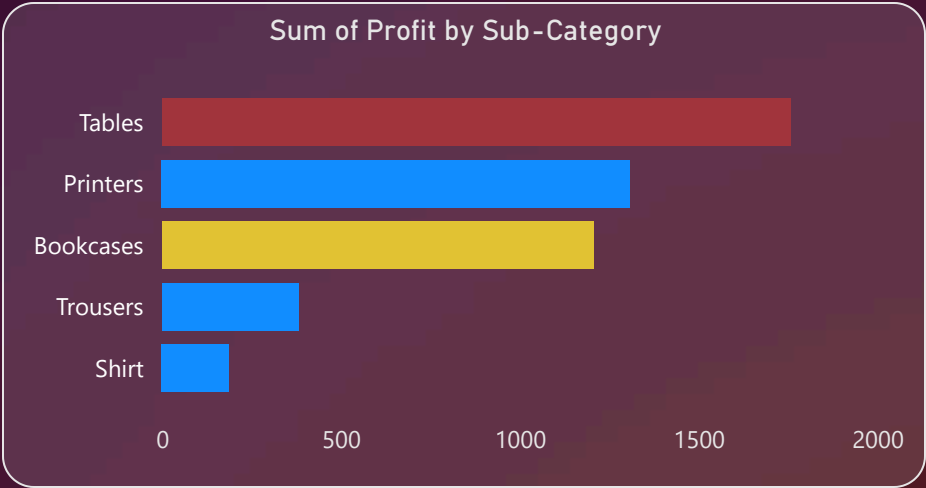
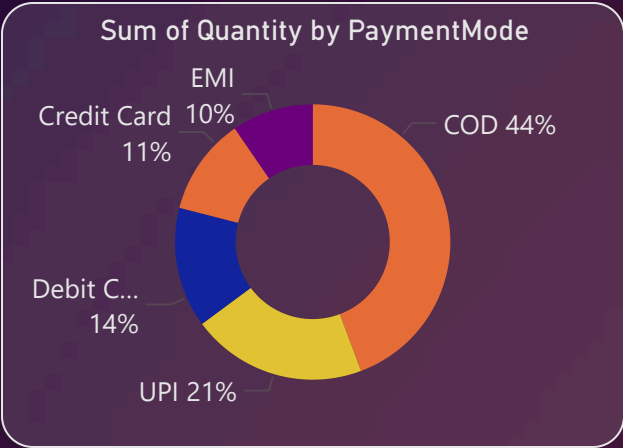

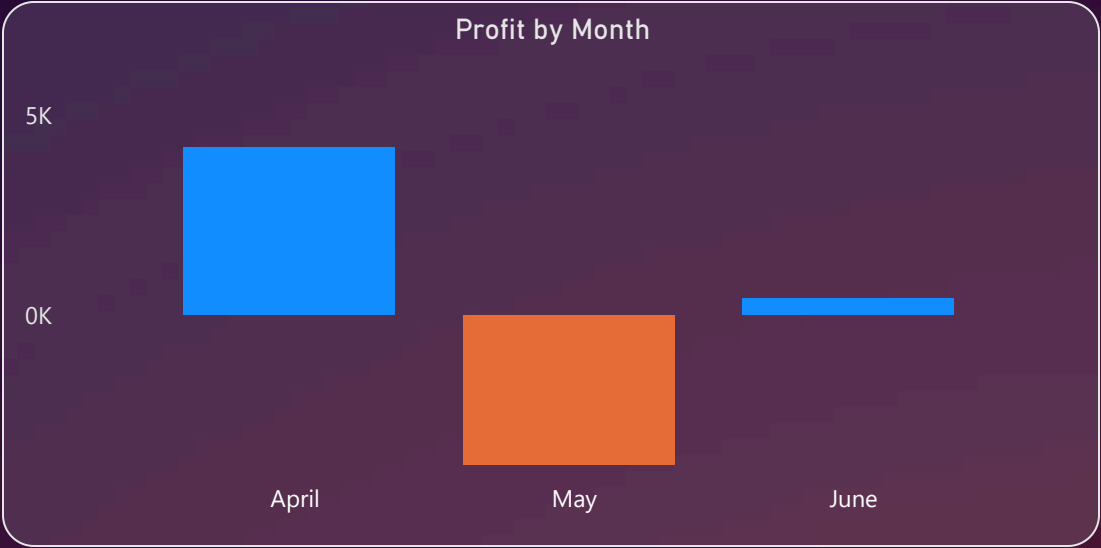
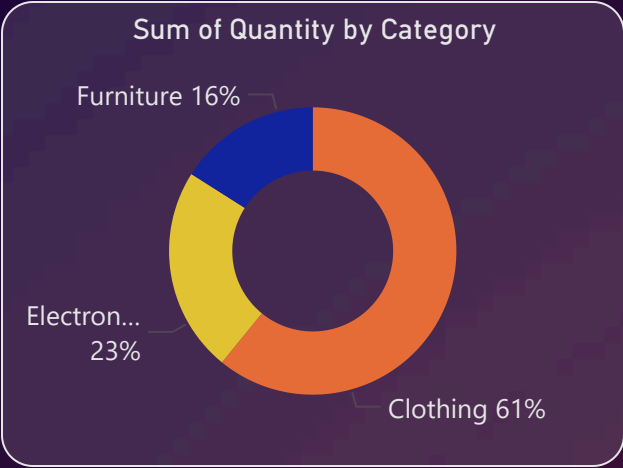
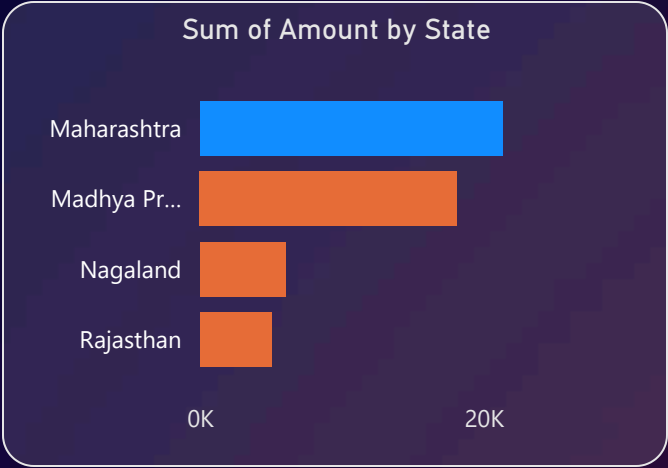
Qtr 1

Qtr 2

Qtr 3

Qtr 4

All ▾



E COMMERCE SALES DASHBOARD

72K

Sum of Amount

-1469

Sum of Profit

1017

Sum of Quantity

19K

Sum of AOV

Qtr 1

Qtr 2

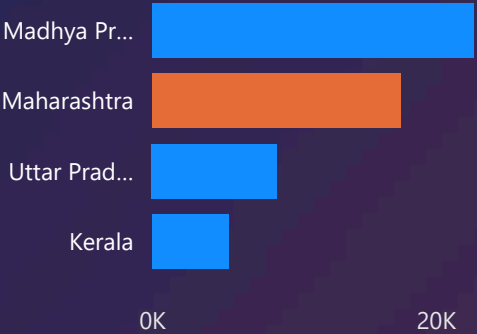
Qtr 3

Qtr 4

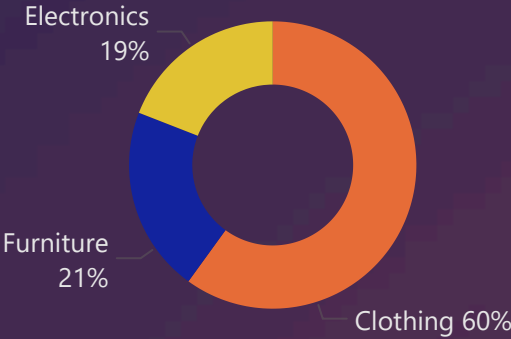
All




Sum of Amount by State



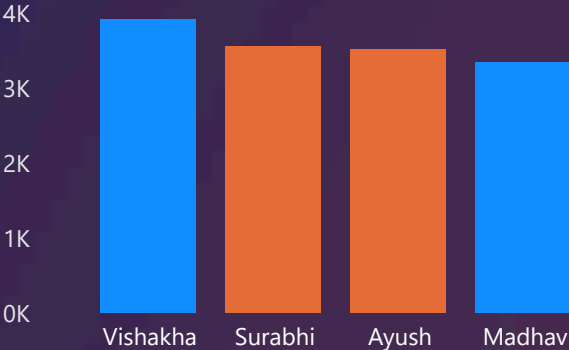
Sum of Quantity by Category



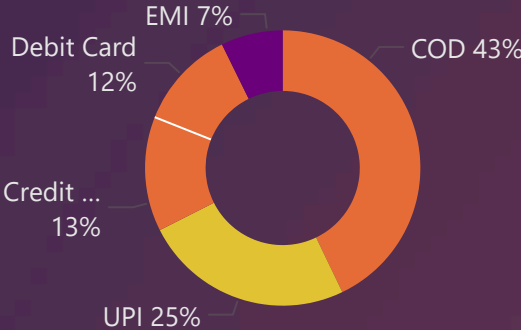
Profit by Month



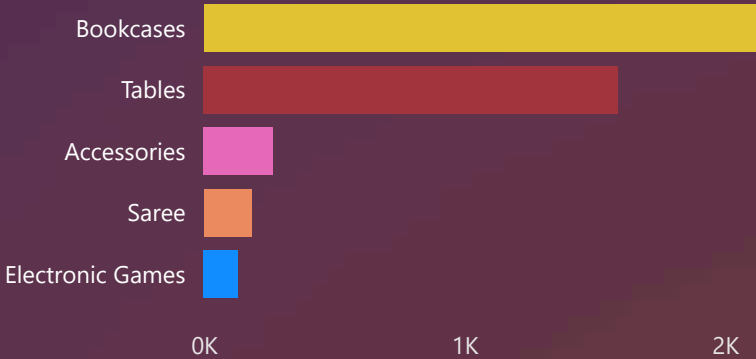
Sum of Amount by CustomerName



Sum of Quantity by PaymentMode



Sum of Profit by Sub-Category



E COMMERCE SALES DASHBOARD

118K

Sum of Amount

12K

Sum of Profit

1409

Sum of Quantity

33K

Sum of AOV

Qtr 1

Qtr 2

Qtr 3

Qtr 4

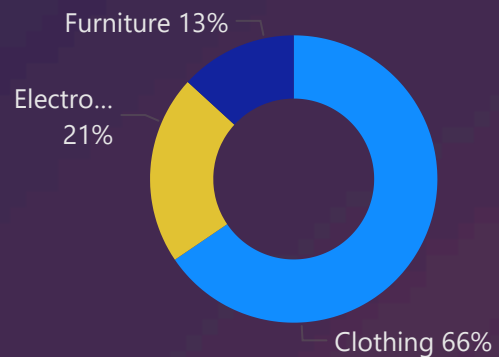
All




Sum of Amount by State



Sum of Quantity by Category



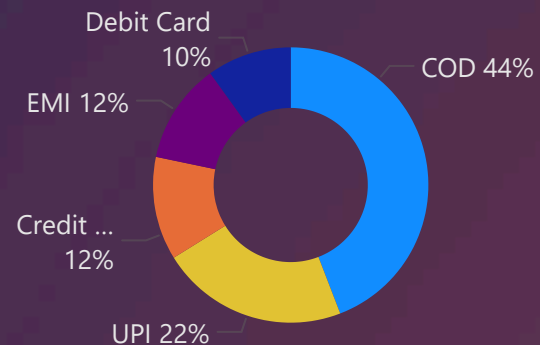
Profit by Month



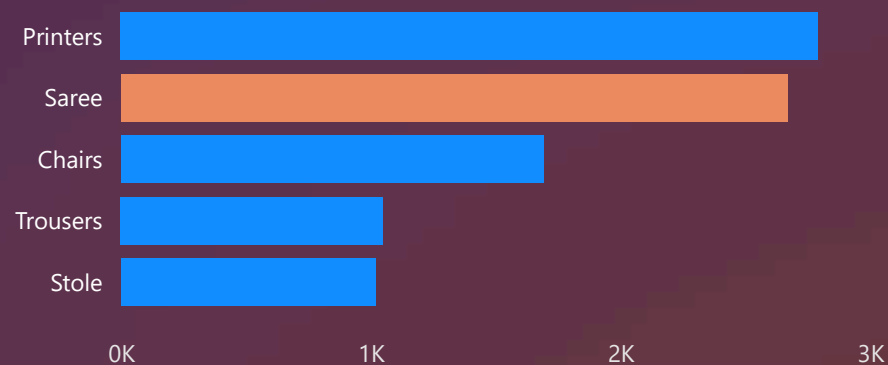
Sum of Amount by CustomerName



Sum of Quantity by PaymentMode



Sum of Profit by Sub-Category



E COMMERCE SALES DASHBOARD

23K

Sum of Amount

1958

Sum of Profit

290

Sum of Quantity

6664

Sum of AOV

Qtr 1

Qtr 2

Qtr 3

Qtr 4

Delhi

Sum of Amount by State

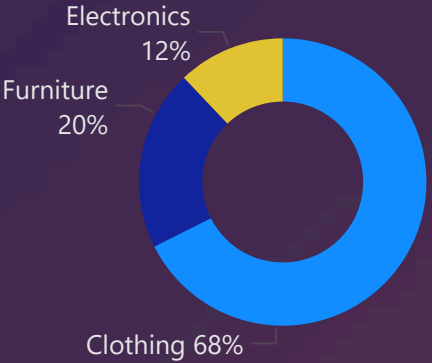
Delhi



0K

20K

Sum of Quantity by Category



Profit by Month

2K

1K

0K

-1K

January

February

December

Sum of Amount by CustomerName

6K

4K

2K

0K

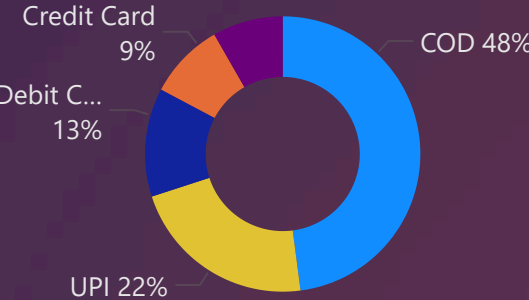
Madhav

Jay

Diwakar

Amruta

Sum of Quantity by PaymentMode



Sum of Profit by Sub-Category

Bookcases

Phones

Printers

Accessories

Stole

0

200

400

600

800

E COMMERCE SALES DASHBOARD

8863

Sum of Amount

1325

Sum of Profit

111

Sum of Quantity

1985

Sum of AOV

Qtr 1

Qtr 2

Qtr 3


Qtr 4

Haryana



Sum of Amount by State

Haryana

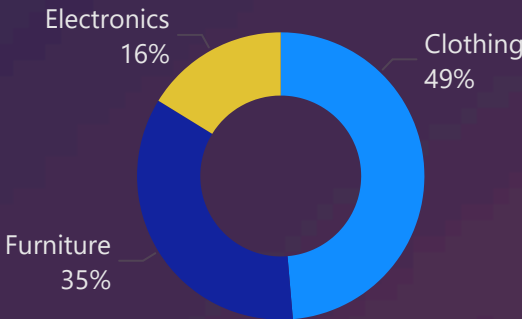


0K

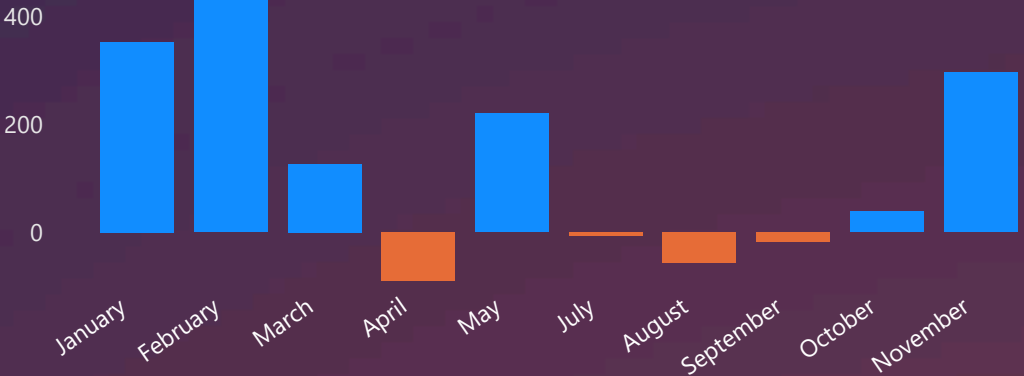
5K

10K

Sum of Quantity by Category



Profit by Month



Sum of Amount by CustomerName

2K

1K


0K

Mukesh

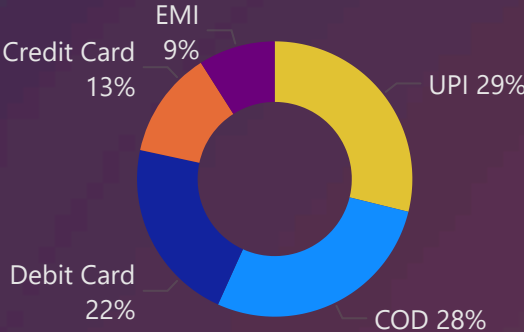
Anjali

Mohan

Ankit



Sum of Quantity by PaymentMode



Sum of Profit by Sub-Category

