

SuperStore Sales Dashboard

Sales
1.57M

Quantity
22K

Profit
175K

Avg. Ship Days
4

Sales by Category

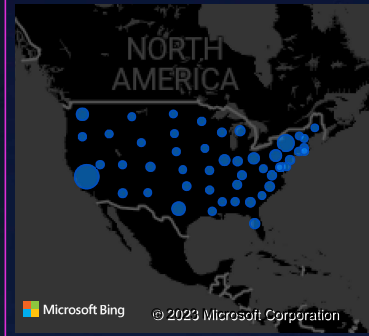


Central East South West

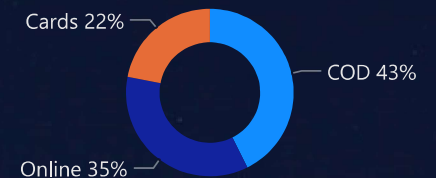
Returns by Category



Sales, Profit and Quantity by State




Sales by Payment Mode



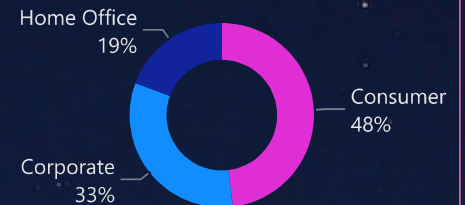
Sales by Sub-Category




Monthly Profit by Year




Sales by Segment



Sales by Ship Mode



Monthly Sales by Year



Sales by Region

