

Supplier Quality Performance Analysis

Select all

2013

2014

Plant ▼

All▼

Material Type ▼


All▼

- ☐ Impact
- ☐ No Impact
- ☐ Rejected

Vendor ▼

All▼

Defect Insights

 Very High Defects! Immediate attention required.

Total Defect Qty

56M

Total Downtime (in min)

22.67

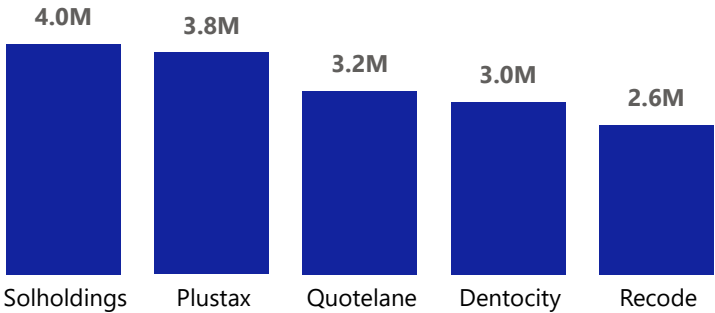
Average Rejection Rate

47.8%

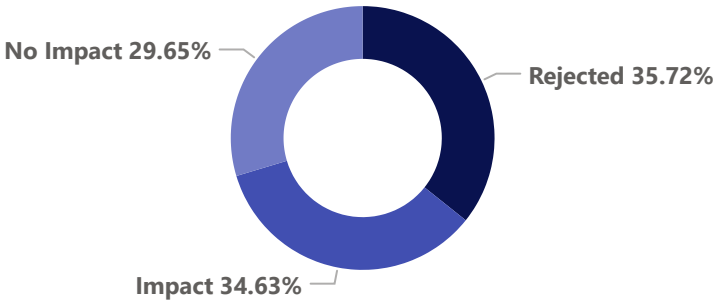
YoY Change %

43.2%

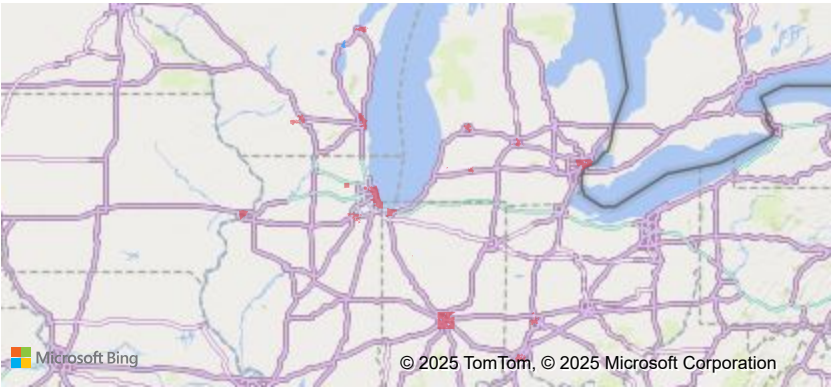
Top 5 Defected Vendors



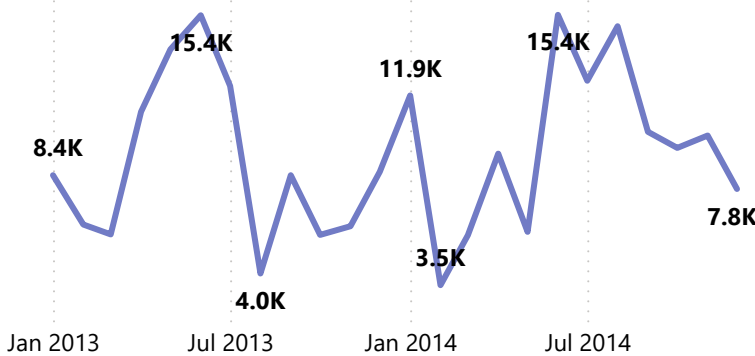
Defect Type Distribution



Total Defects by Plant



Trend Over Time



Breakdown by Category, Plant, Material

Defect Type

Impact

No Impact

Rejected

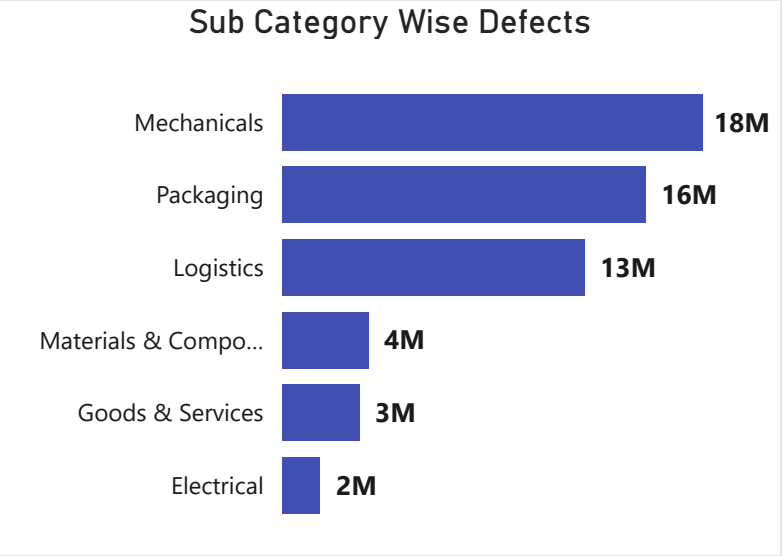
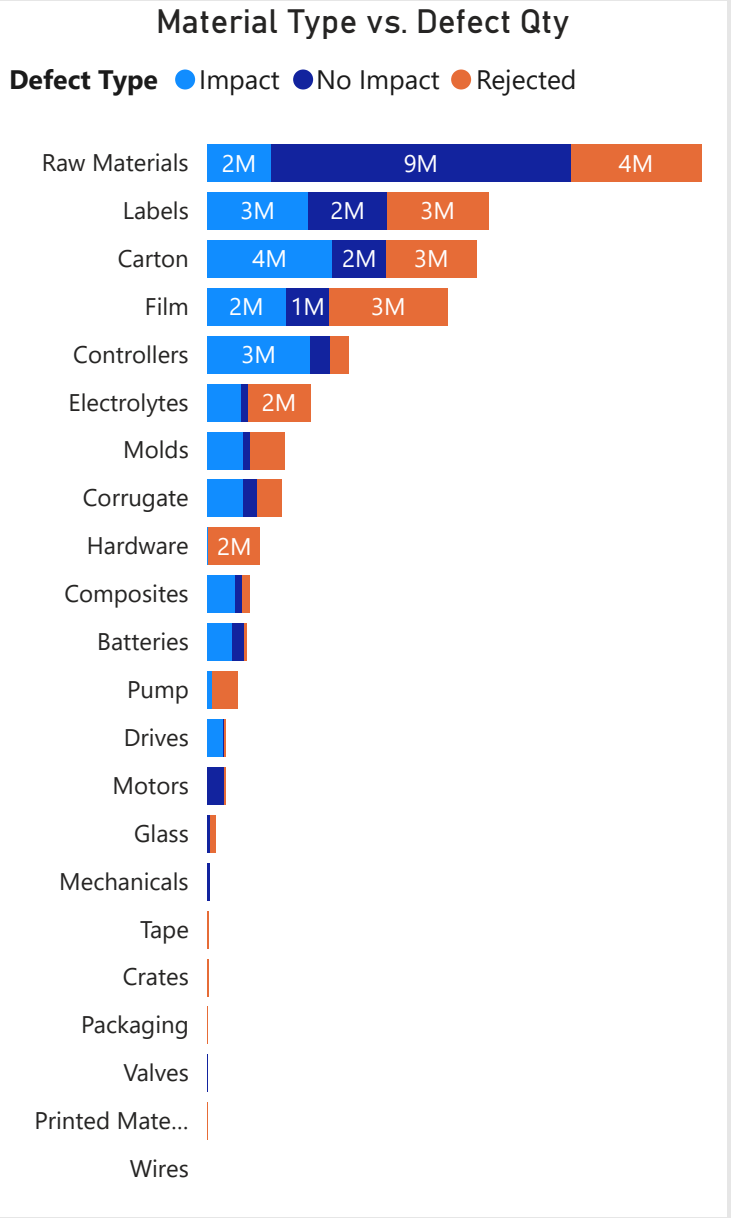
Material Type

All

MonthYear

All

Vendor	Material Type	Total Defects	Category
acequote	Raw Materials	1002	Packaging
Alphadax	Film	6257	Mechanicals
Anmedia	Raw Materials	12301	Mechanicals
Anzammedia	Raw Materials	25	Goods & Services
Aptaxon	Corrugate	12816	Materials & Componen
Aptaxon	Raw Materials	27611	Materials & Componen
apzone	Raw Materials	3338	Mechanicals
Bamgeohigh	Raw Materials	0	Logistics
bamity	Raw Materials	21197	Goods & Services
Total		56010955	



Plant	Vendor	Total Defects	Vendor Rank	Defect Alert
Springfield, IL	Plustax	3165787	1	⚠ High
Rockford, IL	Instrip	1828023	1	⚠ High
Detriot, MI	Bamtechnol ogy	1806399	1	⚠ High
Northbrook, IL	Planethouse	1675971	1	⚠ High
Monon, IN	Dentocity	1641410	1	⚠ High
Indianapolis, IN	Subdrill	1170481	1	⚠ High
Total		56010955	1	

Time Intelligence & Forecasting

Plant ▼

All ▼

Vendor ▼

All ▼

Year ▼

☐ Select all

☐ 2013

☐ 2014

Month ▼

☐ Select all

☐ Apr

☐ Aug

☐ Dec

☐ Feb

☐ Jan

☐ Jul

☐ Jun

☐ Mar

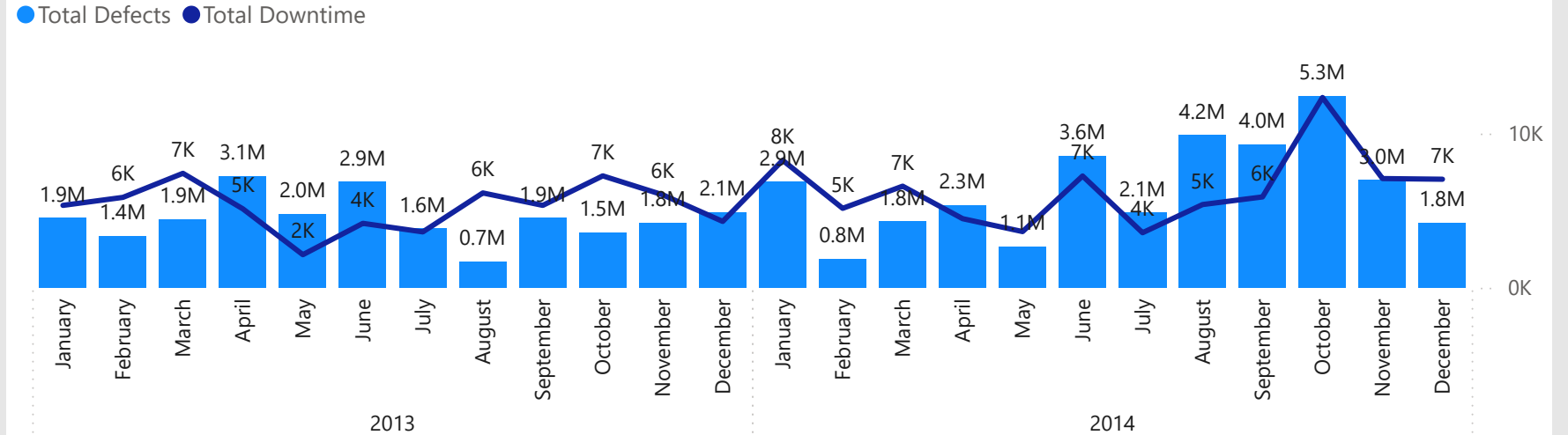
☐ May

☐ Nov

☐ Oct

☐ Sep

Defect & Downtime by Month



Defect Qty Projection

