

blinkit
India's Last Minute App

Outlet Location...
All

Outlet Size
All

Item Type
All

\$472.13K
TOTAL SALES

\$141
AVG SALES

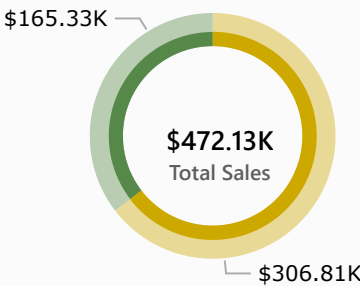
3.9
AVG RATING

3350
NO OF ITEMS

Avg Sales
Total Sales
No of Items
Avg Rating

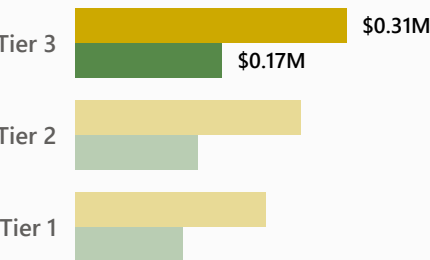
FAT CONTENT

Low Fat Regular

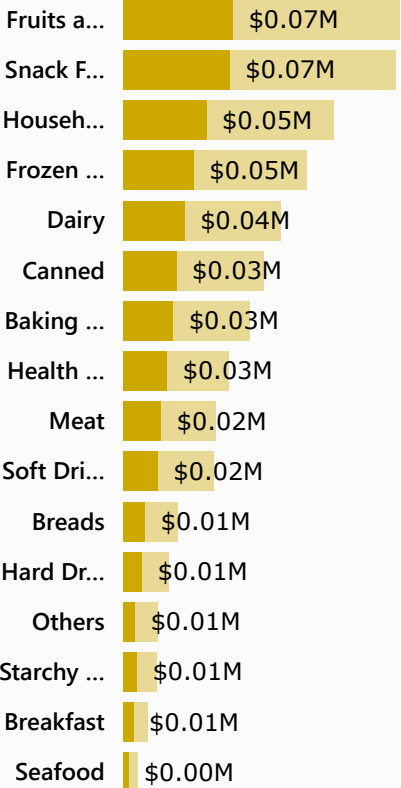


FAT BY OUTLET

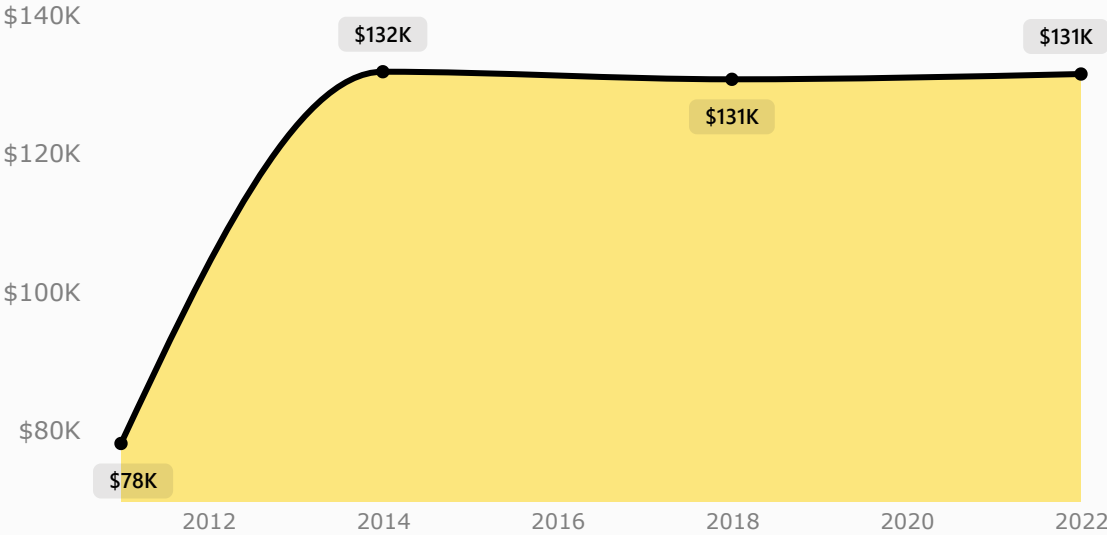
Low Fat Regular



ITEM TYPE

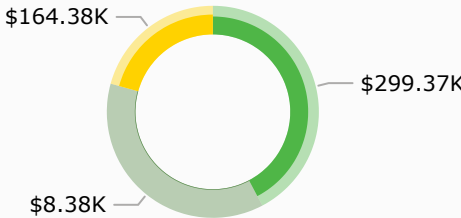


OUTLET ESTABLISHMENT

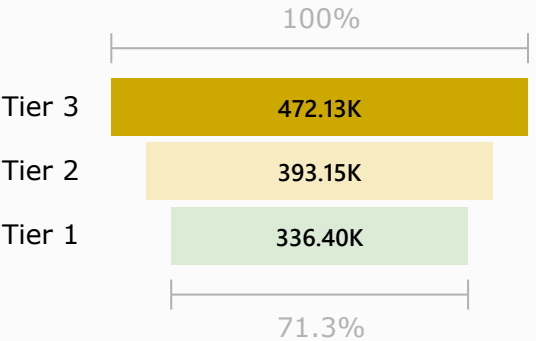


OUTLET SIZE

Medium Small High



OUTLET LOCATION



OUTLET TYPE

Outlet Type	Total Sales	No of Items	Avg Sales	Avg Rating	Item Visibility
Supermarket Type3	\$1,30,714.67	935	\$139.8017910160428	3.91	54.80
Supermarket Type1	\$1,31,809.02	932	\$141.4259824034335	3.91	55.88
Supermarket Type2	\$1,31,477.78	928	\$141.678638362069	3.93	56.62
Grocery Store	\$78,131.57	555	\$140.7775974774775	3.92	56.31