


Build visuals with your data

Select or drag fields from the **Data** pane onto the report canvas.



Food & Beverage Sales Analysis Dashboard

Total Revenue

17.91M

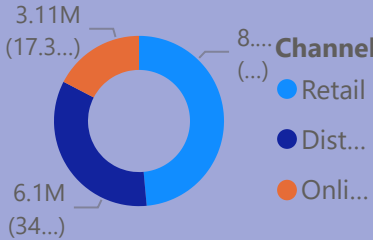
ATP

340.7

Total Orders

52.6K

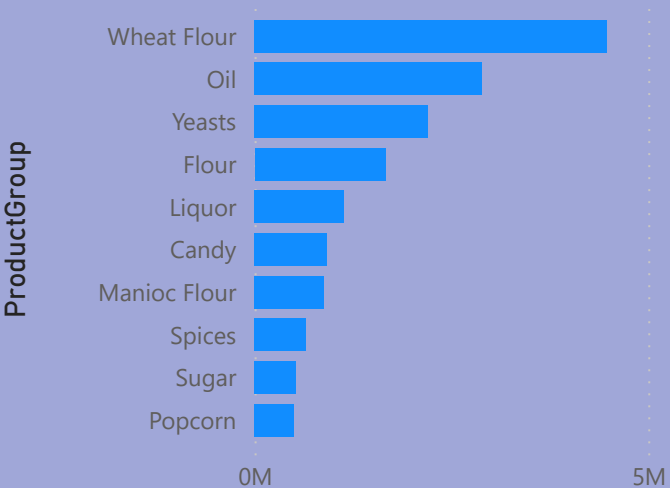
Revenue by Channel



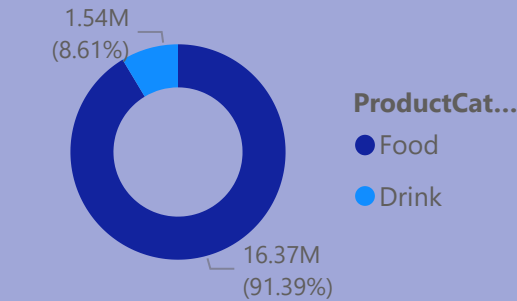
Revenue and Orders by Quarter



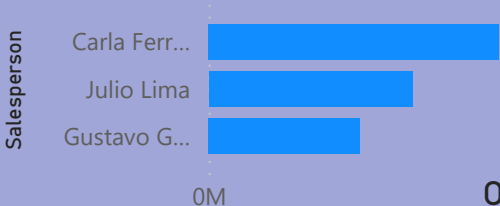
Revenue by ProductGroup



Revenue by ProductCategory



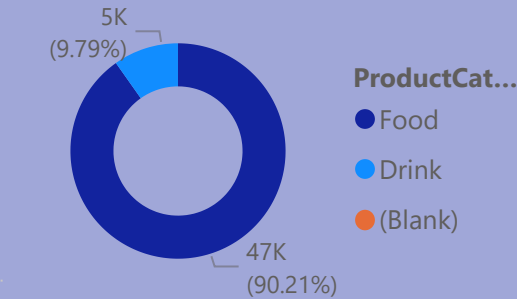
Revenue by Salesperson



Orders by Salesperson



Orders by ProductCategory



Salesperson	Orders	Average Ticket Price	Revenue
Carla Ferreira	9570	491.89	47,07,402.
Estevan Souza	1455	240.48	3,49,897.
Felipe Goncalves	6285	266.72	16,76,337.
Gustavo Barros	2497	265.99	6,64,172.
Gustavo Gomes	6790	360.40	24,47,136.
Isabella Sousa	1772	491.14	8,70,301.
Julia Silva	2973	219.33	6,52,072.
Julieta Gomes	99	263.17	26,053.
Julio Lima	10022	329.42	33,01,482.
Kaua Araujo	2429	338.17	8,21,424.
Leonardo Cardoso	5901	272.45	16,07,711.
Total	52560	340.74	1,79,09,232.