

Sign In

WSO2



Introduction

This document presents the steps required to log in to the TypingDNA dashboard


Log In steps with username and passwords

1. Access the link <https://www.typingdna.com/clients/login>

typingdna

Log in

Need a TypingDNA account? [Sign up.](#)

 Log in with Google

OR

Email

Password

[Forgot password?](#) **Log in**

-
2. Select Log in with Google

 Log in with Google

3. Follow the instructions from the google screen to log in with your Google account
4. Select the API key and API secret from the Dashboard page.

Authentication API Dashboard

Feel free to use your authentication requests for any project you have. Can't wait to see what you will build.

Authentication API Credentials

apiKey 747c9232b4663f2a39b3787cc9e1fbbd

primary apiSecret 


Log In steps with Google

1. Access the link <https://www.typingdna.com/clients/login>

typingdna

Log in

Need a TypingDNA account? [Sign up.](#)

 Log in with Google

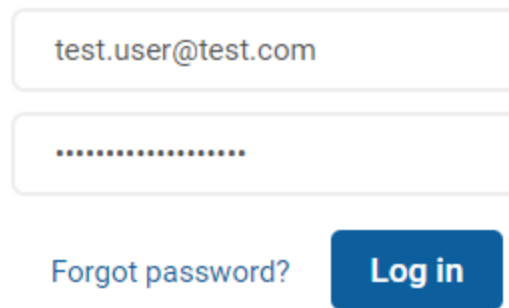
OR

Email

Password

[Forgot password?](#) **Log in**

2. Enter your username and password



test.user@test.com

.....

[Forgot password?](#) [Log in](#)

3. Click on the Log in button

4. Select the API key and API secret from the Dashboard page.

Authentication API Dashboard

Feel free to use your authentication requests for any project you have. Can't wait to see what you will build.

Authentication API Credentials

apiKey 747c9232b4663f2a39b3787cc9e1fbbd

primary apiSecret 