

Credit Card Transaction Report

Revenue

55M

Total Interest

12M

Trans Amount

7.84M

Trans Count

656K

Q4

Q3

Q2

Q1

Week_Start_Date

All

F

M

Med

Low

High

Silver

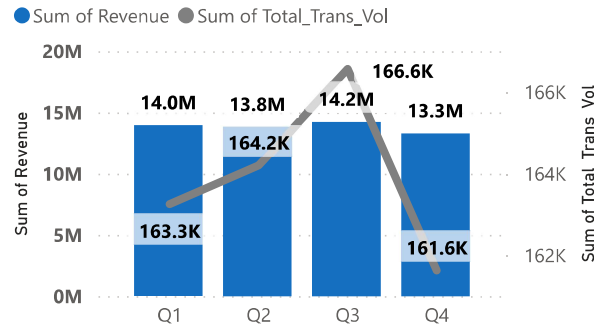
Blue

Gold

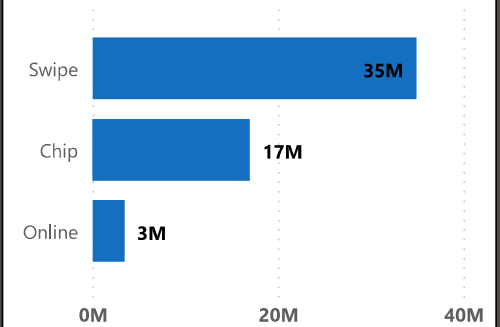
Platinum

Card_Category	Sum of Revenue	Sum of Total_Trans_Amt	Sum of Interest_Earned
Blue	46139398	36957875	64,95,887.74
Silver	5586332	4586746	8,12,081.28
Gold	2454072	2024078	3,73,784.16
Platinum	1135608	953314	1,61,629.05
Total	55315410	44522013	78,43,382.23

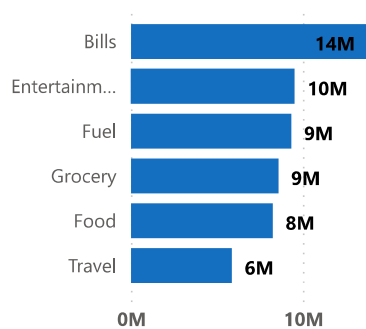
QTR Revenue and total trans counts



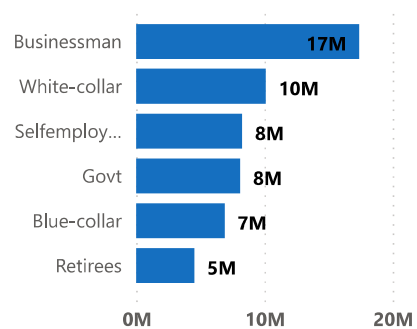
Revenue by Use ChipType



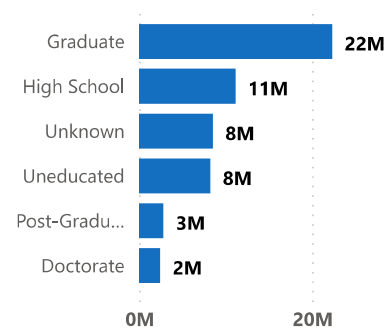
Revenue by Exp Type



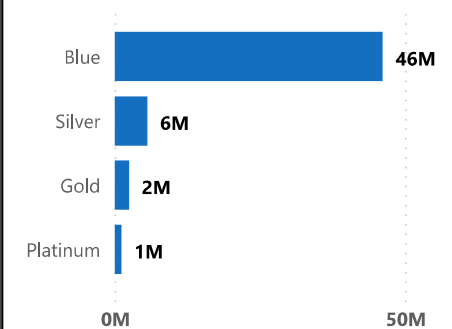
Revenue by Customer Job Type




Revenue by Education Type



Revenue by Card Category

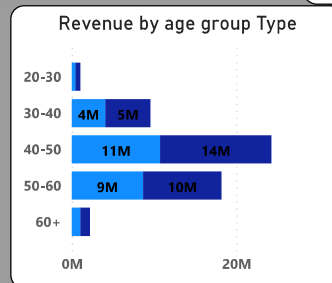
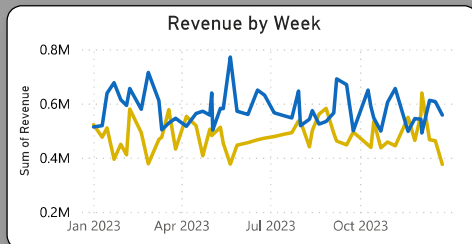


Credit Card Customer Report



Week_Start_Date

All



Customer_Job	Sum of Revenue	Sum of Interest_Earned	Sum of Income
Businessman	17387832	25,39,390.31	186959919
White-collar	10114656	14,41,073.93	103930055
Govt	8111701	11,60,016.37	88773989
Selfemployeed	8261758	11,19,741.81	75313288
Total	55315410	78,43,382.23	575914439

