



Credit Card Transaction Report

Q4

Q3

Q2

Q1

Week_Start_Date

All



Revenue

55M

Amount

45M

Count

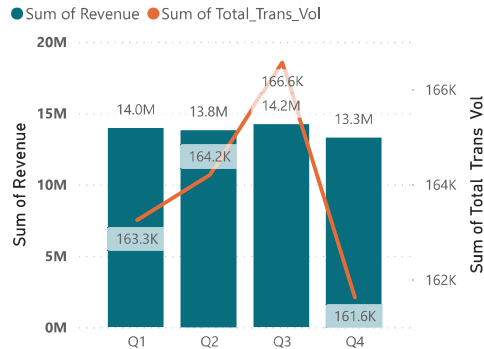
656K

Total Interest

8M

Card_Category	Sum of Revenue	Sum of Total_Trans_Amt	Sum of Interest_Earned
Blue	4,61,39,397.74	36957875	6495888
Gold	24,54,072.16	2024078	373784
Platinum	11,35,608.05	953314	161629
Silver	55,86,332.28	4586746	812081
Total	5,53,15,410.23	44522013	7843382

QTR Revenue and total transaction count



F

M

Silver

Blue

Gold

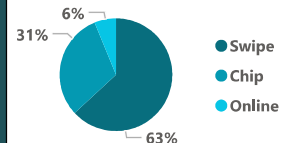
Platinum

Medium

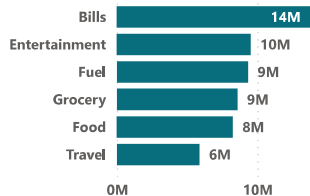
Low

High

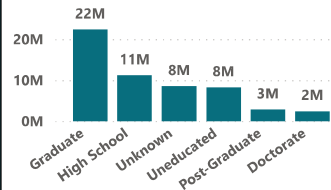
Revenue by Payment mode



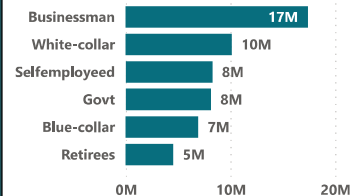
Revenue by Expenditure Type



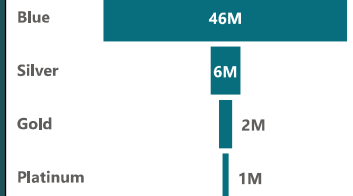
Revenue by Education



Revenue by Job



Revenue by Cards





Credit Card Customer Report

Revenue

55M

Income

576M

Total Interest

8M

CSS

3.19

Q4

Q3

Q2

Q1

AgeGroup

All

M

30M

F

25M

Medium

Low

High

Customer_Job	Sum of Income	Sum of Revenue	Sum of Interest_Earned
--------------	---------------	----------------	------------------------

Blue-collar	72262158	69,04,278.57	952801
-------------	----------	--------------	--------

Businessman	186959919	1,73,87,832.31	2539390
-------------	-----------	----------------	---------

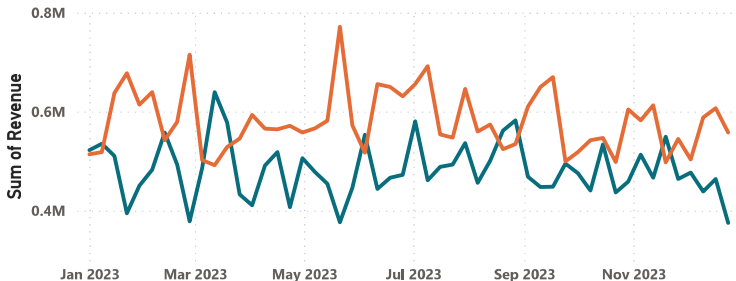
Govt	88773989	81,11,701.37	1160016
------	----------	--------------	---------

Retirees	48675030	45,35,184.24	630359
----------	----------	--------------	--------

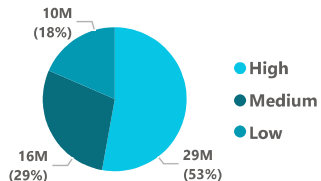
Selfemployed	75313288	82,61,757.81	1119742
--------------	----------	--------------	---------

White-collar	103930055	1,01,14,655.93	1441074
--------------	-----------	----------------	---------

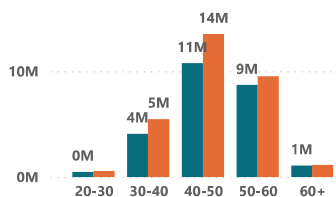
Revenue by Week



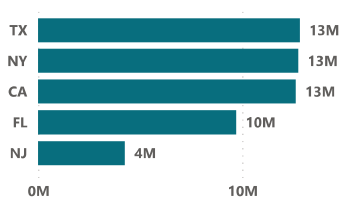
Revenue by Income Group



Revenue by Age



Top 5 States



Revenue by Dependents

