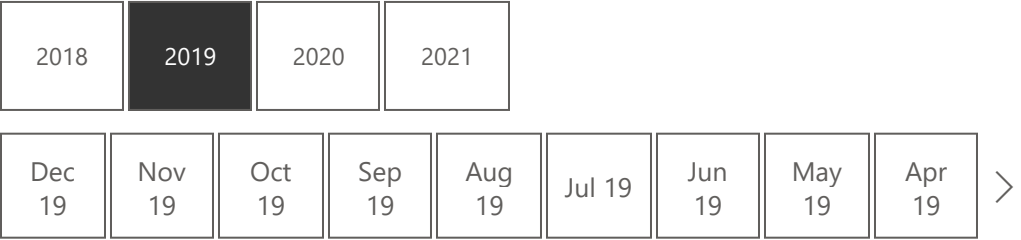


# Finance Dashboard



ALL TIME :

1.51M

78%

22%

₹ 325.5K

Income

Expense %

Savings %

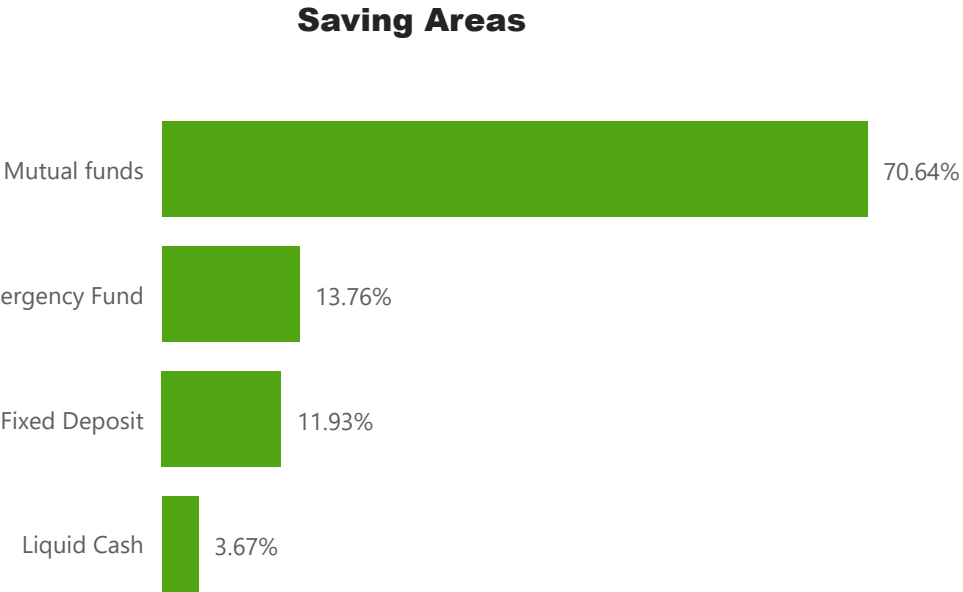
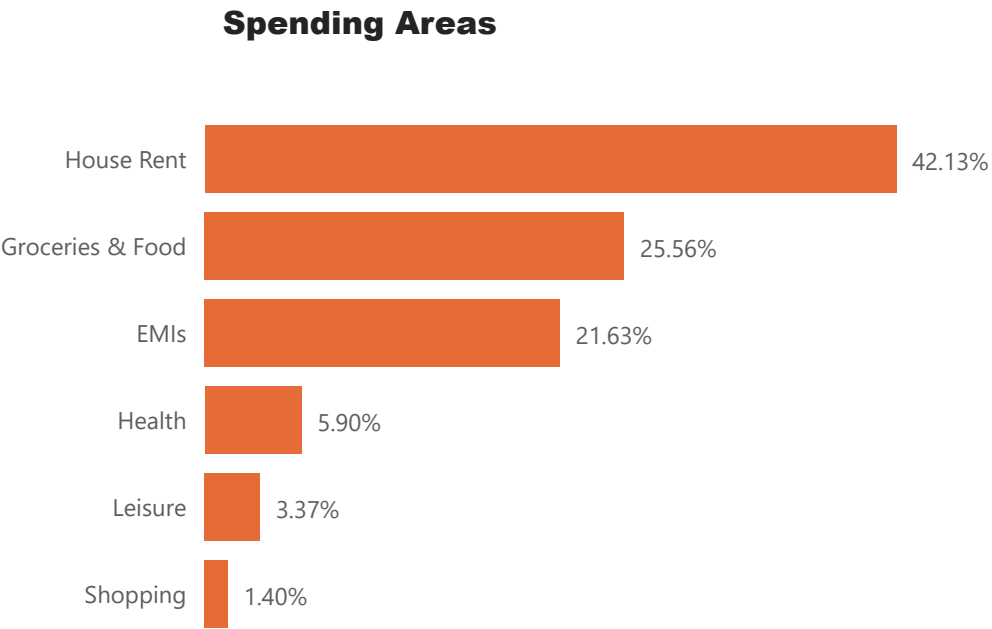
Net Worth Generated

465.0...

77%

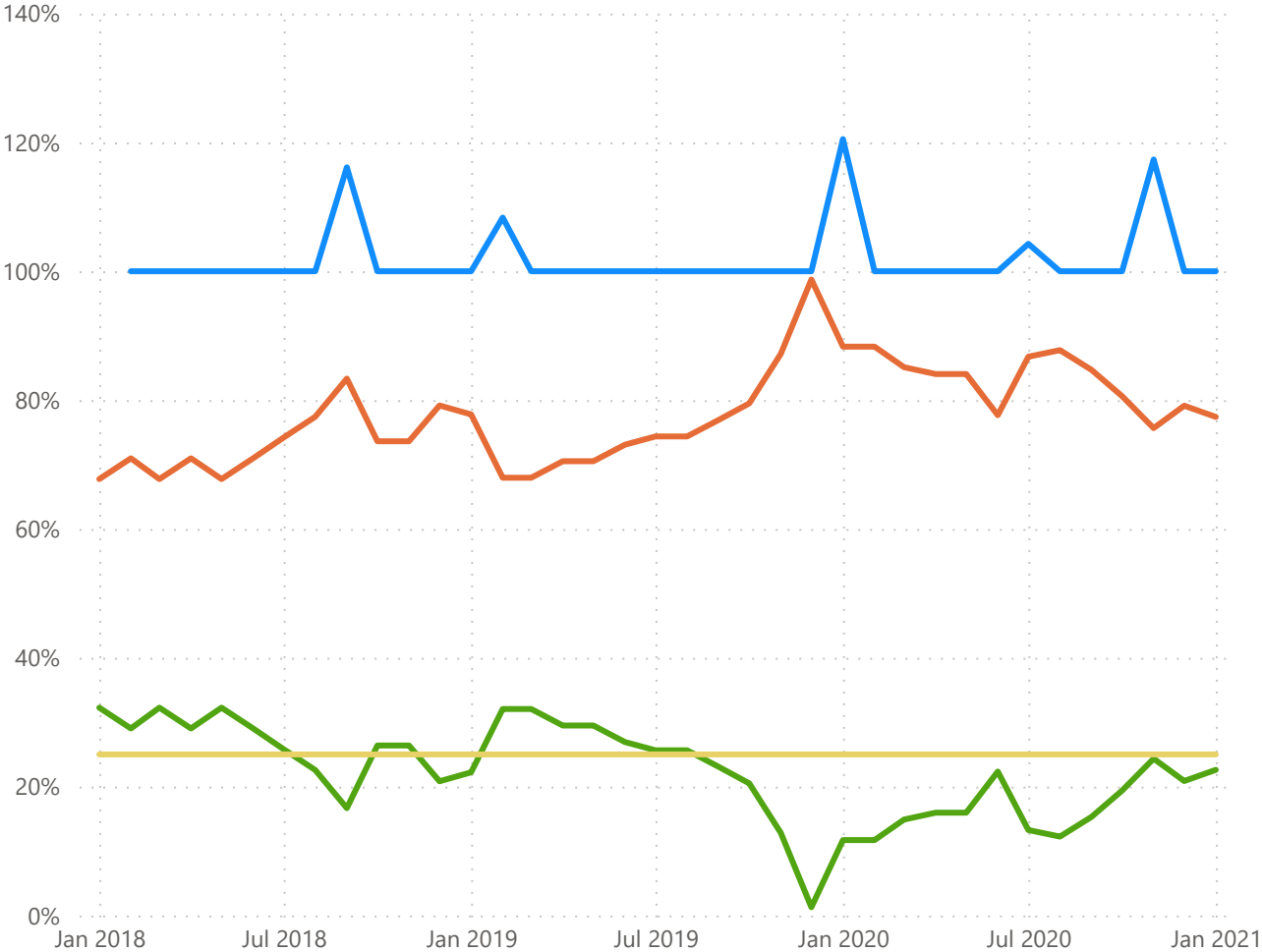
23%

₹ 109K



Do I Spend / Save according to what I earn ?

Income Change MOM % Savings % Expense % Savings Target



Detailed Statement

Type	2018	2019	2020	2021	Total
Income	₹3,92,000.00	₹4,65,000.00	₹5,93,000.00	₹57,500.00	₹15,07,500.00
Salary	₹3,80,000.00	₹4,20,000.00	₹5,33,000.00	₹51,500.00	₹13,84,500.00
Source 2	₹12,000.00	₹45,000.00	₹60,000.00	₹6,000.00	₹1,23,000.00
Savings	₹1,04,500.00	₹1,09,000.00	₹99,000.00	₹13,000.00	₹3,25,500.00
Emergency Fund	₹20,000.00	₹15,000.00	₹9,000.00	₹3,000.00	₹47,000.00
Fixed Deposit	₹18,000.00	₹13,000.00	₹11,000.00	₹2,500.00	₹44,500.00
Liquid Cash	₹4,500.00	₹4,000.00	7,000.00 -₹	500.00 -₹	₹1,000.00
Mutual funds	₹62,000.00	₹77,000.00	₹86,000.00	₹8,000.00	₹2,33,000.00
Expense	₹2,87,500.00	₹3,56,000.00	₹4,94,000.00	₹44,500.00	₹11,82,000.00
EMIs	₹40,000.00	₹77,000.00	₹1,24,000.00	₹12,000.00	₹2,53,000.00
Groceries & Food	₹74,000.00	₹91,000.00	₹1,12,000.00	₹9,000.00	₹2,86,000.00
Health	₹12,000.00	₹21,000.00	₹37,000.00	₹3,000.00	₹73,000.00
House Rent	₹1,32,000.00	₹1,50,000.00	₹1,80,000.00	₹16,000.00	₹4,78,000.00
Leisure	₹16,500.00	₹12,000.00	₹18,500.00	₹1,500.00	₹48,500.00
Shopping	₹13,000.00	₹5,000.00	₹22,500.00	₹3,000.00	₹43,500.00
Total	₹7,84,000.00	₹9,30,000.00	₹11,86,000.00	₹1,15,000.00	₹30,15,000.00

< >

2018	2020
2019	2021

Jan 18	Feb 18	Mar 18	Apr 18	May 18	Jun 18	Jul 18	Aug 18	Sep 18	>
--------	--------	--------	--------	--------	--------	--------	--------	--------	---

● Total Income ● Total Expenses ● Savings %

