

Credit Card Transaction Report

Total Revenue

55.3M

Total Interest

7.8M

Transaction
Amount

44.5M

Card_Category	Sum of Revenue	Sum of Total_Trans_Amt	Sum of Interest_Earned
Blue	46,139,397.74	36957875	6,495,887.74
Gold	2,454,072.16	2024078	373,784.16
Platinum	1,135,608.05	953314	161,629.05
Silver	5,586,332.28	4586746	812,081.28
Total	55,315,410.23	44522013	7,843,382.23

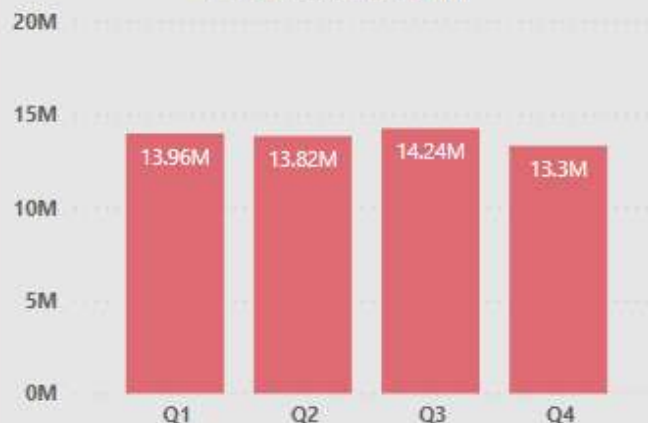
Sum of Revenue by Use Chip



Sum of Revenue by Exp Type



Total Revenue by Qtr



Select Week Date

All

Income Group

Low

Med

High

M

F

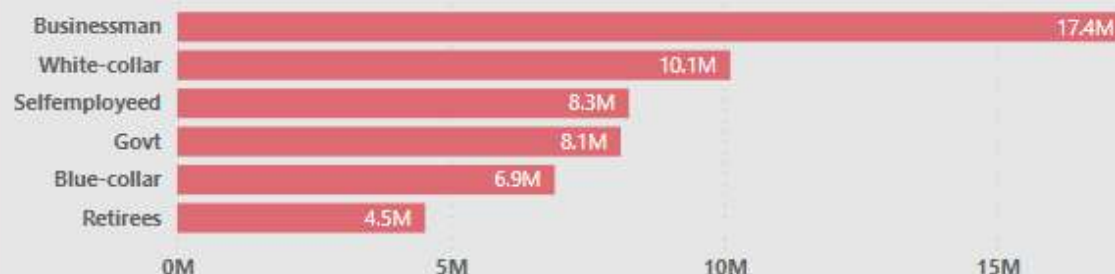
Q1

Q2

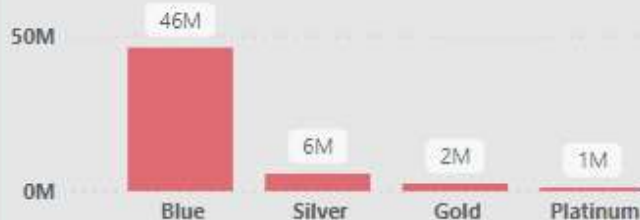
Q3

Q4

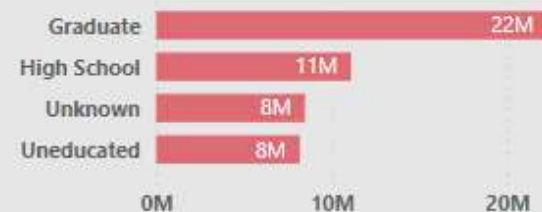
Sum of Revenue by Customer_Job



Sum of Revenue by Card_Category



Sum of Revenue by Education_Level



Credit Card Customer Report

Table view

Revenue
55.3M

Avg Income
56.98K

C.S.S
3.2

Revenue by Income Group



M

30.22M

F

25.09M

Select Week Date

All

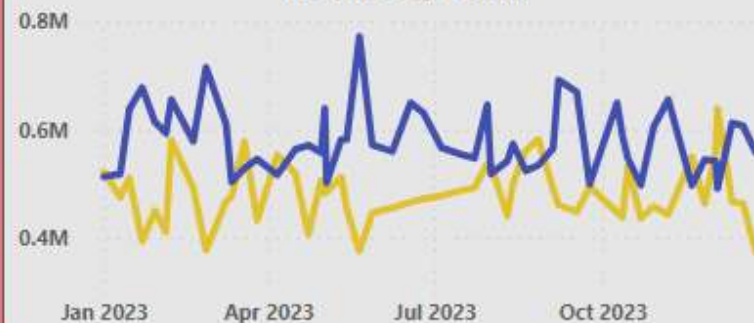
Q1

Q2

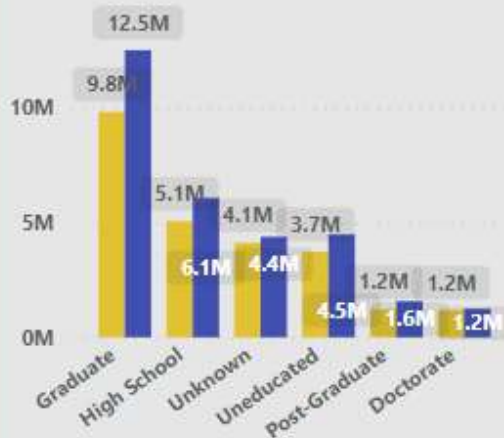
Q3

Q4

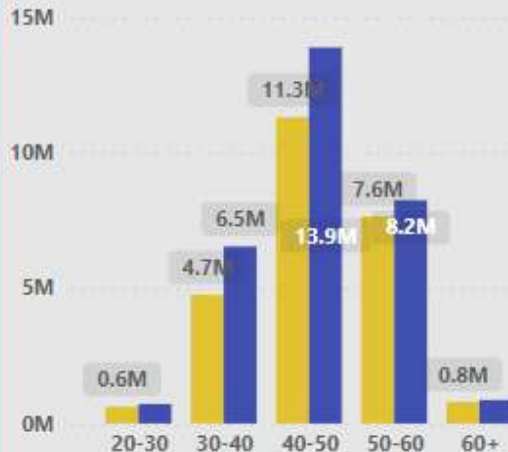
Revenue by Month



Revenue by Education Level



Revenue by Age Group



Revenue by Marital Status



Top 5 States

