

Revenue

Total Revenue  
986.62M


Sum of Normalized Amount.  
The data is filtered on Action  
(Blank, YEAR(Cy Date)), Action  
(Product Code (Products)) and  
Action (Markets Name). The  
Action (Blank, YEAR(Cy Date))  
filter keeps 4 members. The  
Action (Product Code  
(Products)) filter keeps 280  
members. The Action (Markets  
Name) filter keeps 14  
members.

Quantity

**Sales Quantity**  
**24,31,634**

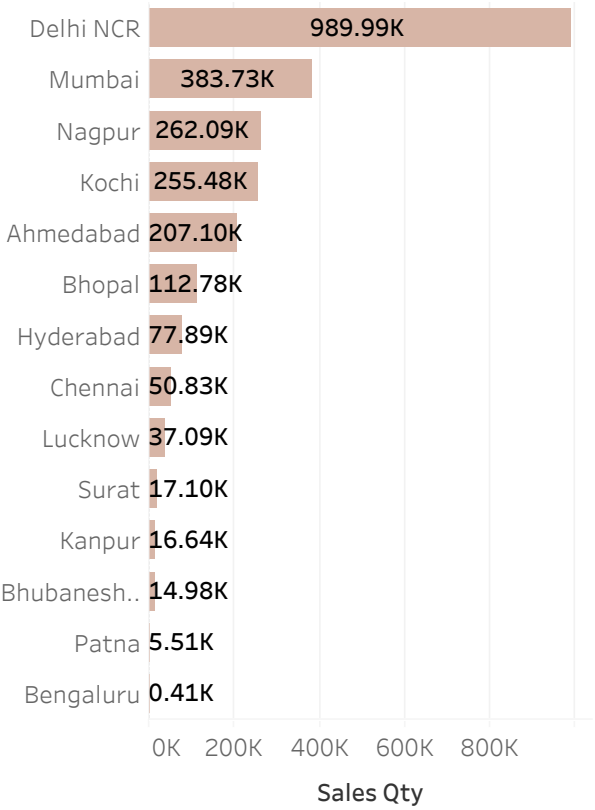
Sum of Sales Qty. The data is filtered on Action (Blank, YEAR(Cy Date)), Action (Product Code (Products)) and Action (Markets Name). The Action (Blank, YEAR(Cy Date)) filter keeps 4 members. The Action (Product Code (Products)) filter keeps 280 members. The Action (Markets Name) filter keeps 14 members.

# Revenue By Markets



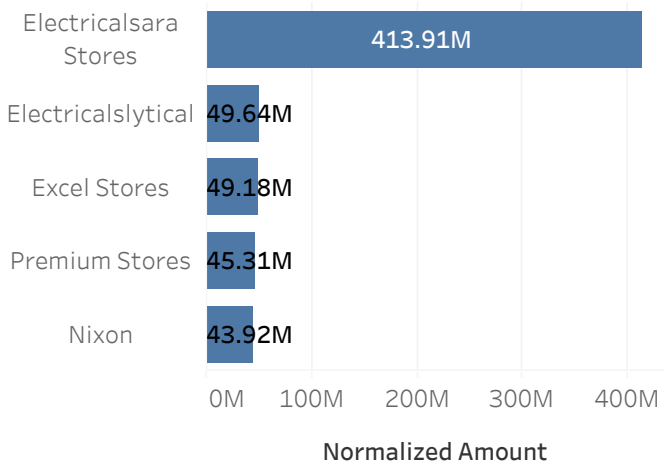
Sum of Normalized Amount for each Markets Name. The marks are labeled by sum of Normalized Amount. The data is filtered on Action (Blank, YEAR(Cy Date)) and Action (Product Code (Products)). The Action (Blank, YEAR(Cy Date)) filter keeps 4 members. The Action (Product Code (Products)) filter keeps 280 members.

# Sales Quantity By Markets



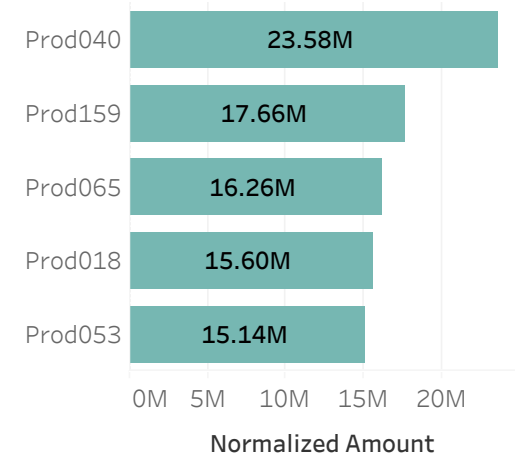
Sum of Sales Qty for each Markets Name. The marks are labeled by sum of Sales Qty. The data is filtered on Action (Blank, YEAR(Cy Date)), Action (Product Code (Products)) and Action (Markets Name). The Action (Blank, YEAR(Cy Date)) filter keeps 4 members. The Action (Product Code (Products)) filter keeps 280 members. The Action (Markets Name) filter keeps 14 members.

# Top 5 Customers



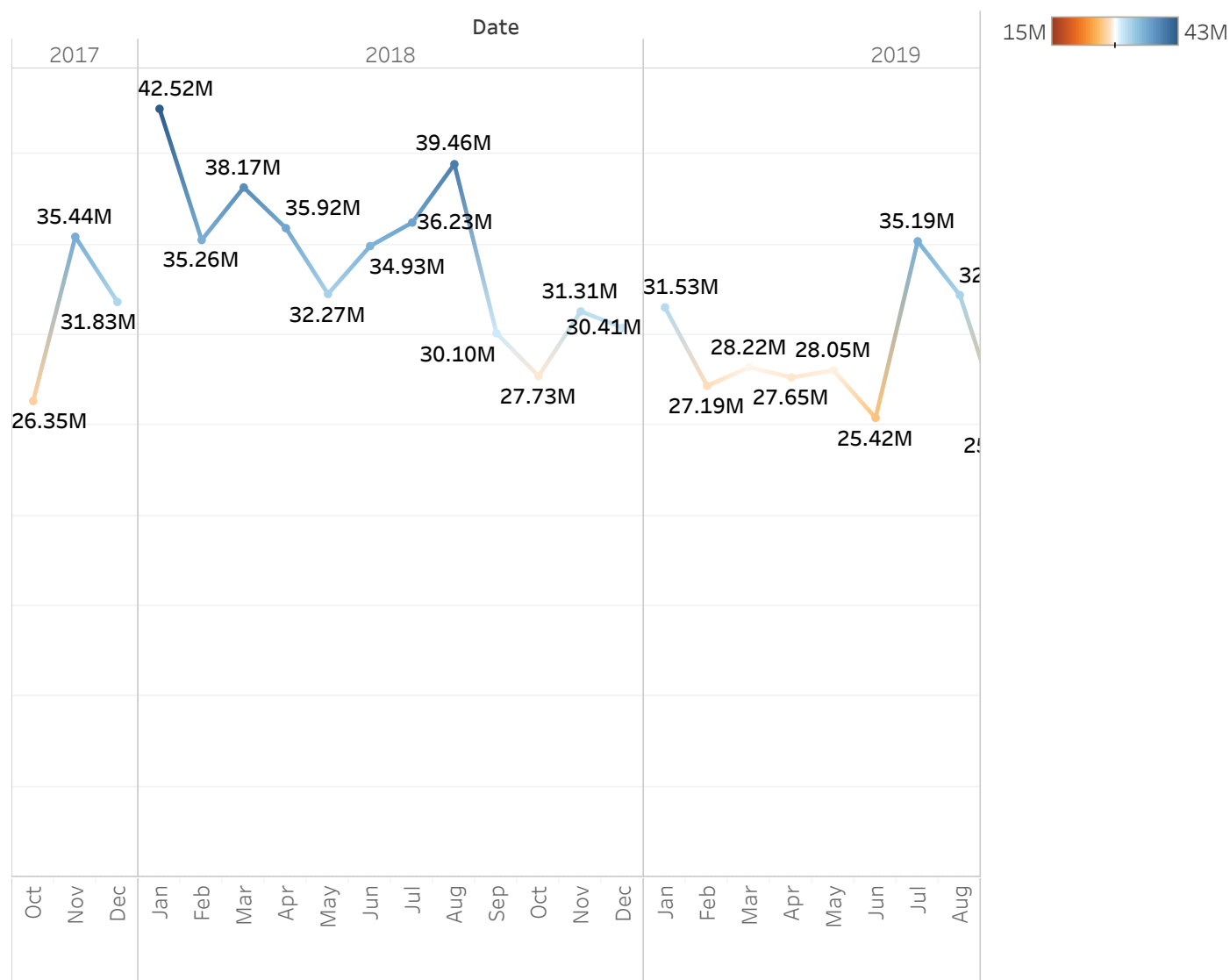
Sum of Normalized Amount for each Custmer Name. The marks are labeled by sum of Normalized Amount. The data is filtered on Action (Blank, YEAR(Cy Date)), Action (Product Code (Products)) and Action (Markets Name). The Action (Blank, YEAR(Cy Date)) filter keeps 4 members. The Action (Product Code (Products)) filter keeps 280 members. The Action (Markets Name) filter keeps 14 members. The view is filtered on Custmer Name, which has multiple members selected.

# Top 5 Products



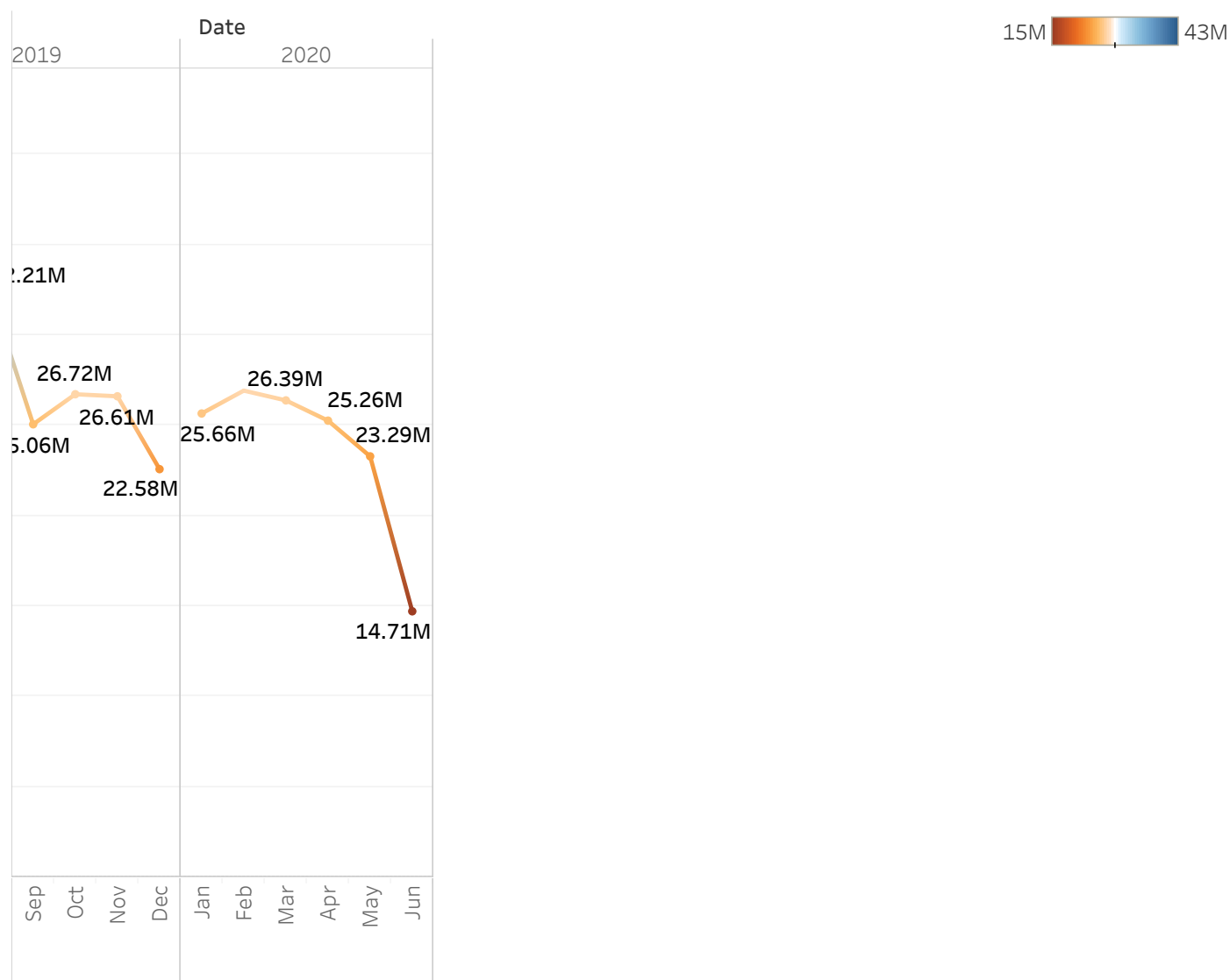
Sum of Normalized Amount for each Product Code (Products). The marks are labeled by sum of Normalized Amount. The data is filtered on Action (Blank, YEAR(Cy Date)) and Action (Markets Name). The Action (Blank, YEAR(Cy Date)) filter keeps 4 members. The Action (Markets Name) filter keeps 14 members. The view is filtered on Product Code (Products), which keeps Prod018, Prod040, Prod053, Prod065 and Prod159.

Revenue By Year



The trend of sum of Normalized Amount for Date Month broken down by Date Year. Color shows sum of Normalized Amount. The marks are labeled by sum of Normalized Amount. The data is filtered on Action (Blank, YEAR(Cy Date)), Action (Product Code (Products)) and Action (Markets Name). The Action (Blank, YEAR(Cy Date)) filter keeps 4 members. The Action (Product Code (Products)) filter keeps 280 members. The Action (Markets Name) filter keeps 14 members.

Revenue By Year



The trend of sum of Normalized Amount for Date Month broken down by Date Year. Color shows sum of Normalized Amount. The marks are labeled by sum of Normalized Amount. The data is filtered on Action (Blank, YEAR(Cy Date)), Action (Product Code (Products)) and Action (Markets Name). The Action (Blank, YEAR(Cy Date)) filter keeps 4 members. The Action (Product Code (Products)) filter keeps 280 members. The Action (Markets Name) filter keeps 14 members.



# Year

**2017 2018 2019 2020**

Blank broken down by Cy Date  
Year. The data is filtered on  
Action (Product Code (Products))  
and Action (Markets Name). The  
Action (Product Code (Products))  
filter keeps 279 members. The  
Action (Markets Name) filter  
keeps 14 members.

# Month

Jan	Feb	Mar	Apr	May	Jun	Jul	Aug	Sep	Oct	Nov	Dec
-----	-----	-----	-----	-----	-----	-----	-----	-----	-----	-----	-----

Blank broken down by Cy Date Month. The data is filtered on Action (Blank, YEAR(Cy Date)), Action (Product Code (Products)) and Action (Markets Name). The Action (Blank, YEAR(Cy Date)) filter keeps 4 members. The Action (Product Code (Products)) filter keeps 279 members. The Action (Markets Name) filter keeps 14 members.

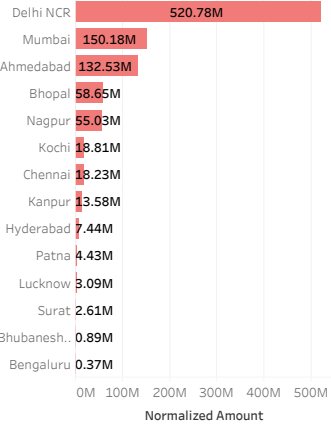
Total Revenue

986.62M

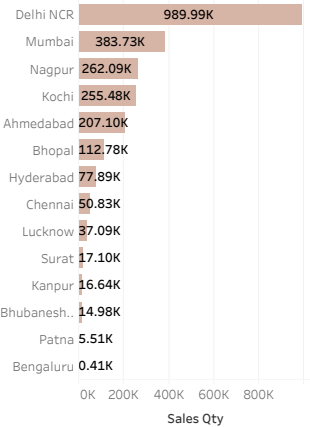
Sales Quantity

24,31,634

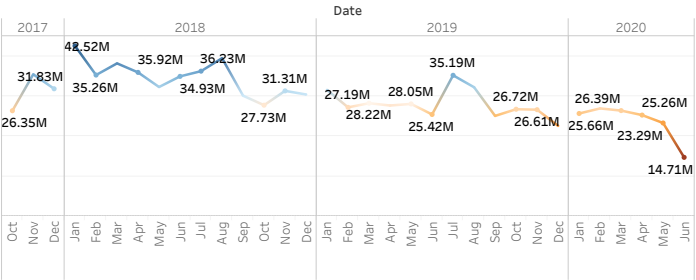
Revenue By Markets



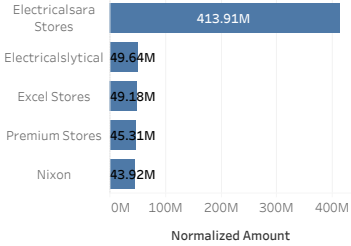
Sales Quantity By Markets



Revenue By Year



Top 5 Customers



Top 5 Products

