

BANK LOAN REPORT | SUMMARY

Clear all slicers



- Summary
- Overview
- Details

Purpose

All

State

All

Grad

All

Total Loan Application

38.6K

MTD 4.3K MoM 6.9%

Total Funded Amount

\$435.8M

MTD \$54.0M MoM 13.0%

Total Amount Received

\$473.1M

MTD \$58.1M MoM 15.8%

Avg. Interest Rate

12.0%

MTD 12.4% MoM 3.5%

Average DTI

13.3%

MTD 13.7% MoM 2.7%

Good Loan Issued

86.2%

Number Of Good Loan 33K

Good Loan Funded Amount \$370.2M

Good Loan Total Received \$435.8M

Bad Loan Issued

13.8%

Number Of Bad Loan 5K

Bad Loan Funded Amount \$65.5M

Bad Loan Total Received \$37.3M

loan Status							
loan status	Total Loan Application	Total Funded Amount	Total Amount Received	MTD Funded Amount	MTD Total Amount Received	Avg Inerest. Rate	Avg DTI
Fully Paid	32145	\$35,13,58,350	\$41,15,86,256	\$4,13,02,025	\$4,78,15,851	11.64%	13.17%
Charged Off	5333	\$6,55,32,225	\$3,72,84,763	\$87,32,775	\$53,24,211	13.88%	14.00%
Current	1098	\$1,88,66,500	\$2,41,99,914	\$39,46,625	\$49,34,318	15.10%	14.72%
Total	38576	\$43,57,57,075	\$47,30,70,933	\$5,39,81,425	\$5,80,74,380	12.05%	13.33%

BANK LOAN REPORT | OVERVIEW

Clear all slicers



Summary

Overview

Details

Select Measure

Total Loan Application

Good Vs Bad Loan

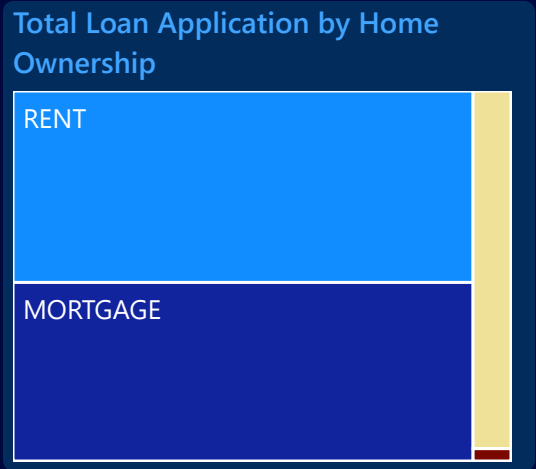
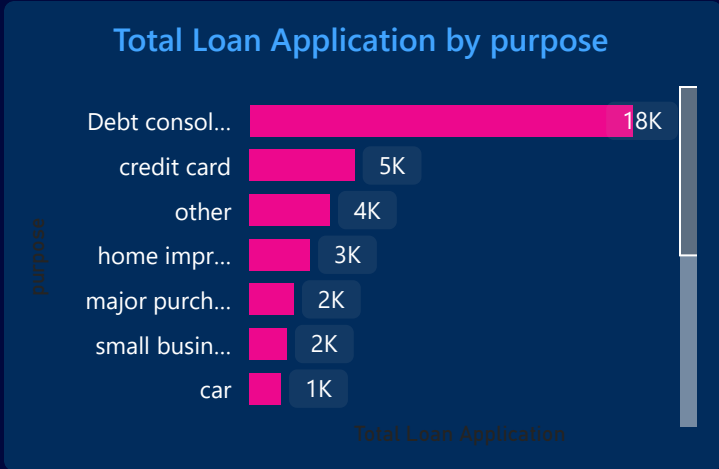

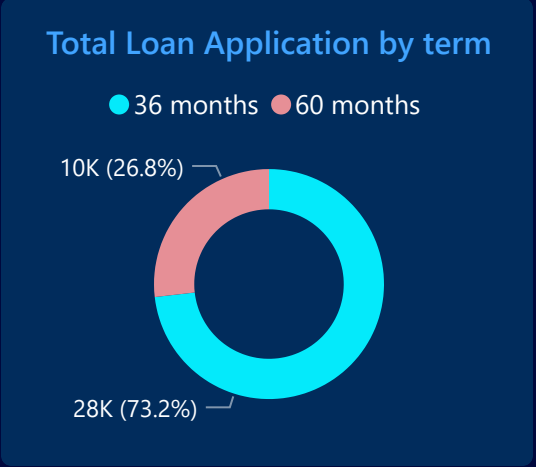
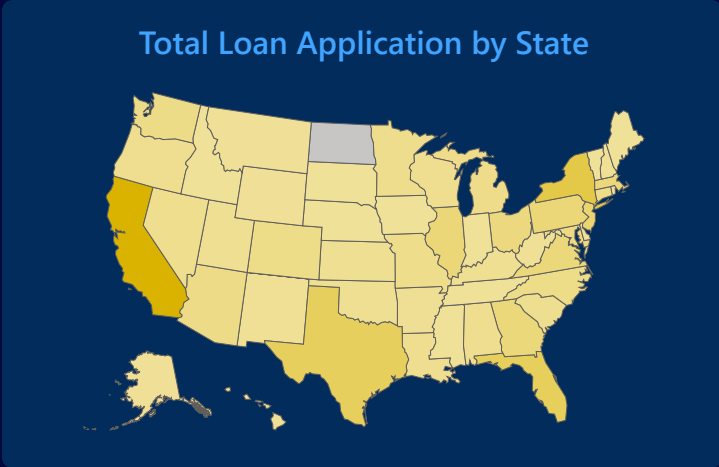
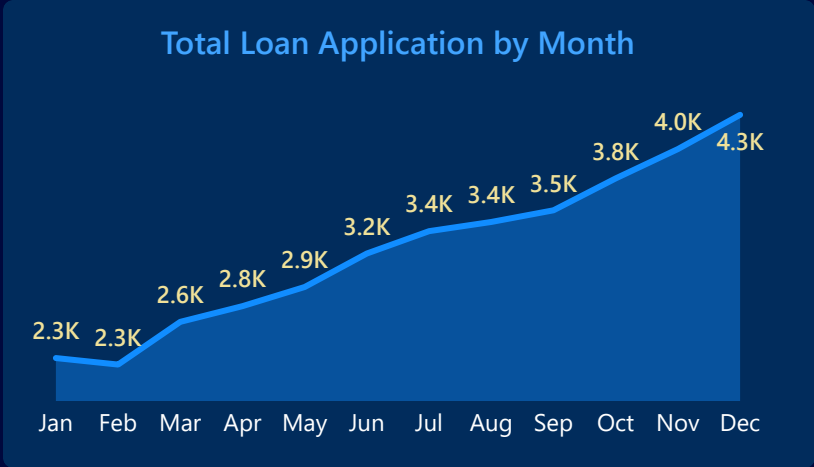

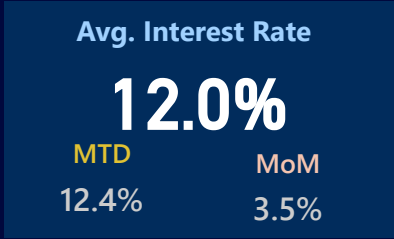
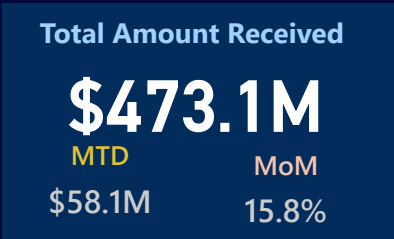
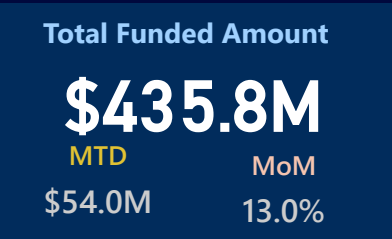
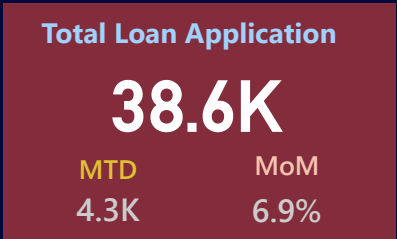
All

State

All

Grade

All



BANK LOAN REPORT | DETAILS

Clear all slicers



Summary

Overview

Details

Good Vs Bad Loan

All

State

All

Grade

All

Total Loan Application

38.6K

MTD 4.3K MoM 6.9%

Total Funded Amount

\$435.8M

MTD \$54.0M MoM 13.0%

Total Amount Received

\$473.1M

MTD \$58.1M MoM 15.8%

Avg. Interest Rate

12.0%

MTD 12.4% MoM 3.5%

Average DTI

13.3%

MTD 13.7% MoM 2.7%

id	purpose	home_ownership	grade	sub_grade	issue_date	Funded Amount	Interest Rate	Sum of installment	Amount Collection
632417	small business	OWN	F	F1	11 May 2021	\$35,000	20.25%	932.17	\$10,430
653921	renewable_energy	MORTGAGE	D	D5	11 March 2021	\$35,000	16.02%	851.51	\$39,846
668166	credit card	MORTGAGE	G	G2	11 February 2021	\$35,000	20.48%	936.66	\$53,494
670409	Debt consolidation	RENT	F	F3	11 February 2021	\$35,000	18.99%	907.73	\$49,122
672549	credit card	MORTGAGE	E	E3	11 February 2021	\$35,000	17.14%	872.48	\$52,349
672680	Debt consolidation	OWN	E	E1	11 February 2021	\$35,000	16.40%	858.59	\$35,479
673070	Debt consolidation	MORTGAGE	E	E4	11 February 2021	\$35,000	17.51%	879.47	\$3,511
673667	credit card	MORTGAGE	D	D5	11 February 2021	\$35,000	16.02%	851.51	\$41,509
674426	Debt consolidation	MORTGAGE	F	F1	11 March 2021	\$35,000	18.25%	893.54	\$53,612
674448	Debt consolidation	MORTGAGE	G	G2	11 February 2021	\$35,000	20.48%	936.66	\$56,199
674846	home improvement	MORTGAGE	C	C4	11 February 2021	\$35,000	13.80%	1,192.83	\$41,819
674982	Debt consolidation	MORTGAGE	G	G4	11 February 2021	\$35,000	21.22%	951.21	\$14,374
675763	home improvement	MORTGAGE	E	E4	11 February 2021	\$35,000	17.51%	879.47	\$43,703
676268	Debt consolidation	MORTGAGE	C	C1	11 February 2021	\$35,000	12.68%	1,173.91	\$41,341
676756	Debt consolidation	MORTGAGE	E	E3	11 February 2021	\$35,000	17.14%	872.48	\$49,760
678088	home improvement	MORTGAGE	E	E4	11 March 2021	\$35,000	17.51%	879.47	\$41,630
678292	Debt consolidation	MORTGAGE	E	E2	11 February 2021	\$35,000	16.77%	865.52	\$45,468
679046	Debt consolidation	OWN	E	E1	11 February 2021	\$35,000	16.40%	858.59	\$10,297