

# Credit Card Transaction Report

Q4

Q3

Q2

Q1

week\_start\_date

All

Revenue

55M

Total Revenue

7.84M

Amount

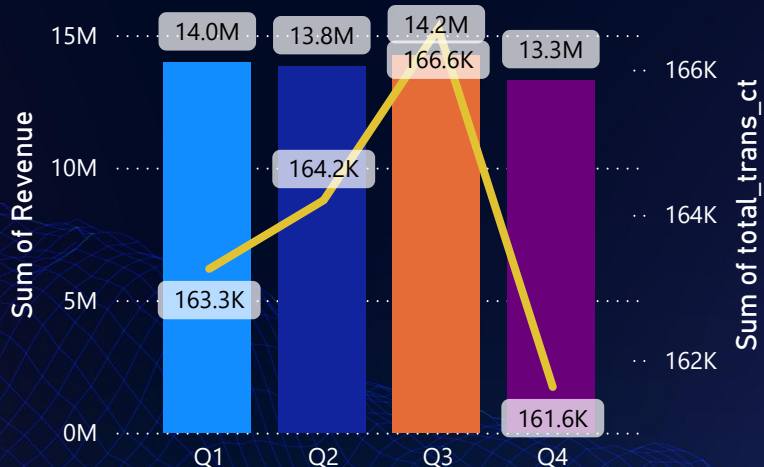
45M

Count

656K

Card_category	Sum of Revenue	Sum of total_trans_amt	Sum of interest_earned
Blue	4,61,39,397.74	36957875	64,95,887.74
Silver	55,86,332.28	4586746	8,12,081.28
Gold	24,54,072.16	2024078	3,73,784.16
Platinum	11,35,608.05	953314	1,61,629.05
Total	5,53,15,410.23	44522013	78,43,382.23

Revenue and Total Transaction



F

M

Silver

Blue

Gold

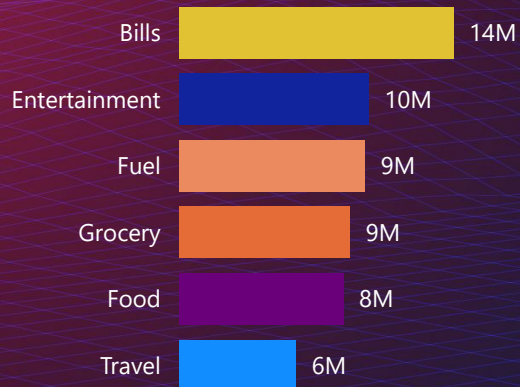
Platinum

Med

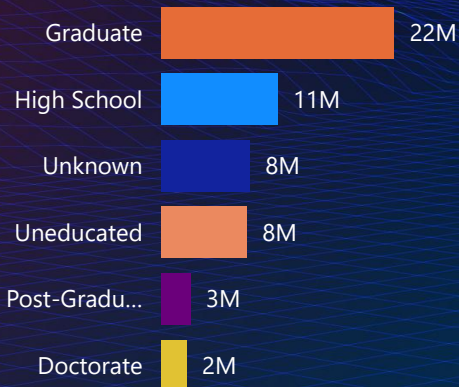
Low

High

Revenue by Expenditure Type



Revenue by Education



Revenue by Customer Job



Revenue By Acq Cost



Revenue by Use Chip

