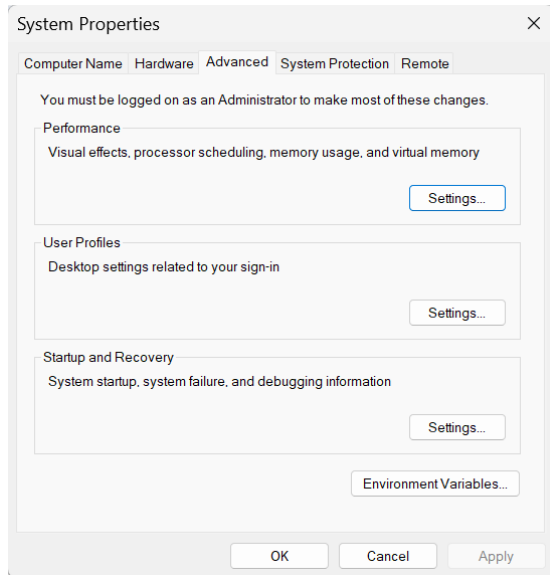
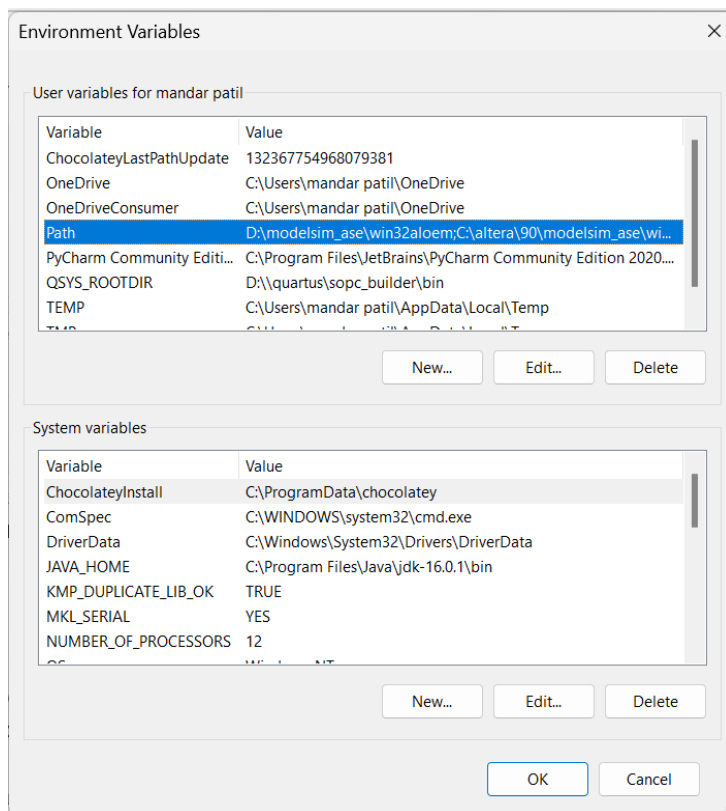


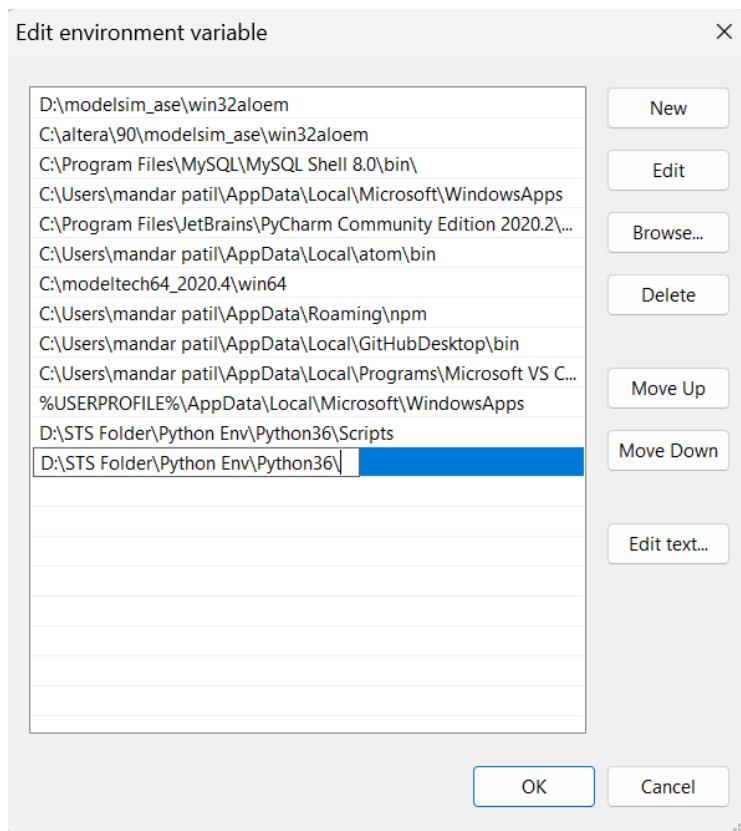
Step for running the code(for windows only)

- 1.Download the STS folder
- 2.Here We have to set the python environment
- 3.Here environment variables we have to set up the python environment.
4. Type environment variable in search bar of windows



4. Here click on environment Variables and click on path variable





5. Type here where scripts folder are there in the path variable and like write one with scripts file and before script.

6. You are ready to go

Run on command prompt :-

Input Command as:-

```
>>cd Python_env_floder_dir
```

```
>>Python Run_test_code_file.py
```

For eg. You can refer this code

Run test code

```
>>cd "C:\Users\mandar patil\Documents\STS Folder\Python Env\Python36"
```

```
>>python "C:\Users\mandar patil\Documents\STS Folder\test.py"
```