

# Loksabha Election Analysis Dashboard



Index



Voters Information



Women Representation



Voter Turn out analysis



Parties Information



Comparative Study

## Objective

In the dynamic landscape of trending election news, I am here to bring you insightful N detail analysis of India's Lok Sabha elections for the years 2014 and 2019. My mission include extract data from Election commission website , data transformation and understanding various aspects like voter demographics, assessing party performance, analyzing women's representation, investigating voter turnout, and conducting a comparative study between BJP and INC. Through effective visualization, this provide insights into electoral trends and shifts over the two election cycles.

## Problem Statement

In the ever-evolving landscape of Indian politics, understanding electoral dynamics is crucial. As the curtain rises on the stage of democracy, my mission is to decipher the intricate brushstrokes that shape the political portrait. Within this dataset lie stories waiting to be told—the whispers of voters, and the quiet determination of candidates. My aim to unravel these narratives through depth analysis.

Year

2014

2019

STATE NAME

Andaman &...

Andhra Pradesh

Arunachal...

Assam

Bihar

Chandigarh

Chhattisgarh

Dadra & Nagar...



Index

Voters Information

Women Representation

Voter Turn out analysis

Parties Information

Comparative Study

Demographic Distribution

Total Electors

912M

Total voters

615M



Male



Female

473M

439M

Electors

317M

295M

Voters

Total NRI's Electors

100K



Sum of NRIs...

26K

NRIs VOTERS %

26%

Total NOTA votes

7M

Total Tendered votes

5K

Third Gender

39K

Total electors

6K

Total Voaters

15%

Voter Turnout %



Total Postal votes & Rejected Postal Votes



Postal votes



Rejected Votes

508K

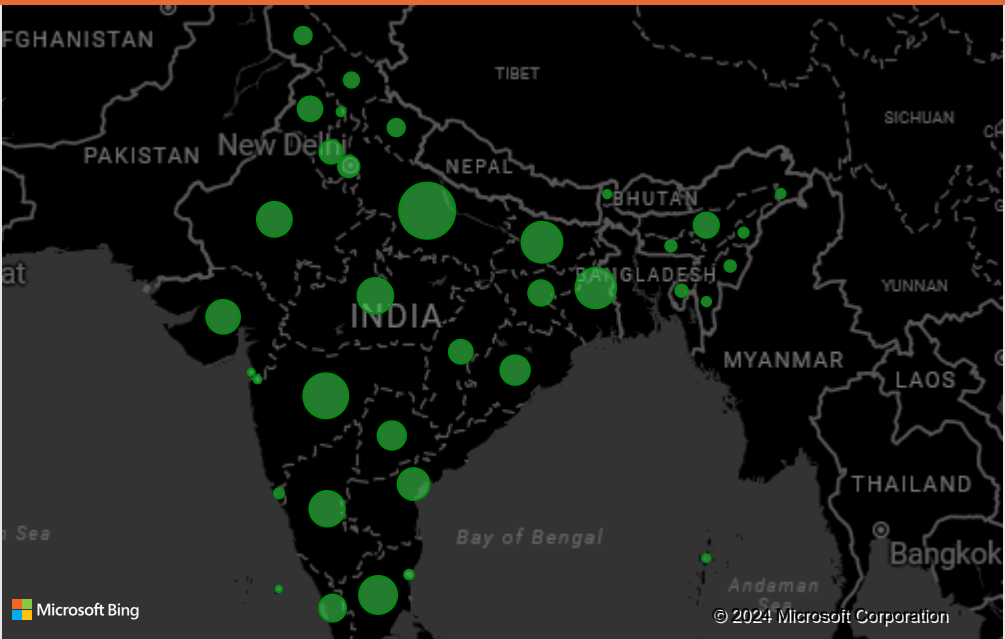


2807K

18%

Rejected postal votes %

Voter's Distribution



Year

2014

2019



Index

Voters Information

Women Representation

Voter Turn out analysis

Parties Information

Comparative Study

States

Andaman &...

Andhra Pradesh

Arunachal...

Assam

Bihar

Chandigarh

Chhattisgarh

Dadra & Nagar...

## Women voters

% of women voter over total voters

49

% of Women Electors over total electors

48.76

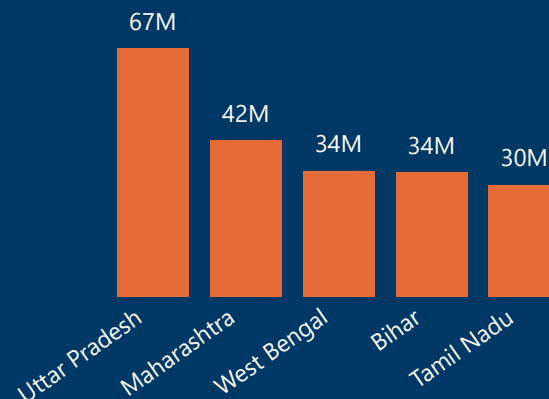
295M

439M

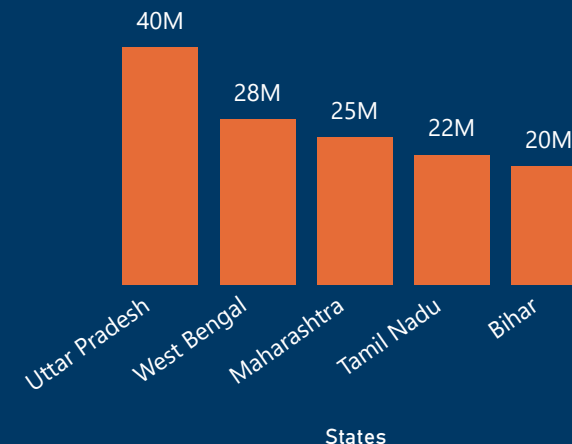
Women Voter turn out %

71.38

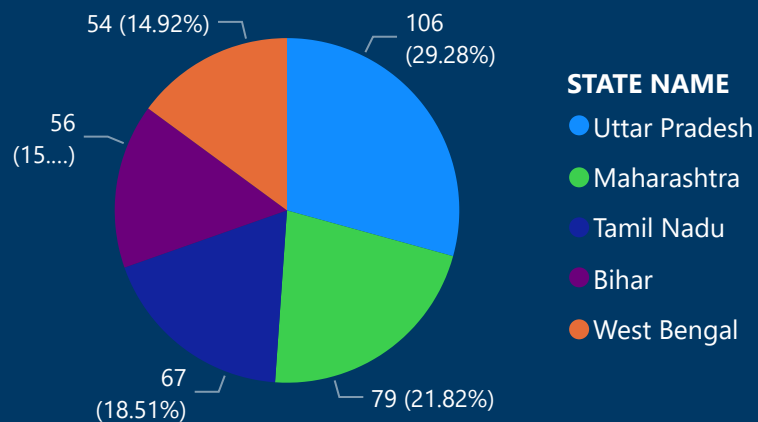
### State with highest women Electors



### State with highest women voters

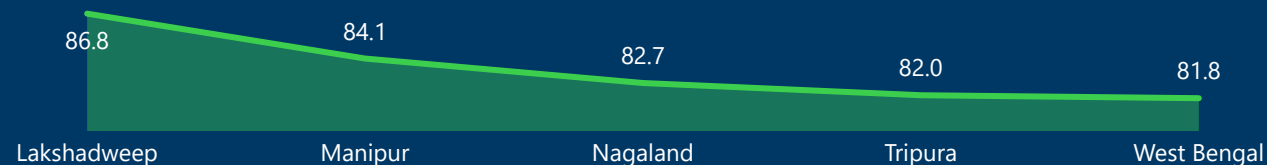


### State with highest women Candidate:

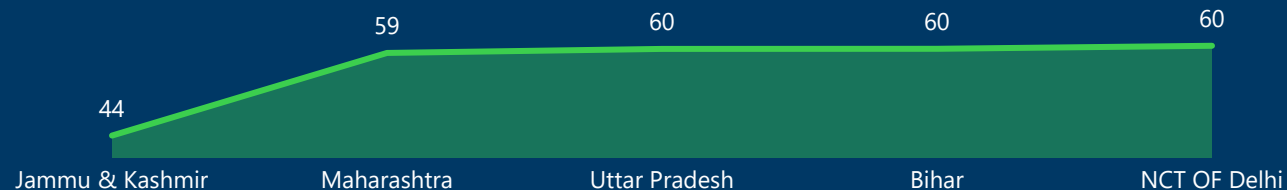


## Women voter Turn Out Ratio

### Top 5 states :



### Lowest 5 states :



Year

2014

2019

State

Andaman &...

Andhra...

Arunachal...

Assam

Bihar

Chandigarh

Chhattisgarh

Dadra & Naga...

1  
2  
3

Index

Voters Information

Women Representation

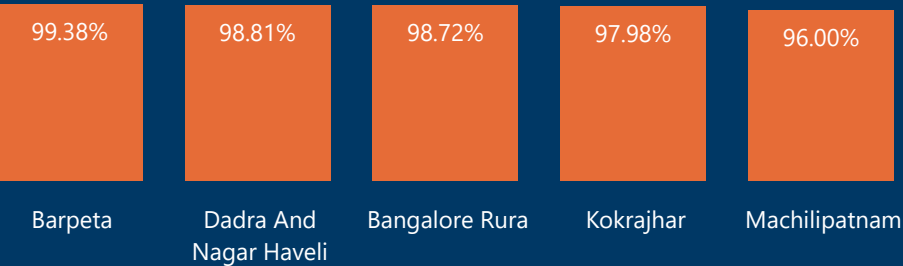
Voter Turn out analysis

Parties Information

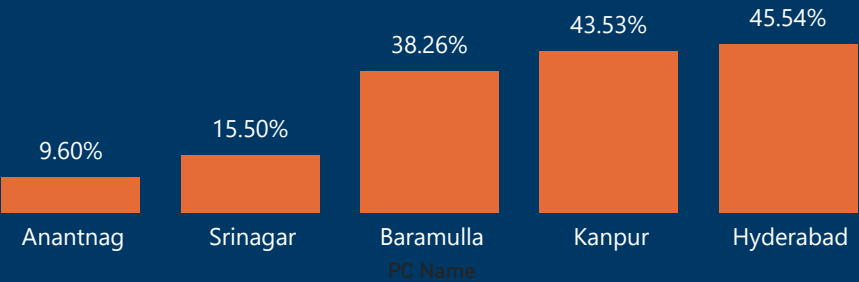
Comparative Study

Voter Turn Out Ratio By Constituency

Top 5 :

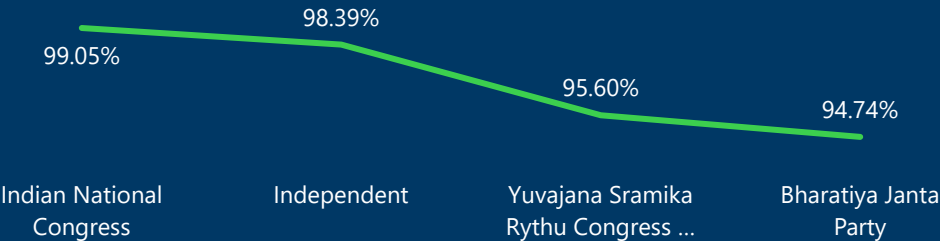


Lowest 5 :

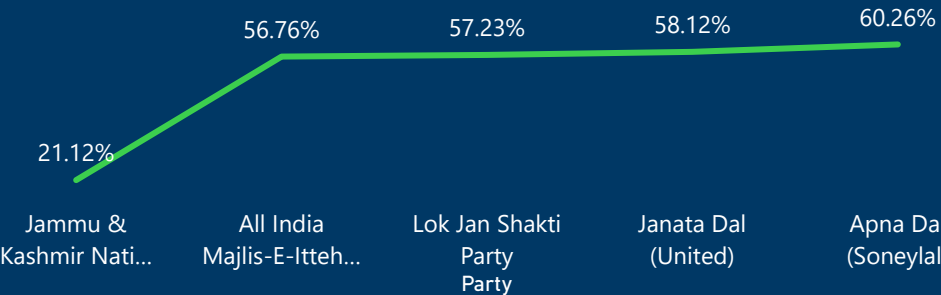


Political Parties voter turn out ratio

Top 5 :

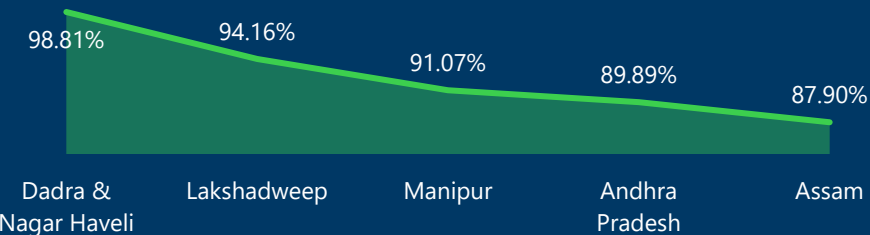


Lowest 5 :

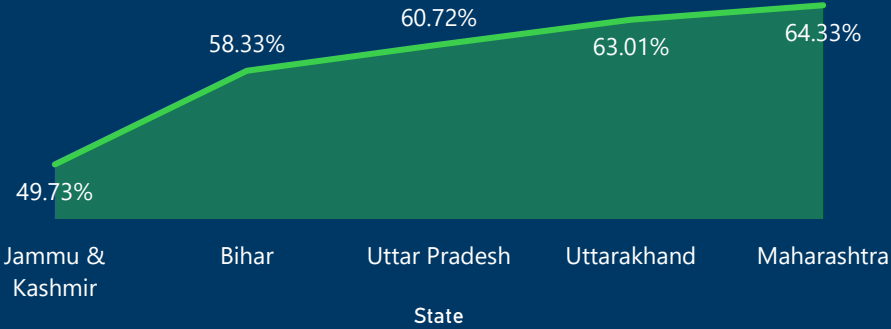


States Voter turn out ratio

Top 5 :



Lowest 5 :





Index

Voters Information

Women Representation

Voter Turn out analysis

Parties Information

Comparative Study

Year

2014

2019

Total Distinct Parties

675

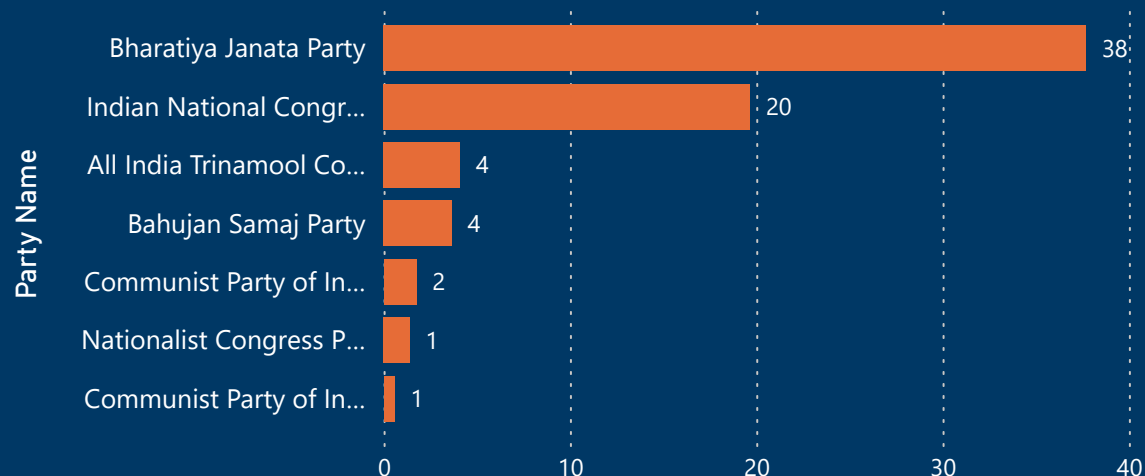
### List of National Parties

PARTY TYPE	PARTY NAME
N	All India Trinamool Congress
N	Bahujan Samaj Party
N	Bharatiya Janata Party
N	Communist Party of India
N	Communist Party of India (Marxist)
N	Indian National Congress
N	Nationalist Congress Party

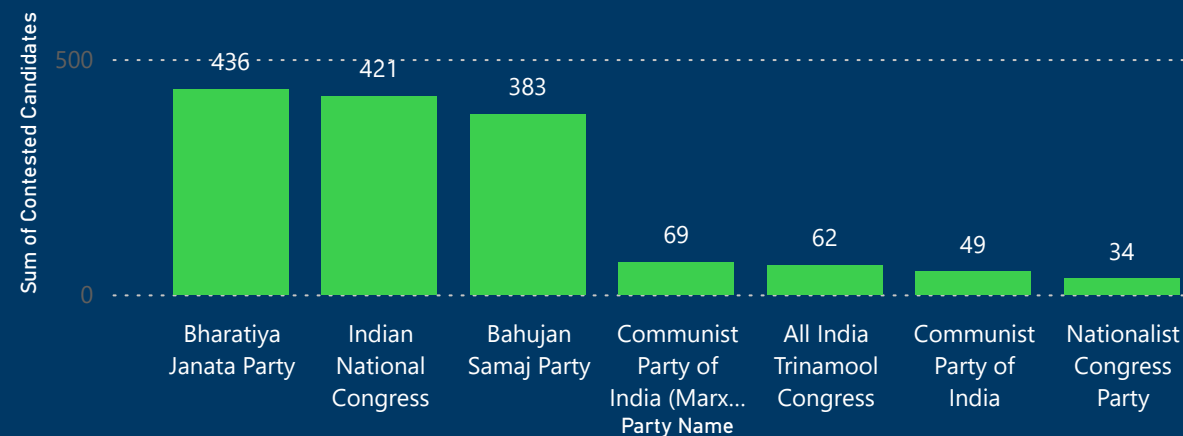
### List of State Parties

PARTY TYPE	PARTY NAME
S	Yuvajana Sramika Rythu Congress Party
S	United Democratic Party
S	Telugu Desam
S	Telangana Rashtra Samithi
S	Sikkim Krantikari Morcha
S	Sikkim Democratic Front
S	Shivsena

### % of votes secured over total valid votes by Party name



### Number of Contested Candidate



Year

2014

2019

Parties

Bharatiya Janta...

Indian National...

Other Party

State

Andaman &...

Andhra Pradesh

Arunachal...

Assam

Bihar



Index

Voters Information

Women...

Voter Turn out...

Parties Information

Comparative Study

303

Seats Won



Seats Won

52

BJP	Winning States	Total Votes
Bharatiya Janta Party	Arunachal Pradesh	652091
Bharatiya Janta Party	Assam	10445953
Bharatiya Janta Party	Bihar	17326475
Bharatiya Janta Party	Chandigarh	456568
Bharatiya Janta Party	Chhattisgarh	11564704

Congress	Winnig States	Total Votes
Indian National Congress	Andaman & Nicobar	207296
Indian National Congress	Assam	4367722
Indian National Congress	Bihar	1101603
Indian National Congress	Chhattisgarh	2049849
Indian National Congress	Goa	424575
Indian National Congress	Jharkhand	879329

Total 55892656

Seat won by other parties

188

Distinct Party

37

883M

Sum of Electors

614M

Sum of Votes

Total Margin

70M

30M

6M

Bharatiya Janta P...

Other Party

Indian Nation.

Voter Turnout Ratio by Parties :

76.32%

71.70%

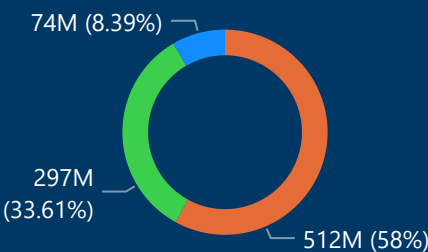
68.79%

Indian Nationa...

Other Party

Bharatiya Janta Pa...

Total Electors by Parties :



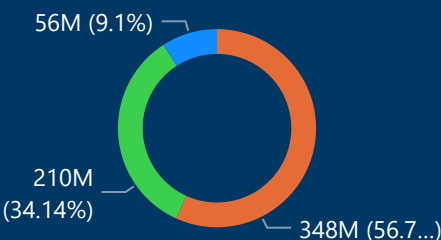
BJP N Congress

Bharatiya Jan...

Other Party

Indian Nation...

Total Votes by Parties :



BJP N Congress

Bharatiya Jan...

Other Party

Indian Nation...

Political Parties Seat Count

BJP N Con... ● Bharatiya ... ● Indian Nat... ● Other Pa...

