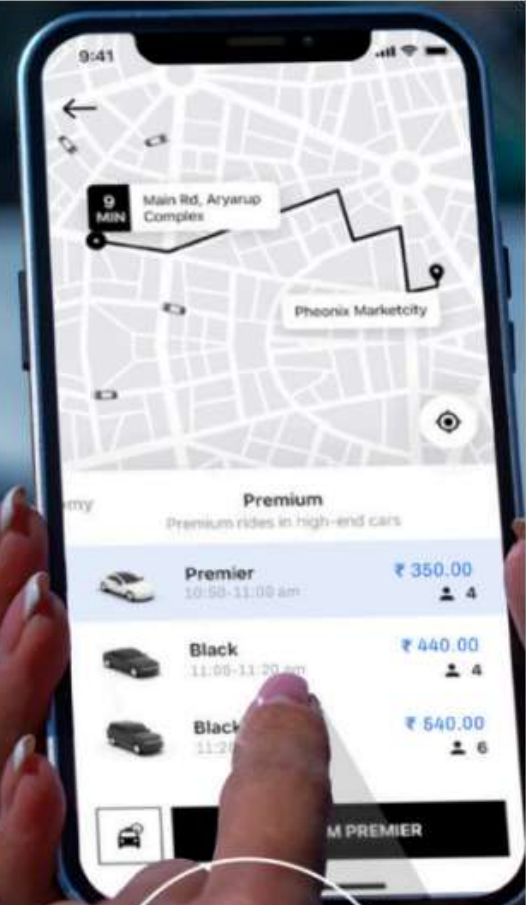


Uber

Dashboard >





UBER



Overall



Vehicle Type



Revenue



Cancellation



Ratings

DATE

Date

1/1/2024



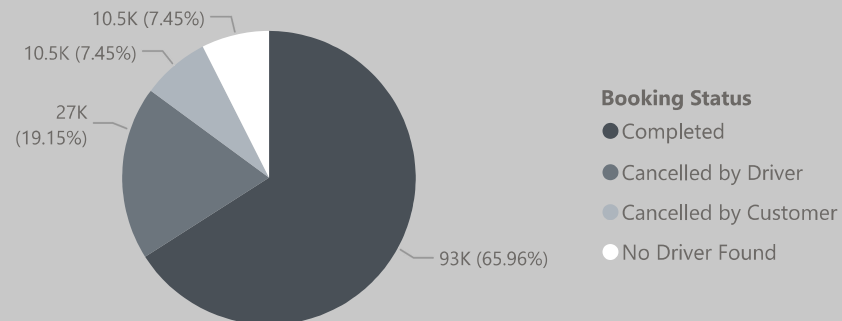
12/30/2024



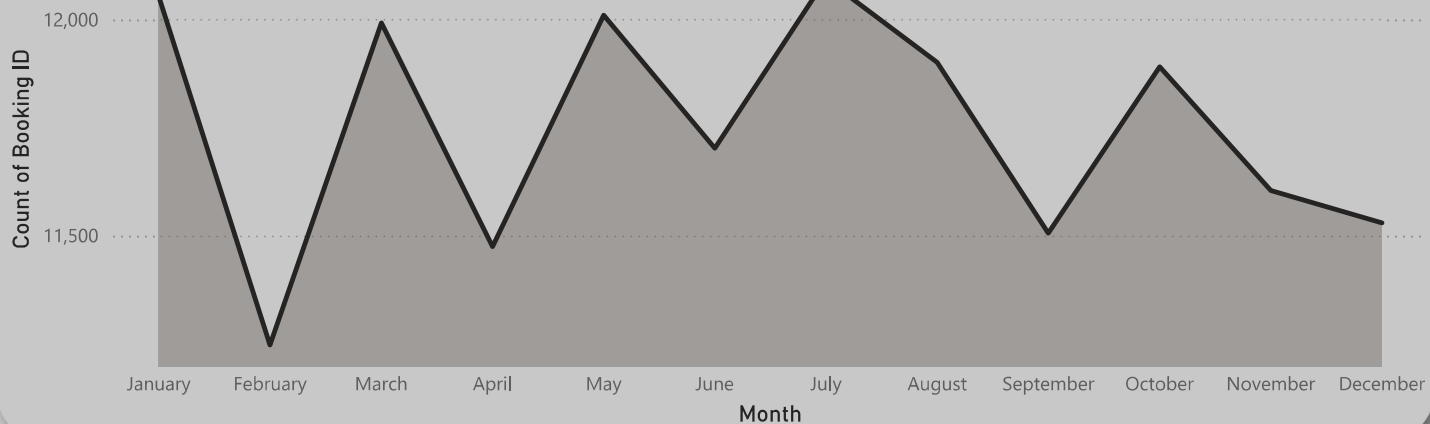
Total Bookings

139.91K

Booking Status Breakdown



Ride Volume Over Time





Overall



Vehicle Type



Revenue



Cancellation



Ratings

1/1/2024



12/30/2024



Vehicle Type	Total Booking Value	Success Booking Value	Avg. Distance Travelled	Total Distance Travelled
 Go Mini	9.41M	9.41M	25.99	482K
 Go Sedan	8.54M	8.54M	25.98	433K
 Uber XL	1.41M	1.41M	25.72	72K
 Premier Sedan	5.73M	5.73M	25.95	292K
 Auto	11.73M	11.73M	25.99	602K
 eBike/Bike	10.44M	10.44M	26.11	537K



Overall



Vehicle Type



Revenue

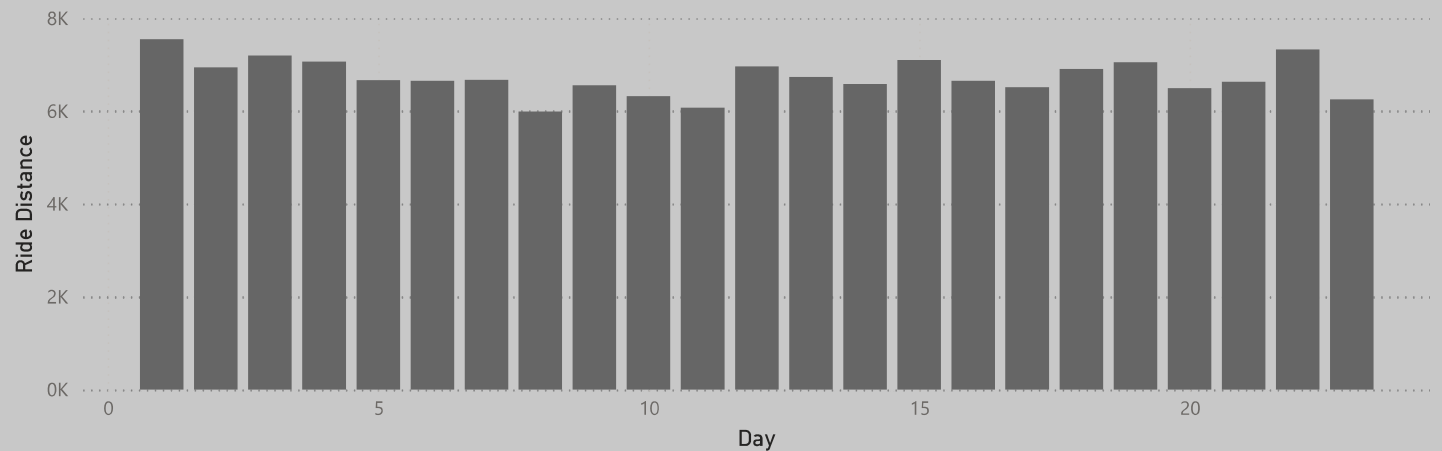


Cancellation

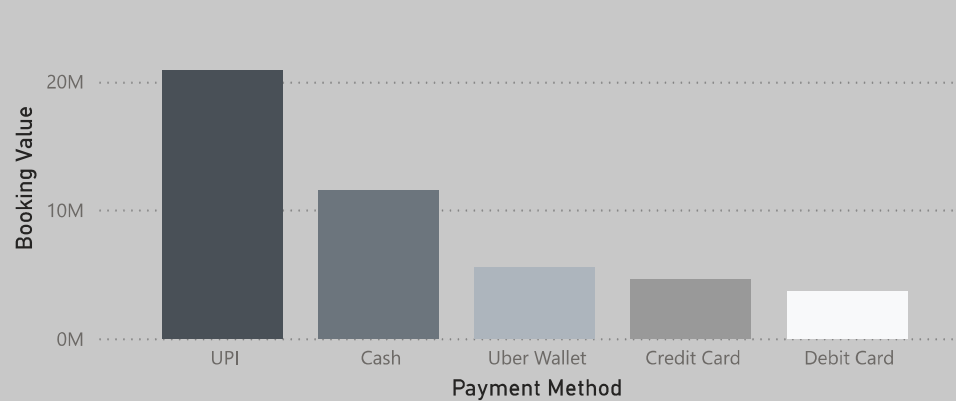


Ratings

Ride Distance Distribution



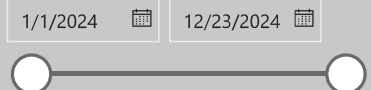
Revenue by Payment Method



Top 5 Customers

Customer ID	Booking Value
"CID2674107"	4987
"CID2706299"	4277
"CID2978596"	4220
"CID4843078"	4228
"CID7828101"	4722
Total	22434

DATE





Overall



Vehicle Type



Revenue

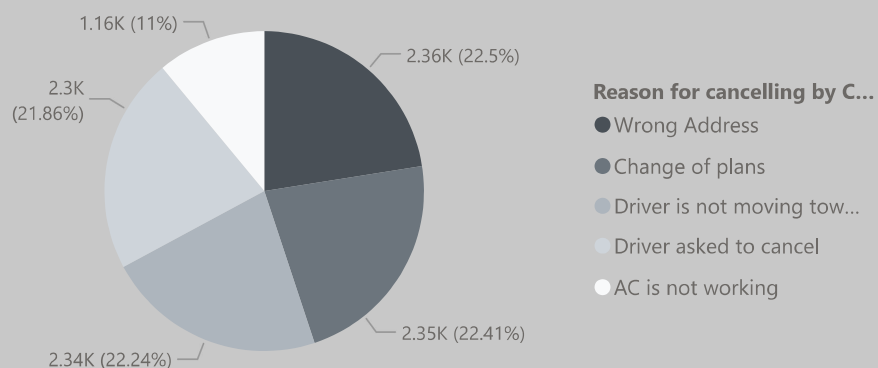


Cancellation

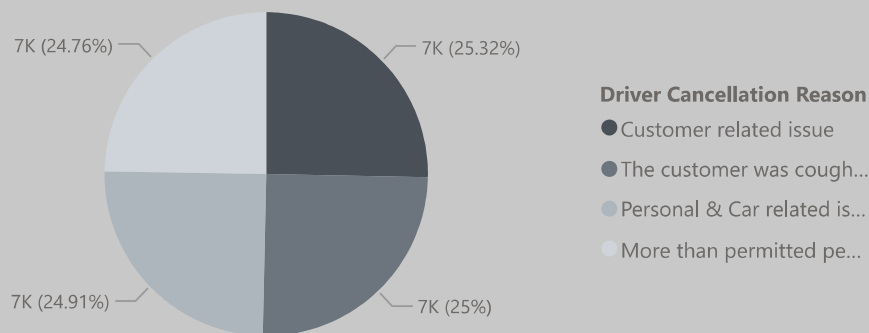


Ratings

Cancelled Rides by Customers



Cancelled Rides by Drivers



DATE

1/1/2024



12/30/2024



Total Bookings

139.91K

Success Bookings

92.55K

Cancelled Bookings

37.43K

Cancellation Rate

25%



Overall



Vehicle Type



Revenue










Cancellation



Ratings

Customer Ratings

 Go Mini	 Go Sedan	 Uber XL	 Premier Sedan	 Auto	 Bike	 eBike
4.40	4.41	4.40	4.40	4.40	4.40	4.40

Driver Ratings

 Go Mini	 Go Sedan	 Uber XL	 Premier Sedan	 Auto	 Bike	 eBike
4.23	4.23	4.24	4.23	4.23	4.23	4.23