

# Supermarket Grocery Sales

City

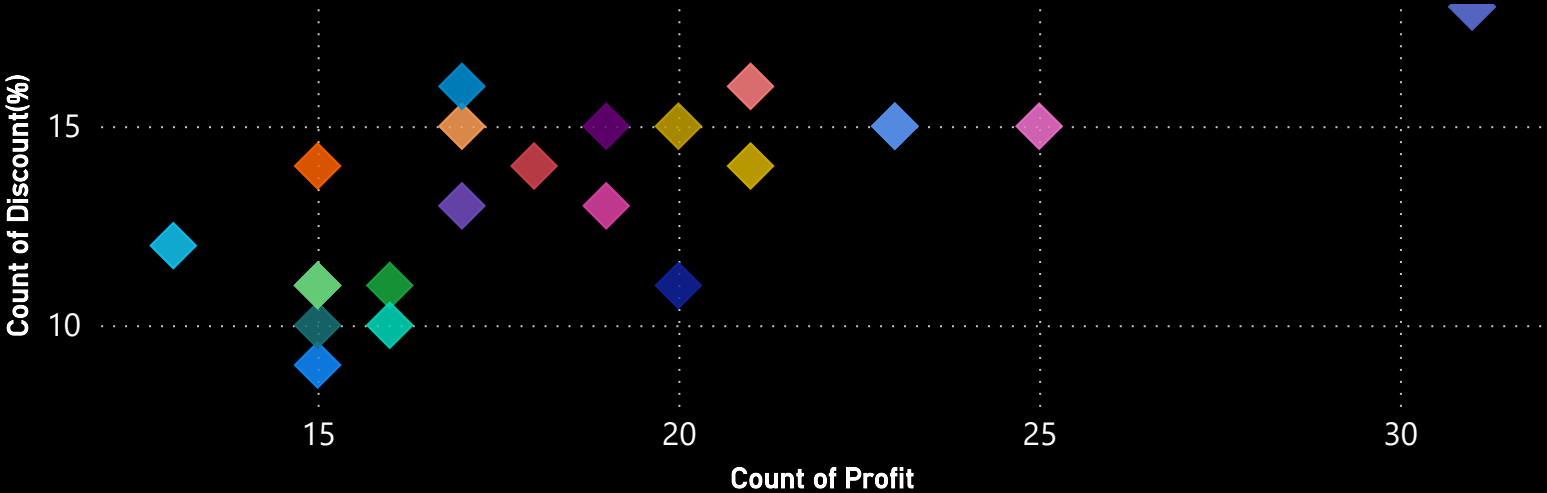
- ☒ Bodi
- ☐ Chennai
- ☐ Coimbatore
- ☐ Cumbum
- ☐ Dharmapuri
- ☐ Dindigul
- ☐ Kanyakumari
- ☐ Karur
- ☐ Krishnagiri
- ☐ Madurai
- ☐ Nagercoil
- ☐ Namakkal
- ☐ Ooty
- ☐ Perambalur
- ☐ Pudukottai
- ☐ Ramanadhapuram
- ☐ Salem
- ☐ Tenkasi
- ☐ Theni
- ☐ Tirunelveli
- ☐ Trichy
- ☐ Vellore
- ☐ Viluppuram

173.6...  
Sum of Profit

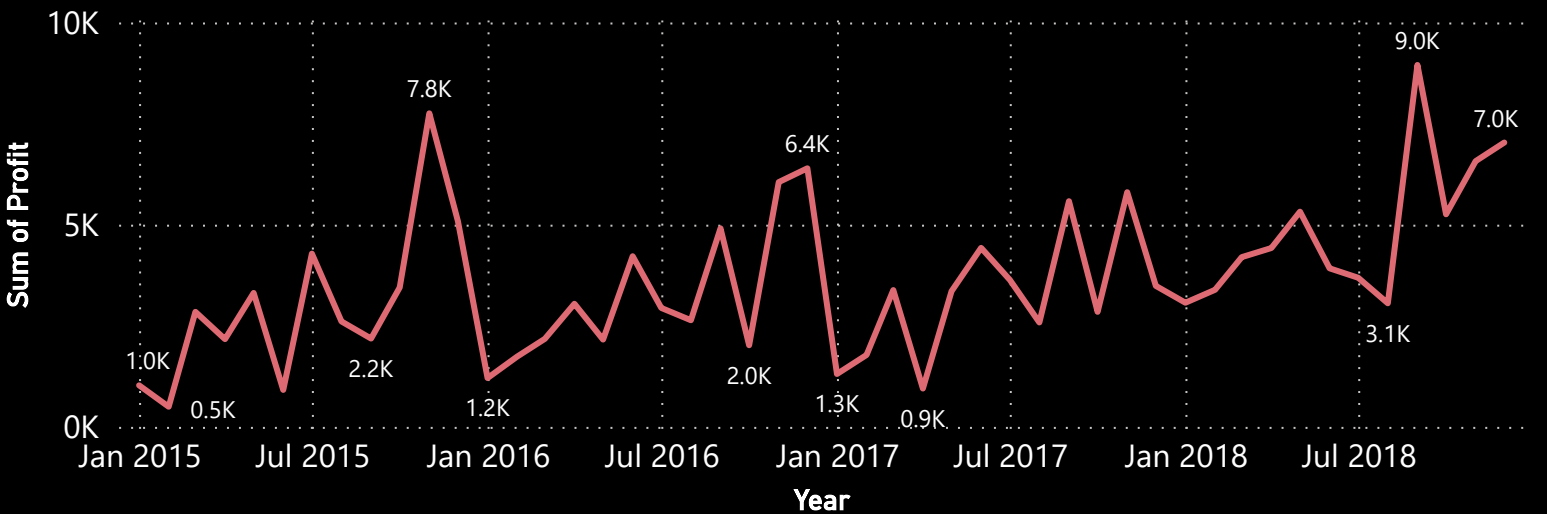
667K  
Sum of Sales

Sub Category	Sum of Sales	Sum of Discount(%)	Sum of Profit
Health Drinks	45948	766.00	10,897.24
Soft Drinks	43225	685.00	11,083.22
Breads & Buns	34837	539.00	9,928.68
Fresh Fruits	32732	517.00	8,753.75
Masalas	39515	500.00	8,588.45
Chicken	29682	458.00	6,560.33
Cookies	29844	450.00	8,858.67
Cakes	29406	446.00	6,449.11
Noodles	32112	433.00	8,951.75
Dals & Pulses	33913	417.00	8,865.47
Organic Fruits	29780	406.00	7,803.43
Biscuits	28298	401.00	6,685.01
Organic Staples	27219	401.00	7,023.19
Total	667177	9,773.00	173,655.13

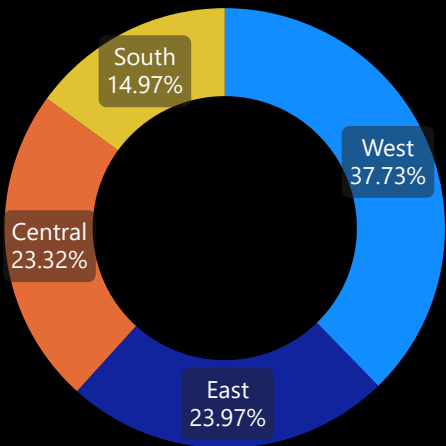
Profit and Discount by Category and Sub Category



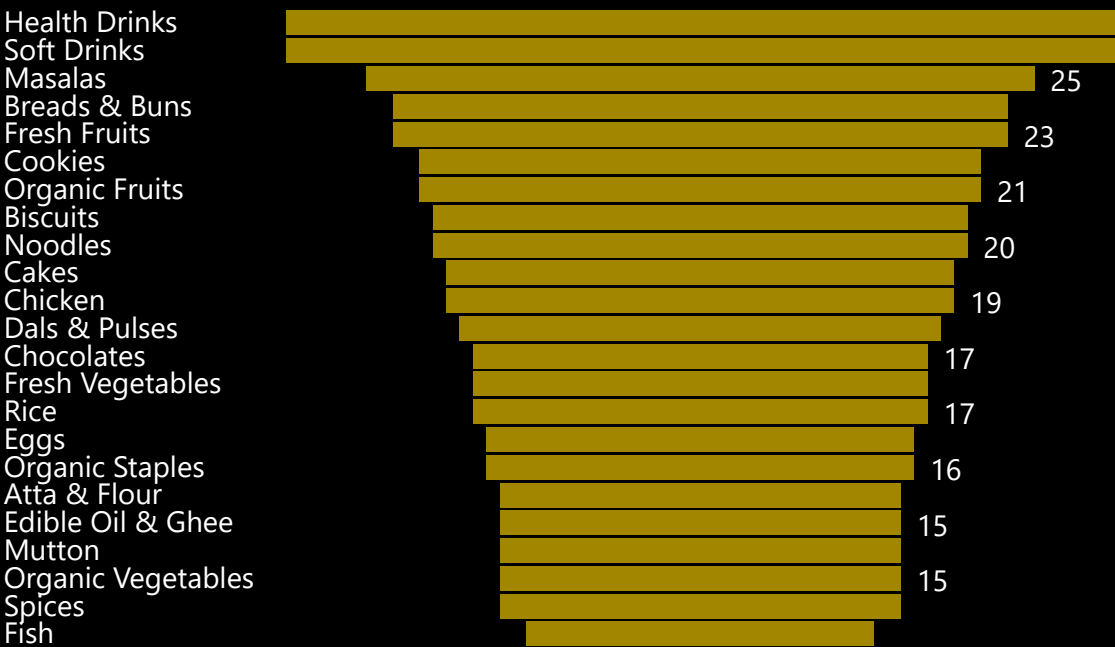
Profit by Order Date



Profit by Region



Sales by Sub Category



Profit by Category

