

# Sales Performance

2.30M

Sum of Sales

286.40K

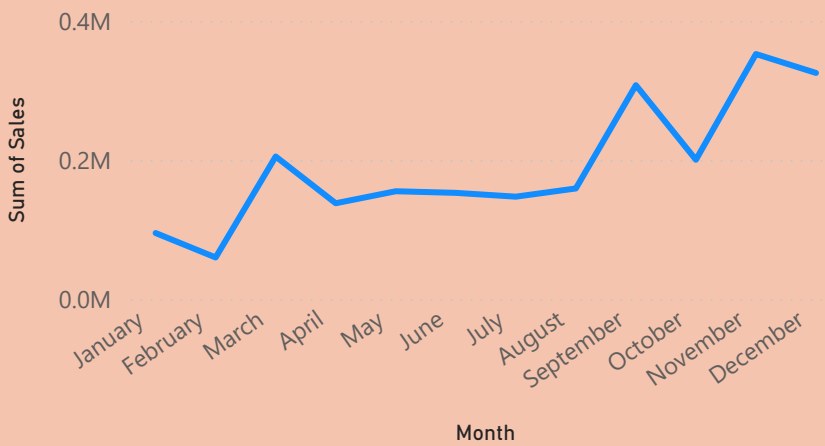
Sum of Profit

5009

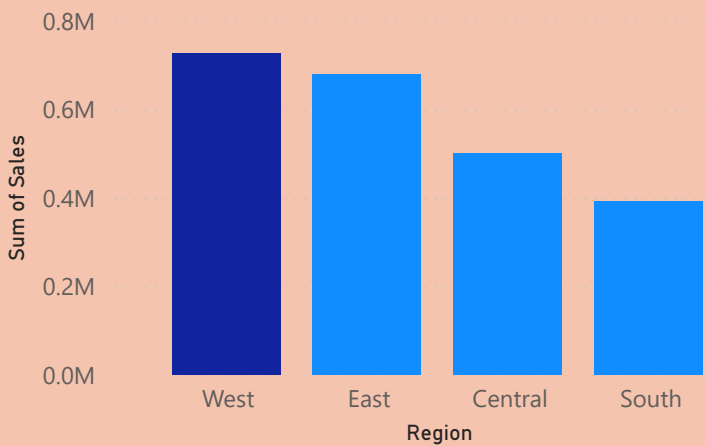
Count of Order ID

Slicer/Filter

Sum of Sales by Month



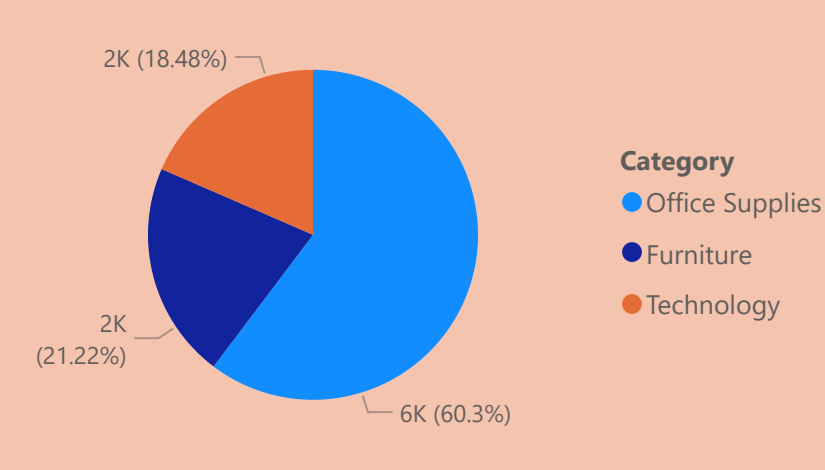
Sum of Sales by Region



Region, Sales

- Central
- East
- South
- West

Total\_orders by Category



State	Sum of Sales	Sum of Profit
Alabama	19,510.64	5,786.83
Arizona	35,282.00	-3,427.92
Arkansas	11,678.13	4,008.69
California	4,57,687.63	76,381.39
Colorado	32,108.12	-6,527.86
Connecticut	13,384.36	3,511.49
Delaware	27,451.07	9,977.37
District of Columbia	2,865.02	1,059.59
Florida	89,473.71	-3,399.30
Georgia	40,005.04	16,350.04
Total	22,97,200.86	2,86,397.02

Total\_orders by Ship Mode

