

Credit Card Transaction report

Silver

Blue

Gold

Platinum

Week_Start_Date

All

Revenue

55.32M

Tran. Amount

45M

Total Interest

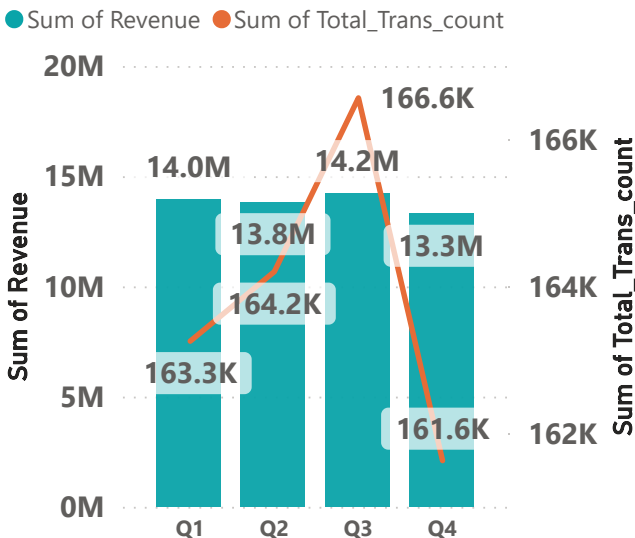
8M

Trns. count

656K

Card_Category	Sum of Revenue	Sum of Total_Trans_Amt	Sum of Interest_Earned
Platinum	11,35,608.05	953314	1,61,629.05
Gold	24,54,072.16	2024078	3,73,784.16
Silver	55,86,332.28	4586746	8,12,081.28
Blue	4,61,39,397.74	36957875	64,95,887.74
Total	5,53,15,410.23	44522013	78,43,382.23

QTR Revenue & Total Trans count



F

M

Med

Low

High

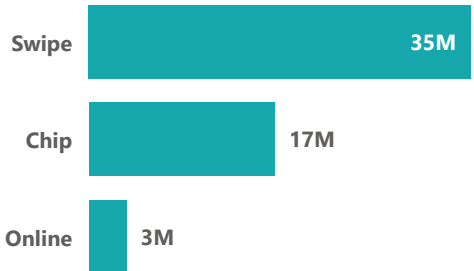
Q4

Q3

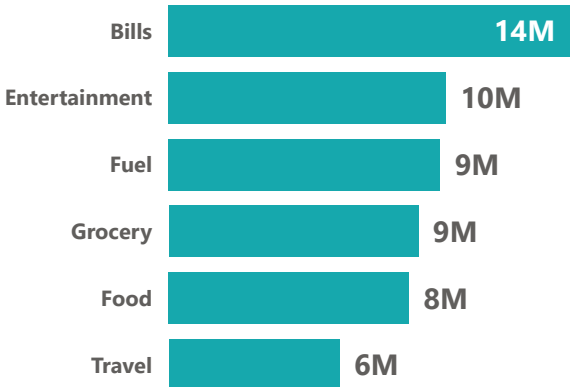
Q2

Q1

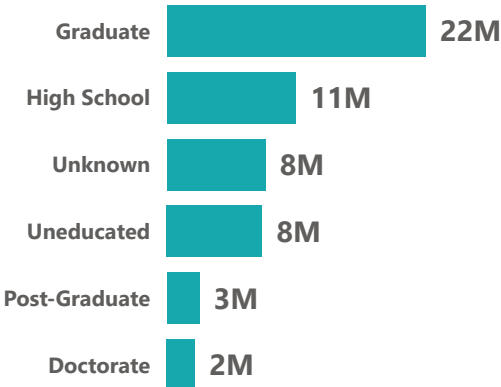
Revenue by Expenditure



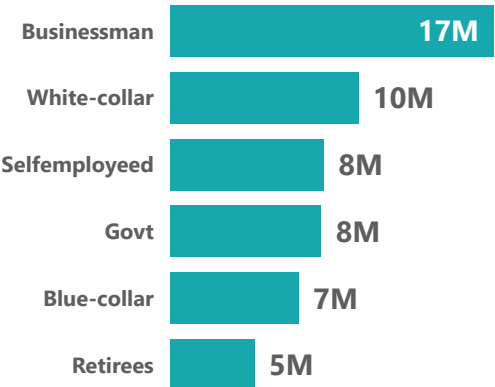
Revenue by Expenditure



Revenue by Expenditure



Revenue by Expenditure



Revenue by card category

