

# Cucumber Report

25 Jun 2024, 15:56:56

Start : Jun 25, 3:55:49.895 pm

End : Jun 25, 3:56:54.532 pm

Duration : 1 m 4.637 s

Features

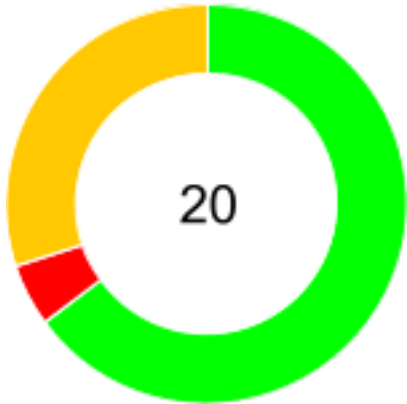
Scenarios

Steps

PASSED - 1  
FAILED - 1  
SKIPPED - 0

PASSED - 1  
FAILED - 1  
SKIPPED - 0

PASSED - 13  
FAILED - 1  
SKIPPED - 6



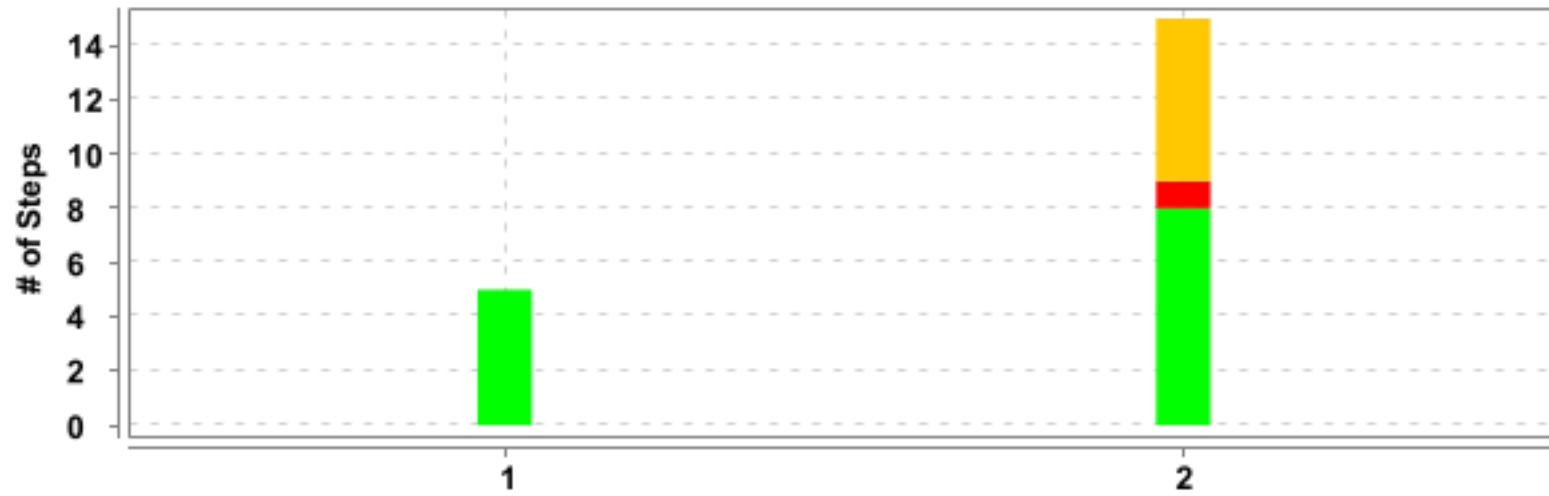
Feature		Scenario				Step			
Name	Duration	T	P	F	S	T	P	F	S
<u>Login Functions</u>	11.196 s	1	1	0	0	5	5	0	0
<u>User Test</u>	53.401 s	1	0	1	0	15	8	1	6

#	Feature Name	Scenario Name
1	<u>User Test</u>	<u>Admin should add user successfully</u>

<b>TAG</b>	<b>Scenario</b>				<b>Feature</b>			
<b>Name</b>	<b>T</b>	<b>P</b>	<b>F</b>	<b>S</b>	<b>T</b>	<b>P</b>	<b>F</b>	<b>S</b>
@smoke	2	1	1	0	2	1	1	0
@regression	2	1	1	0	2	1	1	0
@sanity	2	1	1	0	2	1	1	0





#	Feature Name	T	P	F	S	Duration
1	Login Functions	1	1	0	0	11.196 s
2	User Test	1	0	1	0	53.401 s

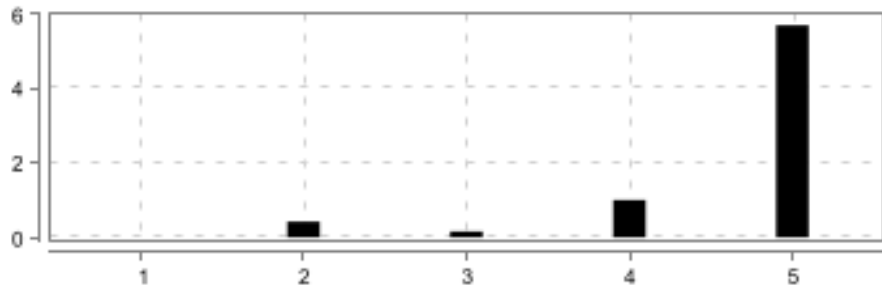



#	Feature Name	Scenario Name	T	P	F	S	Duration
1	Login Functions	User should log in successfully with valid credentials	5	5	0	0	11.191 s
2	User Test	Admin should add user successfully	15	8	1	6	53.401 s

## Login Functions


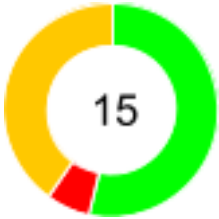
<b>PASSED</b>	DURATION - 11.196 s	Scenarios		Steps	
/ 3:55:49.895 pm // 3:56:01.091 pm /		Total - 1 Pass - 1 Fail - 0 Skip - 0		Total - 5 Pass - 5 Fail - 0 Skip - 0	

### User should log in successfully with valid credentials

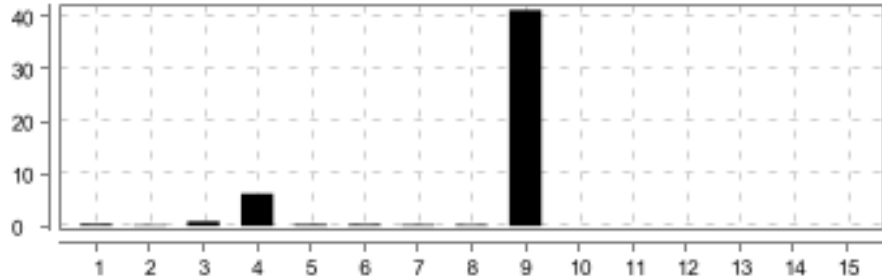
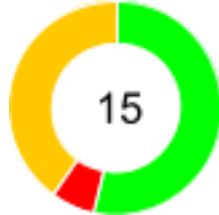
<div>PASSED</div>	<div>DURATION - 11.191 s</div>	<div></div>	<div>Steps</div>	<div></div>
<div>/ 3:55:49.900 pm // 3:56:01.091 pm /</div>			<div>Total - 5</div>	
<div>Login Functions</div>			<div>Pass - 5</div>	
<div>@smoke @regression @sanity</div>			<div>Fail - 0</div>	
			<div>Skip - 0</div>	

#	Step / Hook Details	Status	Duration
1	Given I am on HomePage	PASSED	0.001 s
2	When I enter username "Admin"	PASSED	0.419 s
3	And I enter password "admin123"	PASSED	0.156 s
4	And I click on login button	PASSED	1.005 s
5	Then I should login successfully and verify the text "Dashboard"	PASSED	5.704 s

## User Test

<b>FAILED</b>	DURATION - 53.401 s	Scenarios		Steps	
/ 3:56:01.131 pm // 3:56:54.532 pm /		Total - 1 Pass - 0 Fail - 1 Skip - 0		Total - 15 Pass - 8 Fail - 1 Skip - 6	

### Admin should add user successfully

<div>FAILED</div> <div>DURATION - 53.401 s</div>		<div></div>	<div>Steps</div> <div>Total - 15</div> <div>Pass - 8</div> <div>Fail - 1</div> <div>Skip - 6</div>	<div></div>
/ 3:56:01.131 pm // 3:56:54.532 pm /				
User Test				
@smoke @regression @sanity				

#	Step / Hook Details	Status	Duration
1	When I enter username "Admin"	PASSED	0.402 s
2	And I enter password "admin123"	PASSED	0.166 s
3	And I click on login button	PASSED	0.888 s
4	And I click on Admin tab	PASSED	6.147 s
5	And I should see the System Users text	PASSED	0.296 s
6	And I click on Add button	PASSED	0.349 s
7	And I should see the Add User text	PASSED	0.281 s
8	And I select User Role as Admin	PASSED	0.275 s
9	And I enter Employee Name "Ranga Akunuri"	FAILED	41.217 s
	<p>org.openqa.selenium.NoSuchElementException: no such element: Unable to locate element: {"method":"xpath","selector":"//*[@class='oxd-autocomplete-wrapper']/*[contains(text(),'Ranga Akunuri')]"} (Session info: chrome=126.0.6478.115) For documentation on this error, please visit: <a href="https://www.selenium.dev/documentation/webdriver/troubleshooting/errors/no-such-element-exception">https://www.selenium.dev/documentation/webdriver/troubleshooting/errors/no-such-element-exception</a> Build info: version: '4.21.0', revision: '79ed462ef4' System info: os.name: 'Windows 11', os.arch: 'amd64', os.version: '10.0', java.version: '17.0.8' Driver info: org.openqa.selenium.chrome.ChromeDriver Command: [4d0d0cb2f53c076c93a9d3e41b505574, findElement {value=//*[@class='oxd-autocomplete-wrapper']/*[contains(text(),'Ranga Akunuri')], using=xpath}] Capabilities {acceptInsecureCerts: false, browserName: chrome, browserVersion: 126.0.6478.115, chrome: {chromedriverVersion: 126.0.6478.126 (d36ace6122e..., userDataDir: C:\Users\44787\AppData\Loca...}, fedcm:accounts: true, goog:chromeOptions: {debuggerAddress: localhost:56161}, networkConnectionEnabled: false, pageLoadStrategy: normal, platformName: windows, proxy: Proxy(), se:cdp: ws://localhost:56161/devtoo..., se:cdpVersion: 126.0.6478.115, setWindowRect: true, strictFileInteractability: false, timeouts: {implicit: 0, pageLoad: 300000, script: 30000}, unhandledPromptBehavior: dismiss and notify, webauthn:extension:credBlob: true, webauthn:extension:largeBlob: true, webauthn:extension:minPinLength: true, webauthn:extension:prf: true, webauthn:virtualAuthenticators: true} Session ID: 4d0d0cb2f53c076c93a9d3e41b505574</p> <p>at java.base/jdk.internal.reflect.NativeConstructorAccessorImpl.newInstance0(Native Method)  at java.base/jdk.internal.reflect.NativeConstructorAccessorImpl.newInstance(NativeConstructorAccessorImpl.java:77)  at java.base/jdk.internal.reflect.DelegatingConstructorAccessorImpl.newInstance(DelegatingConstructorAccessorImpl.java:45)  at java.base/java.lang.reflect.Constructor.newInstanceWithCaller(Constructor.java:499)  at java.base/java.lang.reflect.Constructor.newInstance(Constructor.java:480)  at org.openqa.selenium.remote.ErrorCodec.decode(ErrorCodec.java:167)  at org.openqa.selenium.remote.codec.w3c.W3CHttpResponseCodec.decode(W3CHttpResponseCodec.java:138)  at org.openqa.selenium.remote.codec.w3c.W3CHttpResponseCodec.decode(W3CHttpResponseCodec.java:50)</p>		



#	Step / Hook Details	Status	Duration
	<pre> at org.openqa.selenium.remote.HttpCommandExecutor.execute(HttpCommandExecutor.java:190) at org.openqa.selenium.remote.service.DriverCommandExecutor.invokeExecute(DriverCommandExecutor.java:216) at org.openqa.selenium.remote.service.DriverCommandExecutor.execute(DriverCommandExecutor.java:174) at org.openqa.selenium.remote.RemoteWebDriver.execute(RemoteWebDriver.java:518) at org.openqa.selenium.remote.ElementLocation\$ElementFinder\$2.findElement(ElementLocation.java:165) at org.openqa.selenium.remote.ElementLocation.findElement(ElementLocation.java:59) at org.openqa.selenium.remote.RemoteWebDriver.findElement(RemoteWebDriver.java:355) at org.openqa.selenium.remote.RemoteWebDriver.findElement(RemoteWebDriver.java:349) at org.openqa.selenium.support.pagefactory.DefaultElementLocator.findElement(DefaultElementLocator.java:68) at org.openqa.selenium.support.pagefactory.internal.LocatingElementHandler.invoke(LocatingElementHandler.java:38) at jdk.proxy2/jdk.proxy2.\$Proxy29.click(Unknown Source) at com.orangehrmlive.demo.utility.Utility.clickOnElement(Utility.java:48) at com.orangehrmlive.demo.pages.ViewSystemUsersPage.enterEmployeeName(ViewSystemUsersPage.java:135) at com.orangehrmlive.demo.steps.UserSteps.iEnterEmployeeName(UserSteps.java:56) at ?.I enter Employee Name "Ranga Akunuri"(file:///C:/Users/44787/IdeaProjects/orange-hrm-sw6-ankitasangani/src/test/resources/features/ usertest.feature:18) * Not displayable characters are replaced by '?'. </pre>		
10	And I enter User Name "Akunuri"	SKIPPED	0.000 s
11	And I select Status as Disable	SKIPPED	0.000 s
12	And I enter Password "Akunuri56789" in create user	SKIPPED	0.000 s
13	And I enter Confirm Password "Akunuri56789" in create User	SKIPPED	0.000 s
14	And I click on Save button	SKIPPED	0.000 s
15	Then I should see the message "Successfully Saved"	SKIPPED	0.000 s
	AFTER - com.orangehrmlive.demo.steps.Hooks.tearDown(io.cucumber.java.Scenario)	PASSED	0.446 s
	Admin should add user successfully		
	